

ETF information	
Umbrella fund	PowerShares Global Funds
Fund manager	Ireland plc Invesco Global
r unu manager	Asset Management
Investment	Invesco
manager	PowerShares Capital
	Management LLC
Custodian	BNY Mellon Trust Company (Ireland) Limited
Inception date	19-Nov-2007
Ongoing charges <sup>1</sup>	0.75% p.a.
Income treatment	Distributing
Dividend schedule	Quarterly
UCITS compliant	Yes
Domicile	Ireland
UK reporting status	Yes
Investment method	Physical
Replication method	Full replication
Currency hedged	No
Currency hedged Total net assets	EUR 4.24m
NAV per share	EUR 10.59
Number of holdings	39
Historic Viold?	1.22%
Shares in issue	400,001
Financial year end	30 September
Base currency	EUR
EU savings directive	Out of scope
ISIN	IE00B23D9026
WKN	AOM2FF
SEDOL	B248K03
VALOREN	N/A
Registrations for public distribution	UK
Benchmark index	NASDAQ OMX Global Water EUR
	Net Total
	Return Index

# PowerShares Global Water UCITS ETF

## 31 December 2016

This document is directed at Professional Clients in the UK and Professional Clients and Financial Advisers in Austria, France, Germany, Italy and the Netherlands only and is not for consumer use.

### Investment objective

The PowerShares Global Water UCITS ETF aims to provide investors with investment results which, before expenses, correspond to the price and yield performance of the NASDAQ OMX Global Water EUR Net Total Return Index (a modified liquidity weighted index) in Euro terms by holding, as far as practicable, all of the Index's constituents in their respective weighting. The portfolio follows the index's annual rebalance (effective after the close the third Friday in June).

### **Benchmark index description**

The NASDAQ OMX Global Water Index is designed to track the performance of companies creating products that conserve and purify water for homes, businesses, and industries (the issuer of the security must be classified as participating in the Green Economy as determined by SustainableBusiness.com LLC, and the security must be listed on a Index-eligible global stock exchange with a minimum worldwide market capitalization of \$50 million). The Index securities are evaluated annually in June. The Index employs a modified liquidity weighting methodology such that no country can have more than 5 securities nor have a weight of more than 40%.

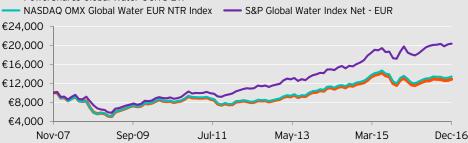
### ETF NAV performance (%)

Cumulative performance

	3 months	1 year	3 years	5 years	Since inception
PowerShares Global Water UCITS ETF	0.41	3.52	22.72	70.93	33.50
NASDAQ OMX Global Water EUR NTR Index	0.44	4.00	25.04	75.06	38.70
S&P Global Water Index Net - EUR	0.21	10.03	43.08	106.16	110.01
Annual performance					
	2016	2015	2014	2013	2012
PowerShares Global Water UCITS ETF	3.52	2.50	15.66	23.67	12.62
NASDAQ OMX Global Water EUR NTR Index	4.00	3.19	16.50	24.16	12.97
Standardised rolling 12 month per	formance				
	31.12.15 31.12.16	31.12.14 31.12.15	31.12.13 31.12.14	31.12.12 31.12.13	31.12.11 31.12.12
PowerShares Global Water UCITS ETF	3.52	2.50	15.66	23.67	12.62

#### Performance of EUR 10,000 since 30 November 2007

PowerShares Global Water UCITS ETF



**Past performance is not a guide to future returns.** Source: Invesco PowerShares, Bloomberg L.P. ETF performance shown is calculated with reference to the Net Asset Value, inclusive of net reinvested income and net of ongoing charges and portfolio transaction costs, in EUR. The figures do not reflect the actual share price, the impact of the bid/offer spread or broker commissions. ETF NAV performance differs from that of the index due to the ongoing charges and portfolio

transaction costs and due to the fact that the ETF does not necessarily always hold all the securities in the index in their respective weighting.

Trading information								
Stock Exchange	Exchange code	Trading currency	Bloomberg ticker	Bloomberg iNAV	Reuters RIC	Trading hours (Local time)	Minimum investment	Settlement
Borsa Italiana	PIO	EUR	PIO IM	FABR Index	PSHW.MI	09:00 - 17:30	1 share	t+2
Deutsche Börse (XETRA)	6PSF	EUR	6PSF GY	FABR Index	PSHW.DE	09:00 - 17:30	1 share	t+2
Euronext Paris	PIO	EUR	PIO FP	FABR Index	PSPIO.PA	09:00 - 17:30	1 share	t+2
London Stock Exchange	PSHO	GBp	PSHO LN	N/A	PSHOG.L	08:00 - 16:30	1 share	t+2

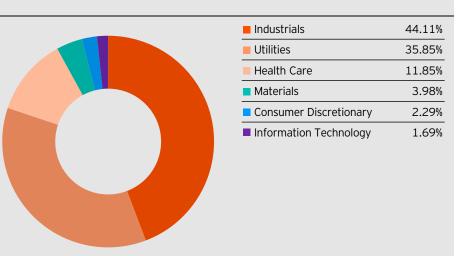
# **power** SHARES



## PowerShares Global Water UCITS ETF 31 December 2016

Top 10 ETF holdings (%)	
Name	Weight
Wolseley	8.04
Danaher	7.89
Geberit	7.88
Veolia Environnement	7.82
Roper	4.55
HD Supply	4.29
United Utilities	4.00
Ecolab	3.98
Waters	3.96
Severn Trent	3.83

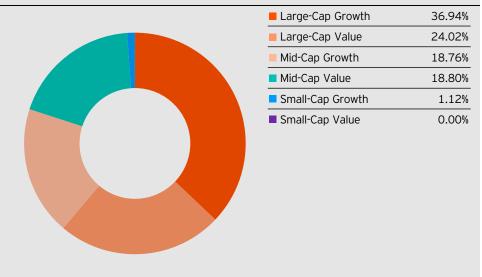
ETF sector allocation



Please see www.invescopowershares.net for ETF holdings information. Holdings are subject to change.

Source: Invesco PowerShares, as at 31 December 2016

### Market cap & style associations



Source: Invesco PowerShares, as at 31 December 2016

Contact us

www.invescopowershares.net www.invescopowershares.co.uk

Capital Markets UK: +44 20 3753 0109 Bloomberg: POWERSHARES <GO>

Telephone calls may be recorded.

### Professional Clients

Austria:	+43 1 316 200
France:	+33 1 56 62 44 09
Germany:	+49 89 20 606 161
Italy:	+39 02 88 0741
The Netherlands:	+31 20 561 6262
UK:	+44 20 3753 0897

. . . . . . . .



### **Risk warnings**

The value of investments and any income will fluctuate (this may partly be the result of exchange rate fluctuations) and investors may not get back the full amount invested.

As this is a concentrated single sector ETF investors should be prepared to accept a substantially higher degree of risk than for a ETF with a broader investment mandate.

### Important information

This document is directed at Professional Clients in the UK and Professional Clients and Financial Advisers in Austria, France, Germany, Italy, the Netherlands, and Qualified Investors in Switzerland only and is not for consumer use. This marketing document is not subject to regulatory requirements that ensure impartiality of investment recommendations and investment strategy recommendations. Therefore, the prohibition of trading before the release of investment recommendations and investment strategy recommendations does not apply.

<sup>1</sup> The ongoing charges figure is based on annualised expenses. It excludes portfolio transaction costs.

<sup>2</sup> The Historic Yield reflects the distributions declared over the past twelve months as a percentage of the NAV at the beginning of the next period. Investors may be subject to tax on their distributions.

The performance shown does not take account of the commissions and costs incurred on the issue and redemption of units.

Where Invesco Powershares has expressed views and opinions, these may change. The distribution and the offering of the ETF in certain jurisdictions may be restricted by law. Persons into whose possession this document may come are required to inform themselves about and to comply with any relevant restrictions. This does not constitute an offer or solicitation by anyone in any jurisdiction in which such an offer is not authorised or to any person to who it is unlawful to make such an offer or solicitation. Persons interested in acquiring the ETF should inform themselves as to (i) the legal requirements in the countries of their nationality, residence, ordinary residence or domicile: (ii) any foreign exchange controls: and (iii) tax consequences which might be relevant.

#### **Restricted Investors**

The ETF's shares are neither registered for public distribution, nor listed on any exchange, in jurisdictions in Continental Europe other than in Austria, France, Germany, Italy and the Netherlands. As a consequence, this ETF's shares may not be offered or distributed by way of public advertisement or public offer in other jurisdictions in Continental Europe. The ETF's shares may only be offered and the Key Investor Information Document, Prospectus and marketing materials on the ETF may only be distributed in other jurisdictions in Continental Europe, without public solicitation and in compliance with the private placement rules or equivalent exemption set forth in the laws, rules and regulations of the jurisdictions concerned. Any resale of the ETF in these countries may only be made in accordance with the relevant applicable laws governing the sale and offering of financial products.

Where securities are mentioned in this document they do not necessarily represent a specific portfolio holding and do not constitute a recommendation to purchase, hold or sell.

Any investment in an ETF should be made on the basis of the relevant Prospectus and Key Investor Information Documents, including consideration of the investment objective, risks, charges and expenses. Further information on the ETF, including the Prospectus, Key Investor Information Documents and Supplements available at www.invescopowershares.net. This document is intended for information purposes in regard to the existence and potential benefits of investing in an ETF. However, it is not intended to provide specific investment advice including, without limitation, investment, financial, legal, accounting or tax advice, or to make any recommendations about the suitability of an ETF for the circumstances of any particular investor. You should take appropriate advice as to any securities, taxation or other legislation affecting you prior to investment.

NASDAQ<sup>®</sup>, OMX<sup>™</sup>, and NASDAQ OMX Global Water Net Total Return IndexSM are trade/service marks of The NASDAQ OMX Group, Inc. (which with its affiliates is referred to as the "Corporations") and are licensed for use by PowerShares. The Product(s) have not been passed on by the Corporations as to their legality or suitability. The Product(s) are not issued, endorsed, sold, or promoted by the Corporations. THE CORPORATIONS MAKE NO WARRANTIES AND BEAR NO LIABILITY WITH RESPECT TO THE PRODUCT(S).

This document is issued **in Austria** by Invesco Asset Management Österreich - Zweigniederlassung der Invesco Asset Management Deutschland GmbH, Rotenturmstrasse 16-18, 1010 Wien, **in France** by Invesco Asset Management S.A., 18, rue de Londres, 75009 Paris, authorised and regulated by the Autorité des marchés financiers in France, **in Germany** by Invesco Asset Management Deutschland GmbH, An der Welle 5, 60322-Frankfurt/M., **in Italy** by Invesco Asset Management SA Sede Secondaria, Via Bocchetto 6, 20123 Milan, **in the Netherlands** by Invesco Asset Management S.A. Dutch Branch, UN Studio Building, Parnassusweg 819, 1082 LZ, Amsterdam, Netherlands. Issued and distributed **in the UK**, on behalf of Invesco PowerShares, by Invesco Asset Management Limited, Perpetual Park, Perpetual Park Drive, Henley-on-Thames, Oxfordshire RG9 1HH, UK. Authorised and regulated by the Financial Conduct Authority.