

## Summary of fund objective

The Fund aims to achieve long term capital growth through a concentrated portfolio by investing at least 70% of the Funds assets in equity and equity related securities of companies listed on European exchanges. Up to 30% of the Fund's assets may be invested in cash and cash equivalents, money market instruments, equity and equity related securities issued by companies or other entities not meeting the above requirements or debt securities (including convertible debt) of issuers worldwide. For the full objectives and investment policy please consult the current prospectus.

## **Key facts**







John Surplice Henley -on- Thames Managed fund since July 2011





 $\star\star\star$ 



Oliver Collin Henley -on- Thames Managed fund since April 2016

Managed fund since July 2011	Managed fund since April 2016
Share class launch 15 December 2011	
<b>Original fund launch</b> 07 July 2011	
<b>Legal status</b> Luxembourg SICAV w	vith UCITS status
Share class currency EUR	1
<b>Share class type</b> Accumulation	
<b>Fund size</b> EUR 118.69 mn	
Reference index MSCI Europe-ND	
Bloomberg code INVPEFE LX	
ISIN code LU0717747835	
Settlement date Trade Date + 3 Days	
Morningstar Rating <sup>™</sup>	М

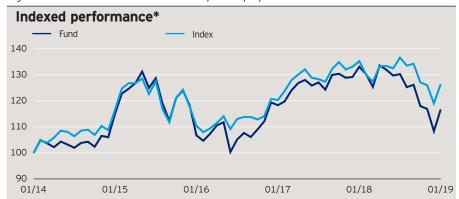
## **Invesco Pan European Focus Equity Fund** E-Acc Shares

31 January 2019

This marketing document is exclusively for use by Qualified Investors in Switzerland and Professional Clients in Continental European countries as defined in the important information section. This document is not for consumer use, please do not redistribute.

#### Quarterly fund commentary

The last three months have been difficult for the Pan European equity markets as investor sentiment continues to worsen. Trade tensions, lower than expected economic data, falling oil prices, widening credit spreads, and an array of unfinished political business have contributed to a rising sense of fear in the financial markets and increasingly volatile trading sessions. Within the fund, Information Technology was a standout performer followed by Communication Services. While Materials and Financials were the largest detractors. It is easy to be influenced by all the gloomy headlines. What matters to us is to assess if the outlook is as negative as what is being priced in. When markets are as polarised as they currently are, we must build portfolios which express a firm view based on fundamental analysis. Our approach has long been based on valuation: we look for mispriced stocks in all sectors of the equity market and we find that the disparities between stocks, sector and styles are particularly wide at present. The fund has a focused portfolio of stocks, of what we view as high conviction ideas across the Pan European equity universe.



The performance period shown here starts on the last day of the first indicated month and ends on the last day of the last indicated month.

Cumulative per	rformance*				
in %	YTD	1 month	1 year	3 years	5 years
Fund	7.70	7.70	-12.33	9.35	16.69
Index	6.19	6.19	-6.53	14.52	26.40
Calendar year	performance*				
in %	2014	2015	2016	2017	2018
Fund	5.73	11.48	1.00	8.17	-16.11
Index	6.84	8.22	2.58	10.24	-10.57
Standardised rolling 12 month performance*					
	31.01.14	31.01.15	31.01.16	31.01.17	31.01.18
in %	31.01.15	31.01.16	31.01.17	31.01.18	31.01.19
Fund	15.05	-7.25	10.88	12.48	-12.33
Index	16.62	-5.35	8.98	12.43	-6.53

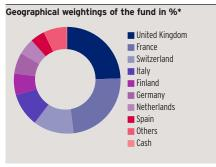
Past performance is not a guide to future returns. The performance shown does not take account of the commissions and costs incurred on the issue and redemption of units.

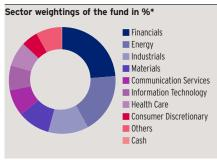
<sup>\*</sup>Source: © 2019 Morningstar. Indexed performance: Performance of an investment of 100 in share class currency. Gross income re-invested to 31 January 2019 unless otherwise stated. The figures do not reflect the entry charge payable by individual investors. All performance data on this factsheet is in the currency of the share class. Reference Index Source: Factset.

# **Invesco Pan European Focus Equity Fund** E-Acc Shares

31 January 2019

Holdings and active weights* (total holdings: 39)					
Top 10 holdings	%	Top 10 overweight	+	Top 10 underweight	-
Roche	4.2	Royal Dutch Shell 'A' (EUR)	3.6	Nestle	3.2
Royal Dutch Shell 'A' (EUR)	3.6	UPM	3.2	Novartis	2.3
Glencore	3.5	Glencore	3.0	HSBC	2.0
UPM	3.4	Michelin	3.0	Royal Dutch Shell 'A'	1.7
Total	3.3	Deutsche Post	2.8	Unilever	1.7
BP	3.3	Future	2.8	Royal Dutch Shell 'B'	1.4
Bayer	3.2	Nokia	2.7	SAP	1.2
Michelin	3.2	Intesa Sanpaolo	2.6	Sanofi	1.2
Deutsche Post	3.2	Orange	2.6	GlaxoSmithKline	1.2
Nokia	3.1	Eni	2.6	Diageo	1.1





NAV and fees
Current NAV EUR 20.70
<b>12 month price high</b> EUR 24.28 (17/05/2018)
<b>12 month price low</b> EUR 18.84 (27/12/2018)
Minimum investment <sup>1</sup> EUR 500
Entry charge Up to 3.00%
Annual management fee 2.0%
Ongoing charges <sup>2</sup> 2.40%

Geographical weightings*		Sector weightings*			
in %	Fund	Index	in %	Fund	Index
United Kingdom	24.4	25.9	Financials	23.7	18.8
France	23.7	17.2	Energy	18.3	8.3
Switzerland	12.3	14.6	Industrials	12.2	13.0
Italy	10.1	3.2	Materials	9.7	7.6
Finland	6.5	2.0	Communication Services	8.1	5.0
Germany	6.4	14.1	Information Technology	7.6	5.3
Netherlands	5.0	4.4	Health Care	7.4	12.8
Spain	4.3	4.9	Consumer Discretionary	5.0	9.4
Others	7.0	13.7	Others	7.7	19.9
Cash	0.3	0.0	Cash	0.3	0.0

Financial	charac	teristics*
-----------	--------	------------

Average weighted market capitalisation	EUR 46.64 bn
Median market capitalisation	EUR 18.86 bn

### 3 year characteristics\*\*

Alpha	-2.16
Beta	1.20
Correlation	0.90
Information ratio	-0.25
Sharpe ratio	0.25
Tracking error in %	6.03
Volatility in %	13.20

For detailed information about the 3 year characteristics please see http://assets.invescohub.com/invesco-eu/glossary.pdf.

## Invesco Pan European Focus Equity Fund

## E-Acc Shares

31 January 2019

#### **Risk Warnings**

The value of investments and any income will fluctuate (this may partly be the result of exchange rate fluctuations) and investors may not get back the full amount invested. The fund invests in a limited number of holdings and is less diversified. This may result in large fluctuations in the value of the fund.

### **Important Information**

<sup>1</sup>The minimum investment amounts are: EUR 500 / USD 650 / GBP 400 / CHF 650 / SEK 4,500. Please contact us or refer to the most up to date Prospectus for details of minimum investment amounts in other currencies.

<sup>2</sup>The ongoing charges figure is based on annualised expenses for the period ending August 2017. This figure may vary from year to year. It excludes portfolio transaction costs except in the case of an entry or exit charge paid by the Fund when buying or selling shares/units in another fund.

This marketing document is exclusively for use by Professional Clients and Financial Advisers in Continental Europe and Qualified Investors in Switzerland. This document is not for consumer use, please do not redistribute. For the purpose of the distribution of this document Continental Europe is defined as Switzerland, Spain, France, Italy, Luxembourg, Malta, Netherlands, Portugal. Data as at 31 January 2019, unless otherwise stated. This document is marketing material and is not intended as a recommendation to invest in any particular asset class, security or strategy. Regulatory requirements that require impartiality of investment/investment strategy recommendations are therefore not applicable nor are any prohibitions to trade before publication. The information provided is for illustrative purposes only, it should not be relied upon as recommendations to buy or sell securities. By accepting this document, you consent to communicate with us in English, unless you inform us otherwise.

Past performance is not a guide to future returns. Where individuals or the business have expressed opinions, they are based on current market conditions, they may differ from those of other investment professionals and are subject to change without notice and are not to be construed as investment advice. This marketing document is not an invitation to subscribe for shares in the fund and is by way of information only, it should not be considered financial advice. This does not constitute an offer or solicitation by anyone in any jurisdiction in which such an offer is not authorised or to any person to whom it is unlawful to make such an offer or solicitation. Persons interested in acquiring the fund should inform themselves as to (i) the legal requirements in the countries of their nationality, residence, ordinary residence or domicile; (ii) any foreign exchange controls and (iii) any relevant tax consequences. As with all investments, there are associated risks. This document is by way of information only. Asset management services are provided by Invesco in accordance with appropriate local legislation and regulations. The fund is available only in jurisdictions where its promotion and sale is permitted. Not all share classes of this fund may be available for public sale in all jurisdictions and not all share classes are the same nor do they necessarily suit every investor. Fee structure and minimum investment levels may vary dependent on share class chosen. Please check the most recent version of the fund prospectus in relation to the criteria for the individual share classes and contact your local Invesco office for full details of the fund registration status in your jurisdiction. Forecasts are not reliable indicators of future performance. For more information on our funds, please refer to the most up to date relevant fund and share class-specific Key Investor Information Documents, the latest Annual or Interim Reports and the latest Prospectus, and constituent documents. This information is available using the contact details of the issuer and is without charge. Further information on our products is available using the contact details shown. Subscriptions of shares are only accepted on the basis of the most up to date legal offering documents. The legal offering documents (fund & share class specific Key Investor Information Document, prospectus, annual and semi-annual reports, articles and trustee deed) are available free of charge with your local Invesco representative or on our website www.invescoeurope.com.

© 2019 Morningstar. All rights reserved. The information contained herein: (1) is proprietary to Morningstar and/or its content providers; (2) may not be copied or distributed; and (3) is not warranted to be accurate, complete or timely. Neither Morningstar nor its content providers are responsible for any damages or losses arising from any use of this information.

## Invesco Pan European Focus Equity Fund

## E-Acc Shares

31 January 2019

## **Important Information**

Additional information for France: Issued in France by Invesco Asset Management S.A., 16-18 rue de Londres, 75009 Paris, France.

Additional information for Italy: Issued in Italy by Invesco Asset Management S.A, Sede Secondaria, Via Bocchetto 6, 20123 Milan, Italy.

Additional information for Luxembourg: Issued in Luxembourg by Invesco Asset Management SA, 16-18 rue de Londres, 75009 Paris, France

**Additional information for Malta:** Issued in Malta by Invesco Asset Management S.A. 18, rue de Londres, 75009 Paris. Authorised and regulated by the Autorité des marchés financiers in France. Investments should be based on the full details of the Prospectuses. The Prospectuses, the fund and share class-specific Key Investor Information Documents and further information are available from Invesco Asset Management S.A.

Additional information for Netherlands: Issued in Netherlands by Invesco Asset Management S.A. Dutch Branch, Vinoly Building, Claude Debussylaan 26, 1082 MD Amsterdam, The Netherlands, www.invesco.nl.

Additional information for Portugal: Issued in Portugal by Invesco Asset Management S.A., 16-18 rue de Londres, 75009 Paris, France.

Additional information for Spain: Issued in Spain by Invesco Asset Management S.A., Sucursal en España, C/ Goya 6 - 3°, 28001 Madrid, Spain.

**Additional information for Switzerland:** Issued in Switzerland by Invesco Asset Management (Schweiz) AG, Talacker 34, CH-8001 Zurich, who acts as representative for the funds distributed in Switzerland. Paying agent for the funds distributed in Switzerland: BNP PARIBAS SECURITIES SERVICES, Paris, succursale de Zurich, Selnaustrasse 16, CH-8002 Zurich. The legal offering documents are available free of charge at our website and local language from the issuer of this document. The fund is domiciled in Luxembourg.