

Summary of fund objective

The Funds investment objective is longterm growth of capital. In seeking to meet its objective, the Fund invests primarily in the equity and equity related securities of companies engaged predominantly in exploring for, mining, processing, or dealing and investing in gold and other precious metals such as silver, platinum and palladium, as well as diamonds, worldwide. For the full objectives and investment policy please consult the current prospectus.

Key facts



Norman MacDonald Toronto Managed fund since July 2014

Share class launch 21 June 2010 Original fund launch

Original fund launch 21 June 2010

Legal statusLuxembourg SICAV with UCITS status

Share class currency USD

Share class type Accumulation

Fund size USD 63.91 mn

Reference index Philadelphia Gold & Silver PR

Bloomberg code IVGPMCA LX

ISIN code LU0505655646

Settlement date Trade Date + 3 Days

Morningstar Rating™ ★★★

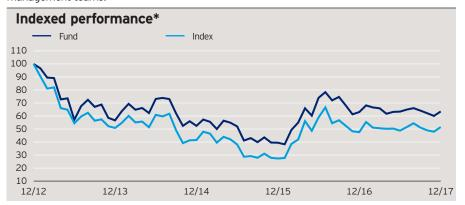
Invesco Gold & Precious Metals Fund C-Acc Shares

31 December 2017

This marketing document is exclusively for use by Qualified Investors in Switzerland and Professional Clients in Continental European countries as defined in the important information section. This document is not for consumer use, please do not redistribute. This document may also be used by financial intermediaries in the United States as defined in the important information section.

Quarterly fund commentary

Global equity markets delivered positive returns in the fourth quarter, supported by firmer global economic growth and stronger corporate fundamentals. Sectors that lead the market included Information Technology, Materials and Consumer Discretionary. Gold spot prices averaged lower during the quarter, and the fund underperformed the benchmark. Security selection and an underweight exposure in copper mining equities was a key detractor. Outof-index exposure to the construction & engineering industry and gold bullion also detracted from relative returns. The fund's relative contributors included security selection and underweight exposure in silver mining equities, as well as of out-of-index exposure to diversified metals & mining equities. Security selection and underweight in gold mining equities also helped. Uncertainty about the interest rate cycle, inflation outlook and geopolitical risks may cause further volatility in gold and precious metals prices. We have maintained our discipline of selling stocks when they hit our target price and recycling cash proceeds to find new investments, but this has become more difficult given valuations. However, we continue to focus on what we believe to be top tier companies with good management teams.



The performance period shown here starts on the last day of the first indicated month and ends on the last day of the last indicated month.

Cumulative per	formance*				
in %	YTD	1 month	1 year	3 years	5 years
Fund	0.70	5.71	0.70	21.10	-36.50
Index	8.13	7.38	8.13	23.98	-48.51
Calendar year	performance*				
in %	2013	2014	2015	2016	2017
Fund	-43.36	-7.42	-24.68	59.66	0.70
Index	-49.19	-18.26	-34.14	74.10	8.13
Standardised re	olling 12 month	performar	nce**		
	31.12.12	31.12.13	31.12.14	31.12.15	31.12.16
in %	31.12.13	31.12.14	31.12.15	31.12.16	31.12.17
Fund	-43.36	-7.42	-24.68	59.66	0.70
The standardised past	performance information	is updated on	a quarterly bas	is. Should you r	equire up-

The standardised past performance information is updated on a quarterly basis. Should you require upto-date past performance information this is available on our website www.invescoeurope.com or by contacting us.

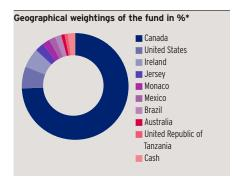
Past performance is not a guide to future returns. The performance shown does not take account of the commissions and costs incurred on the issue and redemption of units.

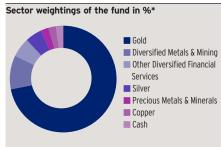
Invesco Gold & Precious Metals Fund

C-Acc Shares

31 December 2017

Top 10 holdings*	(total holdings: 40)
Holding	%
Turquoise Hill Resources	6.6
Kinross Gold	6.1
Source Physical Gold P-ETC	5.9
Newmont Mining	4.9
Agnico-Eagle Mines	4.4
Franco-Nevada	4.3
Continental Gold	3.9
Wheaton Precious Metals	3.7
Goldcorp	3.7
Pretium Resources	3.5





NAV and fees	
Current NAV USD 5.74	
12 month price high USD 6.76 (09/02/2017)	
12 month price low USD 5.21 (08/12/2017)	
Minimum investment ¹ USD 1,000,000	
Entry charge Up to 5.00%	
Annual management fee 1.0%	
Ongoing charges 1.38% (31/08/2016)	

Geographical weightings*		
	in %	
Canada	74.4	
United States	6.6	
Ireland	5.9	
Jersey	2.7	
Monaco	2.3	
Mexico	2.0	
Brazil	1.9	
Australia	1.0	
United Republic of Tanzania	1.0	
Cash	2.2	

Median market capitalisation

Average weighted market capitalisation			USD 5.67 bn	
Financial characteristics*				
Cash	2.2			
United Republic of Tanzania	1.0			
Australia	1.0	Cash	2.2	
Brazil	1.9	Copper	2.2	
Mexico	2.0	Precious Metals & Minerals	2.5	
Moriaco	۷.5			

Sector weightings*

Diversified Metals & Mining

Other Diversified Financial

Gold

Services

Silver

3 year characteristics**		
Alpha	-0.02	
Beta	0.72	
Correlation	0.95	
Information ratio	-0.05	
Sharpe ratio	0.18	
Tracking error in %	16.81	
Volatility in %	34.56	
For detailed information about the 2 year characteristics of	0350 500	

For detailed information about the 3 year characteristics please see $\,$ http://www.invescoeurope.com/CE/Glossary.pdf.

in %

71.9

10.3

5.9

5.0

USD 1.39 bn

Invesco Gold & Precious Metals Fund

C-Acc Shares

31 December 2017

Risk Warnings

The value of investments and any income will fluctuate (this may partly be the result of exchange rate fluctuations) and investors may not get back the full amount invested. As this fund is invested in a particular sector, you should be prepared to accept greater fluctuations of the value of the fund than for a fund with a broader investment mandate. Investment in instruments providing exposure to commodities is generally considered to be high risk which may result in large fluctuations in the value of the fund.

Important Information

¹The minimum investment amounts are: USD 1,000,000 / EUR 800,000 / GBP 600,000 / CHF 1,000,000 / SEK 7,000,000. Please contact us or refer to the most up to date Prospectus for details of minimum investment amounts in other currencies.

This marketing document is exclusively for use by Professional Clients and Financial Advisers in Continental Europe and Qualified Investors in Switzerland. This document is not for consumer use, please do not redistribute. For the purpose of the distribution of this document Continental Europe is defined as Austria, Switzerland, Germany, Spain, Finland, France, Italy, Luxembourg, Netherlands, Norway, Sweden. Data as at 31 December 2017, unless otherwise stated. This document is marketing material and is not intended as a recommendation to invest in any particular asset class, security or strategy. Regulatory requirements that require impartiality of investment/investment strategy recommendations are therefore not applicable nor are any prohibitions to trade before publication. The information provided is for illustrative purposes only, it should not be relied upon as recommendations to buy or sell securities. By accepting this document, you consent to communicate with us in English, unless you inform us otherwise.

Past performance is not a guide to future returns. Where individuals or the business have expressed opinions, they are based on current market conditions, they may differ from those of other investment professionals and are subject to change without notice and are not to be construed as investment advice. This marketing document is not an invitation to subscribe for shares in the fund and is by way of information only, it should not be considered financial advice. This does not constitute an offer or solicitation by anyone in any jurisdiction in which such an offer is not authorised or to any person to whom it is unlawful to make such an offer or solicitation. Persons interested in acquiring the fund should inform themselves as to (i) the legal requirements in the countries of their nationality, residence, ordinary residence or domicile; (ii) any foreign exchange controls and (iii) any relevant tax consequences. As with all investments, there are associated risks. This document is by way of information only. Asset management services are provided by Invesco in accordance with appropriate local legislation and regulations. The fund is available only in jurisdictions where its promotion and sale is permitted. Not all share classes of this fund may be available for public sale in all jurisdictions and not all share classes are the same nor do they necessarily suit every investor. Fee structure and minimum investment levels may vary dependent on share class chosen. Please check the most recent version of the fund prospectus in relation to the criteria for the individual share classes and contact your local Invesco office for full details of the fund registration status in your jurisdiction. Forecasts are not reliable indicators of future performance. The ongoing charges figure is based on annualised expenses for the period ending 31/08/2016. This figure may vary from year to year. It excludes portfolio transaction costs except in the case of an entry or exit charge paid by the Fund when buying or selling shares units in another fund. For more information on our funds, please refer to the most up to date relevant fund and share class-specific Key Investor Information Documents, the latest Annual or Interim Reports and the latest Prospectus, and constituent documents. This information is available using the contact details of the issuer and is without charge. Further information on our products is available using the contact details shown. Subscriptions of shares are only accepted on the basis of the most up to date legal offering documents. The legal offering documents (fund & share class specific Key Investor Information Document, prospectus, annual and semi-annual reports, articles and trustee deed) are available free of charge with your local Invesco representative or on our website www.invescoeurope.com.

© 2017 Morningstar. All rights reserved. The information contained herein: (1) is proprietary to Morningstar and/or its content providers; (2) may not be copied or distributed; and (3) is not warranted to be accurate, complete or timely. Neither Morningstar nor its content providers are responsible for any damages or losses arising from any use of this information.

Additional information for Financial Intermediaries in the United States: This document is intended for distribution to US financial intermediaries for informational purposes and in relation to their activities with offshore clients only. The Funds are not registered under any US securities law, and may not be offered or sold directly or indirectly in the US, its territories or possessions, nor to any US persons, citizens or residents. The Fund must not be marketed on US soil. This does not constitute a recommendation of any investment strategy or product for a particular investor. Investors should consult a financial professional before making any investment decisions. Issued in the US by Invesco Distributors, Inc., 11 Greenway Plaza, Suite 1000, Houston, Texas 77046, USA. Invesco Distributors, Inc. is the appointed US sub-distributor of the Invesco Funds, SICAV or Invesco Fund Series 1-6. All entities are indirect, wholly owned subsidiaries of Invesco

Invesco Gold & Precious Metals Fund

C-Acc Shares

31 December 2017

Important Information

Additional information for Austria: Issued in Austria by Invesco Asset Management Österreich - Zweigniederlassung der Invesco Asset Management Deutschland GmbH. The legal offering documents are available free of charge from the issuer of this document: Invesco Asset Management Österreich - Zweigniederlassung der Invesco Asset Management Deutschland GmbH, Rotenturmstrasse 16 - 18, 1010 Vienna as well as at Erste Bank der oesterreichischen Sparkassen AG, Graben 21, A-1010 Vienna acting as paying agent for funds registered for sale in Austria.

Additional information for Finland: Issued in Finland by Invesco Asset Management S.A., 16-18 rue de Londres, 75009 Paris, France.

Additional information for France: Issued in France by Invesco Asset Management S.A., 16-18 rue de Londres, 75009 Paris, France.

Additional information for Germany: Issued in Germany by Invesco Asset Management Deutschland GmbH. The legal offering documents are available free of charge from the issuer of this document: Invesco Asset Management Deutschland GmbH, An der Welle 5, D - 60322 Frankfurt am Main.

Additional information for Italy: Issued in Italy by Invesco Asset Management SA, Sede Secondaria, Via Bocchetto 6, 20123 Milan, Italy. The fund is registered in Italy for professional investors only and not for public distribution.

Additional information for Luxembourg: Issued in Luxembourg by Invesco Asset Management SA, 16-18 rue de Londres, 75009 Paris, France.

Additional information for the Netherlands: Issued in the Netherlands by Invesco Asset Management S.A. Dutch Branch, Vinoly Building, Claude Debussylaan 26, 1082 MD Amsterdam, The Netherlands, www.invesco.nl.

Additional information for Norway: Issued in Norway by Invesco Asset Management S.A., 16-18 rue de Londres, 75009 Paris, France.

Additional information for Spain: Issued in Spain by Invesco Asset Management S.A., Sucursal en España, C/ Goya 6 - 3°, 28001 Madrid, Spain.

Additional information for Sweden: Issued in Sweden by Invesco Asset Management S.A. Swedish Filial (France), Stureplan 4c, 4th floor, Stockholm 114 35, Sweden.

Additional information for Switzerland: Issued in Switzerland by Invesco Asset Management (Schweiz) AG, Talacker 34, CH-8001 Zurich, who acts as representative for the funds distributed in Switzerland. Paying agent for the funds distributed in Switzerland: BNP PARIBAS SECURITIES SERVICES, Paris, succursale de Zurich, Selnaustrasse 16, CH-8002 Zurich. The legal offering documents are available free of charge at our website and local language from the issuer of this document. The fund is domiciled in Luxembourg.