

Summary of fund objective

The Fund aims to provide long-term capital growth from an international portfolio of investments in companies predominantly engaged in the design, production or distribution of products and services related to the leisure time activities of individuals. For the full objectives and investment policy please consult the current prospectus.

Key facts



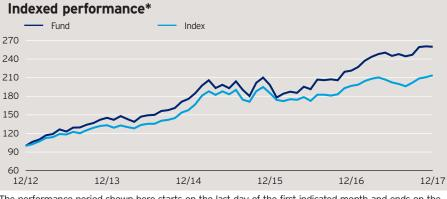
Invesco Global Leisure Fund E-Acc Shares

31 December 2017

This marketing document is exclusively for use by Qualified Investors in Switzerland and Professional Clients in Continental European countries as defined in the important information section. This document is not for consumer use, please do not redistribute.

Quarterly fund commentary

Developed and emerging international equity markets again delivered positive returns in the fourth quarter, supported by firmer global economic growth, as well as stronger corporate fundamentals. After trailing international markets for the first three quarters of 2017, US equities outperformed international markets in the fourth quarter. In this environment, the fund underperformed its benchmark primarily due to stock selection in the media industry. Exposure to the software industry, an industry not held in the index, also dampened relative return. In contrast, stock selection in the household durables industry and a meaningful underweight to the automobiles industry contributed to relative return. We believe that we are in a period of disruption, where consumer habits are rapidly changing with the introduction of new technology. Technology is changing where we shop, how we spend our discretionary income. These changes are global, not regional, and technology is removing many of the barriers for global commerce while this is happening.



The performance period shown here starts on the last day of the first indicated month and ends on the last day of the last indicated month.

| Cumulative pe | erformance* | | | | |
|---|--------------|----------|----------|----------|----------|
| in % | YTD | 1 month | 1 year | 3 years | 5 years |
| Fund | 17.39 | -0.25 | 17.39 | 47.87 | 159.85 |
| Index | 8.65 | 1.46 | 8.65 | 35.61 | 113.82 |
| Calendar year | performance* | | | | |
| in % | 2013 | 2014 | 2015 | 2016 | 2017 |
| Fund | 45.24 | 20.99 | 12.80 | 11.68 | 17.39 |
| Index | 33.22 | 18.36 | 17.50 | 6.23 | 8.65 |
| Standardised rolling 12 month performance** | | | | | |
| | 31.12.12 | 31.12.13 | 31.12.14 | 31.12.15 | 31.12.16 |
| in % | 31.12.13 | 31.12.14 | 31.12.15 | 31.12.16 | 31.12.17 |

The standardised past performance information is updated on a quarterly basis. Should you require upto-date past performance information this is available on our website www.invescoeurope.com or by contacting us.

20.99

12.80

45.24

Past performance is not a guide to future returns. The performance shown does not take account of the commissions and costs incurred on the issue and redemption of units.

Fund

17.39

11.68

Invesco Global Leisure Fund E-Acc Shares

31 December 2017

Holdings and active weights*

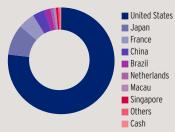
| Top 10 holdings | 9 |
|-----------------------|-----|
| Amazon | 9.9 |
| Take-Two Interactive | 4.0 |
| Electronic Arts | 3. |
| Nintendo | 3.: |
| Alibaba | 3.: |
| Ubisoft Entertainment | 3.2 |
| Lowe's | 3. |
| D.R. Horton | 3. |
| Norwegian Cruise Line | 2.9 |
| Home Depot | 2.9 |

| % | Top 10 positive | + |
|---|-----------------------|-----|
| 9 | Take-Two Interactive | 4.0 |
| 0 | Electronic Arts | 3.7 |
| 7 | Nintendo | 3.3 |
| 3 | Alibaba | 3.3 |
| 3 | Ubisoft Entertainment | 3.2 |
| 2 | D.R. Horton | 2.8 |
| 1 | Norwegian Cruise Line | 2.7 |
| 1 | Alphabet 'A' | 2.4 |
| 9 | Activision Blizzard | 2.4 |
| 9 | PulteGroup | 2.2 |

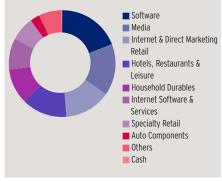
(total holdings: 68)

| Top 10 negative | - |
|----------------------------------|-----|
| Toyota Motor | 3.4 |
| McDonald's | 2.0 |
| Walt Disney | 1.7 |
| LVMH Moet Hennessy Louis Vuitton | 1.7 |
| Daimler | 1.7 |
| Starbucks | 1.6 |
| Home Depot | 1.6 |
| Nike 'B' | 1.5 |
| Time Warner | 1.4 |
| Honda Motor | 1.2 |

Geographical weightings of the fund in %*



Sector weightings of the fund in %*



NAV and fees

| Current NAV EUR 39.29 |
|--|
| 12 month price high EUR 39.94 (19/12/2017) |
| 12 month price low EUR 33.67 (03/01/2017) |
| Minimum investment ¹ EUR 500 |
| Entry charge Up to 3.00% |
| Annual management fee 2.25% |
| Ongoing charges |

Ongoing charges 2.63% (31/08/2016)

Geographical weightings*

| in % | Fund | Index |
|---------------|------|-------|
| United States | 76.9 | 60.7 |
| Japan | 9.3 | 14.7 |
| France | 5.1 | 5.9 |
| China | 3.6 | 0.1 |
| Brazil | 2.0 | 0.0 |
| Netherlands | 0.9 | 0.1 |
| Macau | 0.8 | 0.2 |
| Singapore | 0.6 | 0.2 |
| Others | 0.6 | 18.1 |
| Cash | 0.4 | 0.0 |

Sector weightings*

| in % | Fund | Index |
|---------------------------------------|------|-------|
| Software | 19.1 | 0.0 |
| Media | 15.7 | 17.5 |
| Internet & Direct Marketing Retail | 14.0 | 14.0 |
| Hotels, Restaurants & Leisure | 13.7 | 14.3 |
| Household Durables | 10.8 | 6.2 |
| nternet Software & Services | 9.5 | 0.0 |
| Specialty Retail | 7.3 | 13.0 |
| Auto Components | 2.9 | 6.2 |
| Others | 6.7 | 28.9 |
| Cash | 0.4 | 0.0 |

Financial characteristics*

| Average weighted market capitalisation | EUR 118.12 bn |
|--|---------------|
| Median market capitalisation | EUR 11.52 bn |

3 year characteristics**

| Alpha | 2.35 |
|---|-------|
| Beta | 1.08 |
| Correlation | 0.90 |
| Information ratio | 0.45 |
| Sharpe ratio | 0.83 |
| Tracking error in % | 6.50 |
| Volatility in % | 15.78 |
| For detailed information about the 3 year characteristics please see http://www.invescoeurope.com/CE/Glossary.pdf. | |

Risk Warnings

The value of investments and any income will fluctuate (this may partly be the result of exchange rate fluctuations) and investors may not get back the full amount invested. As this fund is invested in a particular sector, you should be prepared to accept greater fluctuations of the value of the fund than for a fund with a broader investment mandate.

Important Information

¹The minimum investment amounts are: EUR 500 / USD 650 / GBP 400 / CHF 650 / SEK 4,500. Please contact us or refer to the most up to date Prospectus for details of minimum investment amounts in other currencies.

This marketing document is exclusively for use by Professional Clients and Financial Advisers in Continental Europe and Qualified Investors in Switzerland. This document is not for consumer use, please do not redistribute. For the purpose of the distribution of this document Continental Europe is defined as Switzerland, Spain, Finland, France, Greece, Italy, Luxembourg, Netherlands, Norway, Portugal, Sweden. Data as at 31 December 2017, unless otherwise stated. This document is marketing material and is not intended as a recommendation to invest in any particular asset class, security or strategy. Regulatory requirements that require impartiality of investment/investment strategy recommendations are therefore not applicable nor are any prohibitions to trade before publication. The information provided is for illustrative purposes only, it should not be relied upon as recommendations to buy or sell securities. By accepting this document, you consent to communicate with us in English, unless you inform us otherwise.

Past performance is not a guide to future returns. Where individuals or the business have expressed opinions, they are based on current market conditions, they may differ from those of other investment professionals and are subject to change without notice and are not to be construed as investment advice. This marketing document is not an invitation to subscribe for shares in the fund and is by way of information only, it should not be considered financial advice. This does not constitute an offer or solicitation by anyone in any jurisdiction in which such an offer is not authorised or to any person to whom it is unlawful to make such an offer or solicitation. Persons interested in acquiring the fund should inform themselves as to (i) the legal requirements in the countries of their nationality, residence, ordinary residence or domicile; (ii) any foreign exchange controls and (iii) any relevant tax consequences. As with all investments, there are associated risks. This document is by way of information only. Asset management services are provided by Invesco in accordance with appropriate local legislation and regulations. The fund is available only in jurisdictions where its promotion and sale is permitted. Not all share classes of this fund may be available for public sale in all jurisdictions and not all share classes are the same nor do they necessarily suit every investor. Fee structure and minimum investment levels may vary dependent on share class chosen. Please check the most recent version of the fund prospectus in relation to the criteria for the individual share classes and contact your local Invesco office for full details of the fund registration status in your jurisdiction. Forecasts are not reliable indicators of future performance. The ongoing charges figure is based on annualised expenses for the period ending 31/08/2016. This figure may vary from year to year. It excludes portfolio transaction costs except in the case of an entry or exit charge paid by the Fund when buying or selling shares/units in another fund. For more information on our funds, please refer to the most up to date relevant fund and share class-specific Key Investor Information Documents, the latest Annual or Interim Reports and the latest Prospectus, and constituent documents. This information is available using the contact details of the issuer and is without charge. Further information on our products is available using the contact details shown. Subscriptions of shares are only accepted on the basis of the most up to date legal offering documents. The legal offering documents (fund & share class specific Key Investor Information Document, prospectus, annual and semi-annual reports, articles and trustee deed) are available free of charge with your local Invesco representative or on our website www.invescoeurope.com.

© 2017 Morningstar. All rights reserved. The information contained herein: (1) is proprietary to Morningstar and/or its content providers; (2) may not be copied or distributed; and (3) is not warranted to be accurate, complete or timely. Neither Morningstar nor its content providers are responsible for any damages or losses arising from any use of this information.

Important Information

Additional information for Cyprus: Issued in Cyprus by Invesco Global Asset Management DAC, Central Quay, Riverside IV, Sir John Rogerson's Quay, Dublin 2, Ireland. Regulated in Ireland by the Central Bank of Ireland.

Additional information for Finland: Issued in Finland by Invesco Asset Management S.A., 16-18 rue de Londres, 75009 Paris, France.

Additional information for France: Issued in France by Invesco Asset Management S.A., 16-18 rue de Londres, 75009 Paris, France.

Additional information for Greece: Issued in Greece by Invesco Asset Management S.A., 16-18 rue de Londres, 75009 Paris, France.

Additional information for Italy: Issued in Italy by Invesco Asset Management SA, Sede Secondaria, Via Bocchetto 6, 20123 Milan, Italy. The fund is registered in Italy for professional investors only and not for public distribution.

Additional information for Luxembourg: Issued in Luxembourg by Invesco Asset Management SA, 16-18 rue de Londres, 75009 Paris, France.

Additional information for the Netherlands: Issued in the Netherlands by Invesco Asset Management S.A. Dutch Branch, Vinoly Building, Claude Debussylaan 26, 1082 MD Amsterdam, The Netherlands, www.invesco.nl.

Additional information for Norway: Issued in Norway by Invesco Asset Management S.A., 16-18 rue de Londres, 75009 Paris, France.

Additional information for Portugal: Issued in Portugal by Invesco Asset Management S.A., 16-18 rue de Londres, 75009 Paris, France.

Additional information for Spain: Issued in Spain by Invesco Asset Management S.A., Sucursal en España, C/ Goya 6 - 3°, 28001 Madrid, Spain.

Additional information for Sweden: Issued in Sweden by Invesco Asset Management S.A. Swedish Filial (France), Stureplan 4c, 4th floor, Stockholm 114 35, Sweden.

Additional information for Switzerland: Issued in Switzerland by Invesco Asset Management (Schweiz) AG, Talacker 34, CH-8001 Zurich, who acts as representative for the funds distributed in Switzerland. Paying agent for the funds distributed in Switzerland: BNP PARIBAS SECURITIES SERVICES, Paris, succursale de Zurich, Selnaustrasse 16, CH-8002 Zurich. The legal offering documents are available free of charge at our website and local language from the issuer of this document. The fund is domiciled in Luxembourg.