

# Summary of fund objective

The Fund intends to achieve, in the medium to long term, a competitive overall investment return with relative security of capital in comparison to equities. The Fund will invest at least two thirds of its total assets in investment grade corporate bonds. Up to one third of the total assets of the Fund may be invested in cash, cash equivalent securities and other debt securities. For the full objectives and investment policy please consult the current prospectus.

# **Key facts**





Lyndon Man London Managed fund since August 2013

Luke Greenwood London Managed fund since August 2013

### Share class launch 29 April 2010

Original fund launch 01 September 2009

# Legal status

Luxembourg SICAV with UCITS status

# Share class currency

USD

# Share class type

Income

# Fund size

USD 1.32 bn

#### Reference index

Bloomberg Barclays Global Aggregate Corporate Index (Hedged USD)

# Bloomberg code

IGIGCAI LX

#### ISIN code LU0482542841

Settlement date

Trade Date + 3 Days

### Morningstar Rating™

\*\*\*\*

# Invesco Global Investment Grade Corporate **Bond Fund**

# A-MD Shares

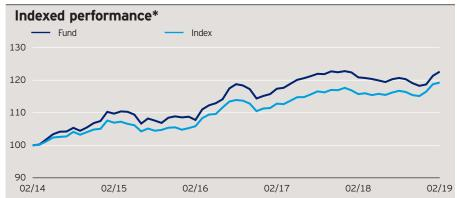
28 February 2019

This marketing document is exclusively for use by Qualified Investors in Switzerland, Professional Clients in Continental European countries as defined in the important information section and Professional Clients in Cyprus. This document is not for consumer use, please do not

This document may also be used by financial intermediaries in the United States as defined in

# Quarterly fund commentary

The fourth quarter saw further spells of financial market volatility led by continued trade tensions between the US and China, fears of recession, and Brexit concerns. The increased levels of volatility in the market raised demand for the perceived safety of core government bond markets. The US Federal Reserve (the Fed) remained upbeat on the US economy but set out a dovish stance (less aggressive actions) regarding monetary policy toward the end of the year. Fed Chair, Jay Powell reiterated that they would be patient in slowing down its balance sheet reduction programme. The European Central Bank (ECB) reiterated its positive outlook for the Eurozone. However, Mario Draghi, president of the ECB stated that slower growth lies ahead for the Eurozone, reflecting persistently weak data for the region in recent months. Against this macro-economic backdrop, Global corporate bonds underperformed government bonds during the period with investment grade outperforming high yield. At a sector level, performance was mixed across corporate bonds sectors, with services and financials the best performing. The fund follows a themed based approach, seeking out relative value opportunities across global corporate bond markets. We hold a preference for financial bonds versus non-financial bonds. On a regional basis, we believe that Europe is attractive from a fundamental perspective, relative to the US and Asia. We remain more defensive and have a healthy amount of liquidity in the fund to put to work as opportunities to invest in companies with strong fundamentals arise.



The performance period shown here starts on the last day of the first indicated month and ends on the last day of the last indicated month.

Cumulative pe	rformance*				
in %	YTD	1 month	1 year	3 years	5 years
Fund	3.31	1.04	1.45	13.77	22.62
Index	2.40	0.43	3.07	12.68	19.31
Calendar year	performance*				
in %	2014	2015	2016	2017	2018
Fund	10.16	1.04	6.07	6.63	-3.33
Index	7.60	-0.24	6.22	5.70	-1.00
Standardised r	rolling 12 month	performar	nce*		
	20.00.14	20.00.45	20.00.46	20.00.47	20.02.40

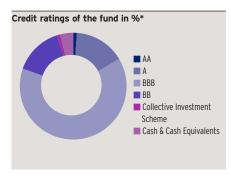
	•	•			
	28.02.14	28.02.15	28.02.16	28.02.17	28.02.18
in %	28.02.15	28.02.16	28.02.17	28.02.18	28.02.19
Fund	9.72	-1.76	8.90	2.97	1.45
Index	6.95	-1.00	6.56	2.60	3.07

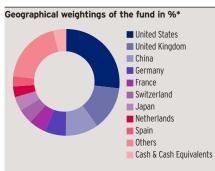
Past performance is not a guide to future returns. The performance shown does not take account of the commissions and costs incurred on the issue and redemption of units.

<sup>\*</sup>Source: © 2019 Morningstar. Indexed performance: Performance of an investment of 100 in share class currency. Gross income re-invested to 28 February 2019 unless otherwise stated. The figures do not reflect the entry charge payable by individual investors. All performance data on this factsheet is in the currency of the share class. Reference Index Source: Factset.

# **Invesco Global Investment Grade Corporate Bond Fund**A-MD Shares

28 February 2019





# NAV and fees

Ongoing charges <sup>2</sup>

1.01%

Current NAV
USD 11.95

12 month price high
USD 12.10 (02/03/2018)

12 month price low
USD 11.57 (03/12/2018)

Minimum investment 1
USD 1,500

Entry charge
Up to 5.00%

Annual management fee
0.75%

Credit ratings*	
(average rating: BBB)	
	in %
AA	1.1
Α	15.4
BBB	64.0
BB	14.8
Collective Investment Scheme	1.0
Currency Forwards	-0.3
Cash & Cash Equivalents	4.0

<b>Duration distribution*</b> (average duration: 5.9) in %	
0-1 year	15.1
1-3 years	20.0
3-5 years	28.6
5-10 years	24.9
10-20 years	11.1
20+ years	0.5

Sector weightings*	
	in %
Government Bonds	2.4
Government Related	8.6
Corporate Bonds	84.4
Financial	46.7
Industrial	33.8
Utility	3.9
Collective Investment Scheme	1.0
Currency Forwards	-0.3
Cash & Cash Equivalents	4.0
Yield %*	
Gross Current Yield	4.36

Gross Redemption Yield

Geographical weightir	ngs*
	in %
United States	26.9
United Kingdom	13.4
China	9.9
Germany	6.5
France	5.1
Switzerland	4.5
Japan	4.4
Netherlands	3.2
Spain	3.1
Others	19.2
Currency Forwards	-0.3

Maturity distribution	on*
in %	
0-1 year	12.1
1-3 years	16.4
3-5 years	24.9
5-10 years	31.7
10-20 years	6.2
20+ years	8.7

4.0

Cash & Cash Equivalents

Currency exposur	e*
	in %
USD	99.0
EUR	1.0
CAD	0.1
3 year characteris	stics**

3 year characteristics**	
Alpha	-0.09
Beta	1.11
Correlation	0.92
Information ratio	0.21
Sharpe ratio	0.84
Tracking error in %	1.50
Volatility in %	3.74
For detailed information about the 3 year characteristics please see	

characteristics please see http://assets.invescohub.com/invescoeu/glossary.pdf.

4.31

# Invesco Global Investment Grade Corporate Bond Fund A-MD Shares

28 February 2019

# **Risk Warnings**

The value of investments and any income will fluctuate (this may partly be the result of exchange rate fluctuations) and investors may not get back the full amount invested. Debt instruments are exposed to credit risk which is the ability of the borrower to repay the interest and capital on the redemption date. Changes in interest rates will result in fluctuations in the value of the fund. The fund uses derivatives (complex instruments) for investment purposes, which may result in the fund being significantly leveraged and may result in large fluctuations in the value of the fund. The fund may invest in contingent convertible bonds which may result in significant risk of capital loss based on certain trigger events. Investments in debt instruments which are of lower credit quality may result in large fluctuations in the value of the fund.

# **Important Information**

<sup>1</sup>The minimum investment amounts are: USD 1,500 / EUR 1,000 / GBP 1,000 / CHF 1,500 / SEK 10,000. Please contact us or refer to the most up to date Prospectus for details of minimum investment amounts in other currencies.

<sup>2</sup>The ongoing charges figure is based on annualised expenses for the period ending August 2018. This figure may vary from year to year. It excludes portfolio transaction costs except in the case of an entry or exit charge paid by the Fund when buying or selling shares/units in another fund.

This marketing document is exclusively for use by Professional Clients in Continental Europe and Cyprus and Qualified Investors in Switzerland. This document is not for consumer use, please do not redistribute. For the purpose of the distribution of this document Continental Europe is defined as Belgium, Switzerland, Cyprus, Spain, Finland, France, Italy, Liechtenstein, Luxembourg, Netherlands, Norway, Sweden. Data as at 28 February 2019, unless otherwise stated. This document is marketing material and is not intended as a recommendation to invest in any particular asset class, security or strategy. Regulatory requirements that require impartiality of investment/investment strategy recommendations are therefore not applicable nor are any prohibitions to trade before publication. The information provided is for illustrative purposes only, it should not be relied upon as recommendations to buy or sell securities. By accepting this document, you consent to communicate with us in English, unless you inform us otherwise.

The performance data shown relates to a past period. Past performance is not a guide to future returns. Where individuals or the business have expressed opinions, they are based on current market conditions, they may differ from those of other investment professionals and are subject to change without notice and are not to be construed as investment advice. This marketing document is not an invitation to subscribe for shares in the fund and is by way of information only, it should not be considered financial advice. This does not constitute an offer or solicitation by anyone in any jurisdiction in which such an offer is not authorised or to any person to whom it is unlawful to make such an offer or solicitation. Persons interested in acquiring the fund should inform themselves as to (i) the legal requirements in the countries of their nationality, residence, ordinary residence or domicile; (ii) any foreign exchange controls and (iii) any relevant tax consequences. As with all investments, there are associated risks. This document is by way of information only. Asset management services are provided by Invesco in accordance with appropriate local legislation and regulations. The fund is available only in jurisdictions where its promotion and sale is permitted. Not all share classes of this fund may be available for public sale in all jurisdictions and not all share classes are the same nor do they necessarily suit every investor. Fee structure and minimum investment levels may vary dependent on share class chosen. Please check the most recent version of the fund prospectus in relation to the criteria for the individual share classes and contact your local Invesco office for full details of the fund registration status in your jurisdiction. Any scheme provided by the Cyprus regulatory system, for the protection of retail clients, does not apply to offshore investments. Compensation under any such scheme will not be available. The Invesco Global Investment Grade Corporate Bond Fund is subject to the provisions of the European Directive 2009/65/EC. Forecasts are not reliable indicators of future performance. For more information on our funds, please refer to the most up to date relevant fund and share class-specific Key Investor Information Documents, the latest Annual or Interim Reports and the latest Prospectus, and constituent documents. This information is available in English using the contact details of the issuer and is without charge. Further information on our products is available using the contact details shown. The yields shown are expressed as a % per annum of the current NAV of the fund. They are an estimate for the next 12 months, assuming that the fund's portfolio remains unchanged and there are no defaults or deferrals of coupon payments or capital repayments. Cash income is estimated coupons from bonds. The gross current yield is an indication of the expected cash income over the next 12 months. The estimated gross redemption yield is a longer-term picture indicating expected annual total return. This means that in addition to expected cash income, it includes the amortised annual value of unrealised capital gains or losses of bond holdings currently held by the fund, calculated with reference to their current market price and expected redemption value made upon maturity of the bonds. Neither of the yields is guaranteed. Nor do they reflect the fund charges or the entry charge of the fund. Investors may be subject to tax on distributions. Subscriptions of shares are only accepted on the basis of the most up to date legal offering documents. The legal offering documents (fund & share class specific Key Investor Information Document, prospectus, annual and semi-annual reports, articles and trustee deed) are available free of charge with your local Invesco representative or on our website www.invescoeurope.com.

© 2019 Morningstar. All rights reserved. The information contained herein: (1) is proprietary to Morningstar and/or its content providers; (2) may not be copied or distributed; and (3) is not warranted to be accurate, complete or timely. Neither Morningstar nor its content providers are responsible for any damages or losses arising from any use of this information.

Additional information for Financial Intermediaries in the United States: This document is intended for distribution to US financial intermediaries for informational purposes and in relation to their activities with offshore clients only. The Funds are not registered under any US securities law, and may not be offered or sold directly or indirectly in the US, its territories or possessions, nor to any US persons, citizens or residents. The Fund must not be marketed on US soil. This does not constitute a recommendation of any investment strategy or product for a particular investor. Investors should consult a financial professional before making any investment decisions. Issued in the US by Invesco Distributors, Inc., 11 Greenway Plaza, Suite 1000, Houston, Texas 77046, USA. Invesco Distributors, Inc. is the appointed US sub-distributor of the Invesco Funds, SICAV. All entities are indirect, wholly owned subsidiaries of Invesco Ltd.

# Invesco Global Investment Grade Corporate Bond Fund

# A-MD Shares

28 February 2019

# **Important Information**

Additional information for Belgium: Issued in Belgium by Invesco Asset Management S.A. Belgian Branch (France), situé Avenue Louise 235, 1050 Bruxelles, Belgium, www.invesco.be.

Additional information for Cyprus: Issued in Cyprus by Invesco Asset Management S.A. 18, rue de Londres, F-75009 Paris. Authorised and regulated by the Autorité des marchés financiers in France.

Additional information for Finland: Issued in Finland by Invesco Asset Management S.A., 16-18 rue de Londres, 75009 Paris, France.

Additional information for France: Issued in France by Invesco Asset Management S.A., 16-18 rue de Londres, 75009 Paris, France.

Additional information for Italy: Issued in Italy by Invesco Asset Management S.A, Sede Secondaria, Via Bocchetto 6, 20123 Milan, Italy.

Additional information for Liechtenstein: Issued in Liechtenstein by Invesco Asset Management (Schweiz) AG, Talacker 34, 8001 Zurich, Switzerland. Paying agent in Liechtenstein is LGT Bank AG, Herrengasse 12, 9490 Vaduz. The KIID and Prospectus are available in German as well as English language on www.fundinfo.com.

Additional information for Luxembourg: Issued in Luxembourg by Invesco Asset Management SA, 16-18 rue de Londres, 75009 Paris, France.

Additional information for Netherlands: Issued in Netherlands by Invesco Asset Management S.A. Dutch Branch, Vinoly Building, Claude Debussylaan 26, 1082 MD Amsterdam, The Netherlands, www.invesco.nl.

Additional information for Norway: Issued in Norway by Invesco Asset Management S.A., 16-18 rue de Londres, 75009 Paris, France.

Additional information for Spain: Issued in Spain by Invesco Asset Management S.A., Sucursal en España, C/ Goya 6 - 3°, 28001 Madrid, Spain.

Additional information for Sweden: Issued in Sweden by Invesco Asset Management SA (France) Swedish Filial, c/o Convendum, Jakobsbergsgatan 16, Box 16404, SE-111 43 Stockholm.

Additional information for Switzerland: Issued in Switzerland by Invesco Asset Management (Schweiz) AG, Talacker 34, CH-8001 Zurich, who acts as representative for the funds distributed in Switzerland. Paying agent for the funds distributed in Switzerland: BNP PARIBAS SECURITIES SERVICES, Paris, succursale de Zurich, Selnaustrasse 16, CH-8002 Zurich. The legal offering documents are available free of charge at our website and local language from the issuer of this document. The fund is domiciled in Luxembourg.