

### Summary of fund objective

The objective of the Fund is to provide a combination of income and capital growth over the medium to long term. The Fund seeks to achieve its objective by investing primarily in a flexible allocation to debt securities and global equities. For the full objectives and investment policy please consult the current prospectus.

### **Key facts**





**Fund Management:** Paul Causer, Paul Read and the Invesco Perpetual Global Equity Income Group<sup>1</sup>, led by Nick Mustoe

**Share class launch** 12 November 2014

**Original fund launch** 12 November 2014

**Legal status**Luxembourg SICAV with UCITS status

Share class currency

Share class type

Fund size EUR 61.70 mn

Reference index 40% MSCI AC World, 30% ML Sterling Corp, 30% ML EU CORP HY

Bloomberg code IGBICAE LX

ISIN code LU1097689365

**Settlement date** Trade Date + 3 Days

# Invesco Global Income Fund

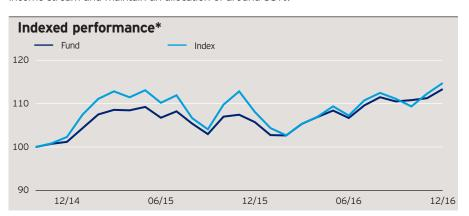
### C-Acc Shares

31 December 2016

This marketing document is exclusively for use by Qualified Investors in Switzerland and Professional Clients in Continental European countries where this specific fund's share class is registered for sale. This document is not for consumer use, please do not redistribute. This document may also be used by financial intermediaries in the United States as defined on page 3 of this document.

#### Quarterly fund commentary

For much of 2016, government bond markets have led the broader corporate bond market higher. However, over the past three months, led by US Treasuries government bond prices have started to fall. In turn this also led to weakness in the broader corporate bond market. A key influence was the election of Donald Trump. The President elect's plans for fiscal expansion raised inflation expectations and cemented the markets view that interest rates would be hiked before the end of the year. As a result, there was very little market impact from the 25 basis point hike made in December. The rise in yields, particularly in longer dated bonds, provides a more profitable interest rate environment for the banks, which outperformed the broader corporate bond market. Equity markets rallied over the three months as investor's regained confidence amid increased talk of fiscal stimulus being used to stimulate economic growth. The fund remains defensively positioned with a relatively high allocation to cash and liquid government bonds (34% as at 31 December 2016). The fund's allocation to non-financial high yield bonds is focused on high quality companies that we consider unlikely to default. At a sector level, we have thought for some time that the best investment opportunities lie in financials, particularly subordinated bank bonds. Through the equity allocation, we are able to benefit from an additional and potentially diversifying income stream and maintain an allocation of around 35%.



| Cumulative pe | erformance*      |            |          |          |                 |
|---------------|------------------|------------|----------|----------|-----------------|
| in %          | YTD              | 1 month    | 1 year   | 3 years  | Since inception |
| Fund          | 7.19             | 1.88       | 7.19     | -        | 13.35           |
| Index         | 6.15             | 2.18       | 6.15     | -        | 14.74           |
| Calendar year | performance*     |            |          |          |                 |
| in %          | 2012             | 2013       | 2014     | 2015     | 2016            |
| Fund          | -                | -          | -        | 4.49     | 7.19            |
| Index         | -                | -          | -        | 5.64     | 6.15            |
| Standardised  | rolling 12 month | n performa | nce**    |          |                 |
|               | 31.12.11         | 31.12.12   | 31.12.13 | 31.12.14 | 31.12.15        |
|               |                  |            |          |          |                 |

|      | 31.12.11 | 31.12.12 | 31.12.13 | 31.12.14 | 31.12.15 |
|------|----------|----------|----------|----------|----------|
| in % | 31.12.12 | 31.12.13 | 31.12.14 | 31.12.15 | 31.12.16 |
| Fund | -        | -        | -        | 4.49     | 7.19     |

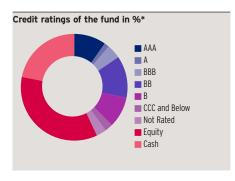
The standardised rolling 12 month performance information is updated on a quarterly basis beginning one year after the share class launch. As the share class was launched on 12 November 2014, data is not available for the complete period covered by the table. Should you require up-to-date past performance information this is available on our website www.invescoeurope.com or by contacting us.

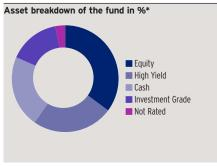
Past performance is not a guide to future returns. The performance shown does not take account of the commissions and costs incurred on the issue and redemption of units.

## Invesco Global Income Fund

## C-Acc Shares

### 31 December 2016





| NAV and fees                                      |
|---|
| Current NAV<br>EUR 11.33                          |
| <b>12 month price high</b> EUR 11.36 (28/12/2016) |
| <b>12 month price low</b> EUR 9.89 (12/02/2016)   |
| Minimum investment <sup>2</sup><br>EUR 800,000    |
| Entry charge<br>Up to 5.00%                       |
| Annual management fee<br>0.8%                     |
| Ongoing charges                                   |

1.20% (31/08/2015)

| Top 10 Equity Holding  | s (%)* |
|------------------------|--------|
|                        | Fund   |
| JPMorgan Chase         | 1.36   |
| Chevron                | 1.19   |
| Microsoft              | 1.13   |
| PNC Financial Services | 1.08   |
| Novartis               | 1.06   |
| BP                     | 0.98   |
| ING                    | 0.92   |
| Pfizer                 | 0.91   |
| Statoil                | 0.90   |
| BT                     | 0.87   |
| Credit ratings*        |        |
| (average rating: BB+)  |        |
|                        | in %   |
| AAA                    | 9.7    |

| (average rating: BB+)  |      |
|------------------------|------|
|                        | in % |
| AAA                    | 9.7  |
| A                      | 1.5  |
| BBB                    | 4.3  |
| BB                     | 12.7 |
| В                      | 9.4  |
| CCC and Below          | 2.4  |
| Not Rated              | 3.0  |
| Equity                 | 35.1 |
| Derivative             | -0.1 |
| Cash                   | 21.9 |
| Yield %*               |      |
| Gross Current Yield    | 3.56 |
| Gross Redemption Yield | 2.47 |

| Top 10 Bond Issuers | s (%)* |
|---------------------|--------|
|                     | Fund   |
| US                  | 9.71   |
| Co-Op               | 1.63   |
| Lloyds              | 1.42   |
| Unicredit           | 1.20   |
| RBS                 | 1.12   |
| Barclays            | 1.05   |
| Premier Foods       | 0.99   |
| BBVA                | 0.98   |
| Manutencoop         | 0.88   |
| Deutsche Bank       | 0.83   |
| Asset breakdown*    |        |
|                     | in %   |
| Equity              | 35.1   |
| High Yield          | 24.5   |
| Cash                | 21.9   |

| ASSCE DI CARAOWII  |      |
|--------------------|------|
|                    | in % |
| Equity             | 35.1 |
| High Yield         | 24.5 |
| Cash               | 21.9 |
| Investment Grade   | 15.5 |
| Not Rated          | 3.0  |
| Modified duration* |      |
| in years           |      |
| Modified duration  | 2.8  |

### Invesco Global Income Fund

### C-Acc Shares

31 December 2016

#### **Risk Warnings**

The value of investments and any income will fluctuate (this may partly be the result of exchange rate fluctuations) and investors may not get back the full amount invested. Debt instruments are exposed to credit risk which is the ability of the borrower to repay the interest and capital on the redemption date. Changes in interest rates will result in fluctuations in the value of the fund. The fund will invest in derivatives (complex instruments) which will result in the fund being leveraged and may result in large fluctuations in the value of the fund. The fund's performance may be adversely affected by variations in the exchange rates between the base currency of the fund and the currencies in which the investments are made. The fund may hold a large amount of debt instruments which are of lower credit quality and may result in large fluctuations in the value of the fund. The risks described herein are the fund specific material risks. For more information please consult the current fund and share class specific Key Investor Information Document (KIID) and for a complete set of risks the current prospectus.

### **Important Information**

<sup>1</sup>The Invesco Perpetual Global Equity Income Group comprises Chief Investment Officer Nick Mustoe (lead), Mark Barnett, Head of UK Equities, together with fund managers Simon Clinch (US Equities), Stephanie Butcher (European Equities), Tim Dickson (Asian Equities) and Tony Roberts (Japan Equities).

<sup>2</sup>The minimum investment amounts are: USD 1,000,000 / EUR 800,000 / GBP 600,000 / CHF 1,000,000 / SEK 7,000,000. Please contact us or refer to the most up to date Prospectus for details of minimum investment amounts in other currencies.

This share class may not be registered in all countries and dissemination is subject to prior verification of registration status.

This marketing document is exclusively for use by Professional Clients and Financial Advisers in Continental Europe and Qualified Investors in Switzerland. This document is not for consumer use, please do not redistribute. Data as at 31 December 2016, unless otherwise stated. This marketing document is not subject to regulatory requirements that ensure impartiality of investment recommendations and investment strategy recommendations. Therefore, the prohibition of trading before the release of investment recommendations and investment strategy recommendations does not apply.

Past performance is not a guide to future returns. Where Invesco has expressed views and opinions, these may change. If investors are unsure if this product is suitable for them, they should seek advice from a financial adviser. The distribution and the offering of the fund or its share classes in certain jurisdictions may be restricted by law. Persons into whose possession this document may come are required to inform themselves about and to comply with any relevant restrictions. This does not constitute an offer or solicitation by anyone in any jurisdiction in which such an offer is not authorised or to any person to whom it is unlawful to make such an offer or solicitation. Persons interested in acquiring the fund should inform themselves as to (i) the legal requirements in the countries of their nationality, residence, ordinary residence or domicile; (ii) any foreign exchange controls and (iii) any relevant tax consequences. As with all investments, there are associated risks. This document is by way of information only. Asset management services are provided by Invesco in accordance with appropriate local legislation and regulations. The fund is available only in jurisdictions where its promotion and sale is permitted. Forecasts are not reliable indicators of future performance. The forecasts and market outlook presented in this material reflect subjective judgments and assumptions of the investment manager or its delegate and unexpected events may occur. There can be no assurance that developments will transpire as forecasted in this presentation. Where securities are mentioned in this document they do not necessarily represent a specific portfolio holding and do not constitute a recommendation to purchase, hold or sell. The ongoing charges figure is based on annualised expenses for the period ending 31/08/2015. This figure may vary from year to year. It excludes portfolio transaction costs except in the case of an entry or exit charge paid by the Fund when buying or selling shares/units in another fund. Subscriptions of shares are only accepted on the basis of the most up to date legal offering documents. The legal offering documents (fund & share class specific Key Investor Information Document, prospectus, annual and semi-annual reports, articles and trustee deed) are available free of charge with your local Invesco representative or on our website www.invescoeurope.com.

© 2016 Morningstar. All rights reserved. The information contained herein: (1) is proprietary to Morningstar and/or its content providers; (2) may not be copied or distributed; and (3) is not warranted to be accurate, complete or timely. Neither Morningstar nor its content providers are responsible for any damages or losses arising from any use of this information.

Additional information for Germany, Austria and Switzerland: This document is issued in Germany by Invesco Asset Management Deutschland GmbH. This document is issued in Austria by Invesco Asset Management Österreich GmbH and in Switzerland by Invesco Asset Management (Schweiz) AG. The legal offering documents are available free of charge from the issuer of this document: Invesco Asset Management Deutschland GmbH, An der Welle 5, D - 60322 Frankfurt am Main; Invesco Asset Management Österreich - Zweigniederlassung der Invesco Asset Management Deutschland GmbH, Rotenturmstrasse 16 - 18, 1010 Vienna as well as at Erste Bank der oesterreichischen Sparkassen AG, Graben 21, A-1010 Vienna acting as paying agent for funds registered for sale in Austria and Invesco Asset Management (Schweiz) AG, Talacker 34, CH-8001 Zürich, who acts as representative for the funds distributed in Switzerland: BNP PARIBAS SECURITIES SERVICES, Paris, succursale de Zurich, Selnaustrasse 16; CH - 8002 Zürich. The fund is domiciled in Luxembourg.

Additional information for Financial Intermediaries in the United States: This material is intended for distributors, platforms, financial advisors and investment managers located in the United States in relation to their activities with offshore clients only. It must not be redistributed to end investors. This document is neither intended for US Persons, nor US residents. This fund must not be marketed on the US soil. This fund is registered for distribution in a limited number of countries, and should an activity create additional obligations (such as a local registration for sale or tax notification) for Invesco, you shall seek the prior formal approval of Invesco before undertaking such activity. Any marketing material you create on the fund for end investors shall also be expressly approved by Invesco. Issued in the US by Invesco Distributors, Inc., 11 Greenway Plaza, Suite 1000, Houston, Texas 77046. Invesco Distributors is the appointed US sub-distributor of the Invesco Funds, SICAV.