

Summary of fund objective

The Fund aims to generate a rising level of income, together with long-term capital growth, investing primarily in global equities. In pursuing this objective, the Investment Adviser may include investments that they consider appropriate which include transferable securities, money market instruments, warrants, undertakings for collective investment, deposits and other permitted investments. For the full objectives and investment policy please consult the current prospectus.

Key facts



Nick Mustoe (lead) and Global Equity Income Group, Henley Investment Centre¹. Managed fund since December 2012

Share class launch 15 December 2011

Original fund launch ²

07 November 1989 Legal status

Luxembourg SICAV with UCITS status

Share class currency

Share class type

Accumulation
Fund size
USD 856.11 mn

Reference index

MSCI World Index-ND

Bloomberg code IGEIEAU LX

ISIN code LU0607513586

Settlement date Trade Date + 3 Days

Morningstar Rating™

* *

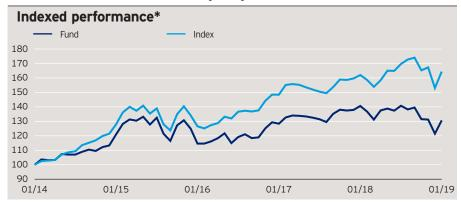
Invesco Global Equity Income Fund E-Acc Shares

31 January 2019

This marketing document is exclusively for use by Qualified Investors in Switzerland and Professional Clients in Continental European countries as defined in the important information section. This document is not for consumer use, please do not redistribute.

Quarterly fund commentary

Global equity markets fell in the fourth quarter to round off their worst year since the financial crisis. Markets were rattled by a myriad of concerns including the US Federal Reserve (Fed) raising interest rates too quickly, US economic growth being revised down for the third quarter, President Trump warning that he was prepared for a 'long' government shutdown if he did not receive the funding for a border wall with Mexico that he expected, as well as the UK's exit from the EU and the ongoing US-China trade talks. The fund's strategy is to look for what we view as high quality companies at attractive valuations. We seek to invest in businesses that provide an attractive yield, a sustainable and growing level of income and capital upside potential. By quality, we refer to businesses that generate high and sustainable returns. We believe that these types of companies are more likely to be able to return cash to investors in the form of growing dividends.



The performance period shown here starts on the last day of the first indicated month and ends on the last day of the last indicated month.

| Cumulative per | rformance* | | | | |
|----------------|-----------------|-----------|----------|----------|----------|
| in % | YTD | 1 month | 1 year | 3 years | 5 years |
| Fund | 7.55 | 7.55 | -7.08 | 14.00 | 30.66 |
| Index | 7.38 | 7.38 | 1.46 | 29.87 | 64.38 |
| Calendar year | performance* | | | | |
| in % | 2014 | 2015 | 2016 | 2017 | 2018 |
| Fund | 11.25 | 10.24 | 3.56 | 6.59 | -11.90 |
| Index | 19.50 | 10.42 | 10.73 | 7.51 | -4.11 |
| Standardised r | olling 12 month | performar | nce* | | |
| | 31.01.14 | 31.01.15 | 31.01.16 | 31.01.17 | 31.01.18 |
| in % | 31.01.15 | 31.01.16 | 31.01.17 | 31.01.18 | 31.01.19 |
| Fund | 20.92 | -5.21 | 12.00 | 9.54 | -7.08 |
| Index | 27.87 | -1.01 | 17.26 | 9.16 | 1.46 |

Past performance is not a guide to future returns. The performance shown does not take account of the commissions and costs incurred on the issue and redemption of units.

^{*}Source: © 2019 Morningstar. Indexed performance: Performance of an investment of 100 in share class currency. Gross income re-invested to 31 January 2019 unless otherwise stated. The figures do not reflect the entry charge payable by individual investors. All performance data on this factsheet is in the currency of the share class. Reference Index Source: Factset.

Invesco Global Equity Income Fund

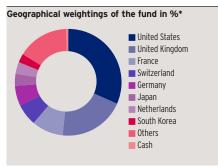
E-Acc Shares

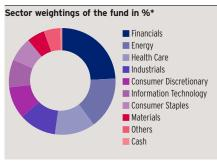
31 January 2019

| Holdings and active weights* (total holdings: 52) | | | | | |
|---|-----|-----------------------------|-----|------------------------|-----|
| Top 10 holdings | % | Top 10 overweight | + | Top 10 underweight | - |
| Royal Dutch Shell 'A' (EUR) | 3.4 | Royal Dutch Shell 'A' (EUR) | 3.4 | Apple | 2.1 |
| Orange | 3.0 | Orange | 2.9 | Amazon | 1.8 |
| BP | 3.0 | BP | 2.6 | Facebook 'A' | 1.0 |
| Chevron | 2.9 | Total | 2.4 | Johnson & Johnson | 0.9 |
| Total | 2.8 | Chevron | 2.4 | Alphabet 'C' | 0.9 |
| Roche | 2.7 | Roche | 2.2 | Alphabet 'A' | 0.9 |
| Pfizer | 2.7 | Taiwan Semiconductor ADR | 2.2 | Exxon Mobil | 0.8 |
| Novartis | 2.6 | United Technologies | 2.2 | Bank of America | 0.7 |
| United Technologies | 2.4 | Carrefour | 2.2 | Nestle | 0.7 |
| Citi | 2.3 | Novartis | 2.1 | Berkshire Hathaway 'B' | 0.7 |

Financial characteristics*

3 year characteristics**





| NAV and fees |
|---|
| Current NAV EUR 18.24 |
| 12 month price high EUR 19.73 (22/05/2018) |
| 12 month price low EUR 16.71 (27/12/2018) |
| Minimum investment ³ EUR 500 |
| Entry charge Up to 3.00% |
| Annual management fee 2.25% |
| Ongoing charges ⁴ 2.63% |

| Geographical weightings* | | Sector weightings* | | | |
|--------------------------|------|--------------------|------------------------|------|-------|
| in % | Fund | Index | in % | Fund | Index |
| United States | 31.6 | 61.7 | Financials | 24.1 | 16.2 |
| United Kingdom | 20.1 | 5.9 | Energy | 15.8 | 6.1 |
| France | 9.5 | 3.7 | Health Care | 12.3 | 13.0 |
| Switzerland | 6.7 | 3.1 | Industrials | 11.2 | 11.1 |
| Germany | 6.0 | 3.0 | Consumer Discretionary | 9.8 | 10.6 |
| Japan | 3.7 | 8.5 | Information Technology | 8.4 | 14.9 |
| Netherlands | 3.6 | 0.9 | Consumer Staples | 7.4 | 8.4 |
| South Korea | 2.7 | 0.0 | Materials | 5.4 | 4.6 |
| Others | 15.5 | 13.1 | Others | 4.9 | 15.0 |
| Cash | 0.7 | 0.0 | Cash | 0.7 | 0.0 |

| A | EUD 04 20 b- |
|--|--------------|
| Average weighted market capitalisation | EUR 94.28 bn |
| Median market capitalisation | EUR 36.16 bn |

| , | |
|---------------------|-------|
| Alpha | -4.06 |
| Beta | 0.98 |
| Correlation | 0.90 |
| Information ratio | -0.90 |
| Sharpe ratio | 0.44 |
| Tracking error in % | 4.74 |
| Volatility in % | 10.88 |
| | |

For detailed information about the 3 year characteristics please see http://assets.invescohub.com/invesco-eu/glossary.pdf.

Invesco Global Equity Income Fund

E-Acc Shares

31 January 2019

Risk Warnings

The value of investments and any income will fluctuate (this may partly be the result of exchange rate fluctuations) and investors may not get back the full amount invested.

Important Information

¹Global Equity Income Group, Henley Investment Centre comprises Chief Investment Officer Nick Mustoe (lead) and Fund

Managers Simon Clinch, Stephanie Butcher, Tim Dickson, Tony Roberts, Andrew Hall and Tim Marshall.

2The Original Fund Launch date shown herein is different from the fund launch date shown in the KIID, as it indicates the launch date of a previous fund that was merged into the fund shown and therefore the track record starts with this previous fund. Further information can be found on our website: www.invescoeurope.com.

³The minimum investment amounts are: EUR 500 / USD 650 / GBP 400 / CHF 650 / SEK 4,500. Please contact us or refer to the most up to date Prospectus for details of minimum investment amounts in other currencies.

⁴The ongoing charges figure is based on annualised expenses for the period ending August 2017. This figure may vary from year to year. It excludes portfolio transaction costs except in the case of an entry or exit charge paid by the Fund when buying or selling shares/units in another fund.

This marketing document is exclusively for use by Professional Clients and Financial Advisers in Continental Europe and Qualified Investors in Switzerland. This document is not for consumer use, please do not redistribute. For the purpose of the distribution of this document Continental Europe is defined as Switzerland, Cyprus, Spain, France, Italy, Luxembourg, Netherlands, Norway, Portugal, Sweden. Data as at 31 January 2019, unless otherwise stated. This document is marketing material and is not intended as a recommendation to invest in any particular asset class, security or strategy. Regulatory requirements that require impartiality of investment/investment strategy recommendations are therefore not applicable nor are any prohibitions to trade before publication. The information provided is for illustrative purposes only, it should not be relied upon as recommendations to buy or sell securities. By accepting this document, you consent to communicate with us in English, unless you inform us otherwise.

Past performance is not a guide to future returns. Where individuals or the business have expressed opinions, they are based on current market conditions, they may differ from those of other investment professionals and are subject to change without notice and are not to be construed as investment advice. This marketing document is not an invitation to subscribe for shares in the fund and is by way of information only, it should not be considered financial advice. This does not constitute an offer or solicitation by anyone in any jurisdiction in which such an offer is not authorised or to any person to whom it is unlawful to make such an offer or solicitation. Persons interested in acquiring the fund should inform themselves as to (i) the legal requirements in the countries of their nationality, residence, ordinary residence or domicile; (ii) any foreign exchange controls and (iii) any relevant tax consequences. As with all investments, there are associated risks. This document is by way of information only. Asset management services are provided by Invesco in accordance with appropriate local legislation and regulations. The fund is available only in jurisdictions where its promotion and sale is permitted. Not all share classes of this fund may be available for public sale in all jurisdictions and not all share classes are the same nor do they necessarily suit every investor. Fee structure and minimum investment levels may vary dependent on share class chosen. Please check the most recent version of the fund prospectus in relation to the criteria for the individual share classes and contact your local Invesco office for full details of the fund registration status in your jurisdiction. Forecasts are not reliable indicators of future performance. For more information on our funds, please refer to the most up to date relevant fund and share class-specific Key Investor Information Documents, the latest Annual or Interim Reports and the latest Prospectus, and constituent documents. This information is available using the contact details of the issuer and is without charge. Further information on our products is available using the contact details shown. Subscriptions of shares are only accepted on the basis of the most up to date legal offering documents. The legal offering documents (fund & share class specific Key Investor Information Document, prospectus, annual and semi-annual reports, articles and trustee deed) are available free of charge with your local Invesco representative or on our website www.invescoeurope.com.

© 2019 Morningstar. All rights reserved. The information contained herein: (1) is proprietary to Morningstar and/or its content providers; (2) may not be copied or distributed; and (3) is not warranted to be accurate, complete or timely. Neither Morningstar nor its content providers are responsible for any damages or losses arising from any use of this information.

Invesco Global Equity Income Fund

E-Acc Shares

31 January 2019

Important Information

Additional information for Cyprus: Issued in Cyprus by Invesco Asset Management S.A. 18, rue de Londres, F-75009 Paris. Authorised and regulated by the Autorité des marchés financiers in France.

Additional information for France: Issued in France by Invesco Asset Management S.A., 16-18 rue de Londres, 75009 Paris, France.

Additional information for Italy: Issued in Italy by Invesco Asset Management S.A, Sede Secondaria, Via Bocchetto 6, 20123 Milan, Italy.

Additional information for Luxembourg: Issued in Luxembourg by Invesco Asset Management SA, 16-18 rue de Londres, 75009 Paris, France

Additional information for Malta: Issued in Malta by Invesco Asset Management S.A. 18, rue de Londres, 75009 Paris. Authorised and regulated by the Autorité des marchés financiers in France. Investments should be based on the full details of the Prospectuses. The Prospectuses, the fund and share class-specific Key Investor Information Documents and further information are available from Invesco Asset Management S.A.

Additional information for Netherlands: Issued in Netherlands by Invesco Asset Management S.A. Dutch Branch, Vinoly Building, Claude Debussylaan 26, 1082 MD Amsterdam, The Netherlands, www.invesco.nl.

Additional information for Norway: Issued in Norway by Invesco Asset Management S.A., 16-18 rue de Londres, 75009 Paris, France.

Additional information for Portugal: Issued in Portugal by Invesco Asset Management S.A., 16-18 rue de Londres, 75009 Paris, France.

Additional information for Spain: Issued in Spain by Invesco Asset Management S.A., Sucursal en España, C/ Goya 6 - 3°, 28001 Madrid, Spain.

Additional information for Sweden: Issued in Sweden by Invesco Asset Management S.A., Swedish Filial, Convendum, Jakobsbergsgatan 16, 111 43 Stockholm, Sweden.

Additional information for Switzerland: Issued in Switzerland by Invesco Asset Management (Schweiz) AG, Talacker 34, CH-8001 Zurich, who acts as representative for the funds distributed in Switzerland. Paying agent for the funds distributed in Switzerland: BNP PARIBAS SECURITIES SERVICES, Paris, succursale de Zurich, Selnaustrasse 16, CH-8002 Zurich. The legal offering documents are available free of charge at our website and local language from the issuer of this document. The fund is domiciled in Luxembourg.