

Summary of fund objective

The Fund aims to provide long-term capital growth by investing at least 70% of its total assets (without taking into account ancillary liquid assets) in an international portfolio of energy stocks, which include major oil companies, energy services, natural gas infrastructure companies and oil and gas exploration and production companies, as well as companies developing alternative energy sources. For the full objectives and investment policy please consult the current prospectus.

Key facts



Norman MacDonald Toronto Managed fund since July 2014

Share class launch 31 July 2008

Original fund launch 01 February 2001

Ul February 2001 Legal status

Luxembourg SICAV with UCITS status

Share class currency EUR

Share class type Accumulation

Fund size USD 179.51 mn

Reference index MSCI World Energy ND

Bloomberg code INVENCH LX

ISIN code

LU0367024782

Settlement date Trade Date + 3 Days

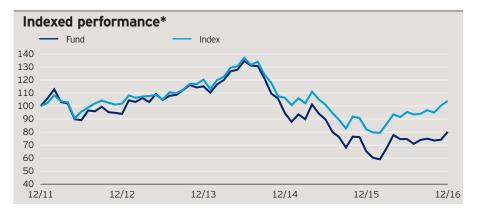
Invesco Energy Fund C (EUR Hgd)-Acc Shares

31 December 2016

This marketing document is exclusively for use by Qualified Investors in Switzerland and Professional Clients in Continental European countries where this specific fund's share class is registered for sale. This document is not for consumer use, please do not redistribute. This document may also be used by financial intermediaries in the United States as defined on page 3 of this document.

Quarterly fund commentary

US politics took center stage in the fourth quarter of 2016. The new administration brings the prospect of a business-friendly environment; however, it is too early to tell whether campaign rhetoric translates into policy reality. OPEC formalized its intention to cut crude oil production, sending oil prices and energy equities higher. The fund underperformed its benchmark, the MSCI World Energy index, during the quarter. Security selection in oil & gas equipment & services had the largest negative impact on relative performance. Security selection and an underweight in integrated oil & gas and oil & gas refining & marketing detracted from relative performance. Performance was also hindered by ancillary cash. Conversely, an overweight in drilling, security selection in oil & gas exploration & production, as well as a lack of oil & gas storage & transportation and coal, were beneficial. We view OPEC's announcement to curtail production as a big strategy change not to be underestimated. It shows the lack of profitability globally in the energy sector. We still believe \$70 per barrel is required to support reinvestment in the business. We continue to focus on fundamentals and have positioned the portfolio for a turnaround in the commodity. Fund positioning reflects our opinion of the sub-sectors with the best upside potential.



Cumulative	performance*	

in %	YTD	1 month	1 year	3 years	5 years
Fund	23.02	8.28	23.02	-30.36	-19.81
Index	26.56	3.64	26.56	-13.62	3.93

Calendar year performance*

in %	2012	2013	2014	2015	2016
Fund	-6.06	22.58	-17.91	-31.04	23.02
Index	1.87	18.12	-11.60	-22.80	26.56

Standardised rolling 12 month performance**

	31.12.11	31.12.12	31.12.13	31.12.14	31.12.15
in %	31.12.12	31.12.13	31.12.14	31.12.15	31.12.16
Fund	-6.06	22.58	-17.91	-31.04	23.02

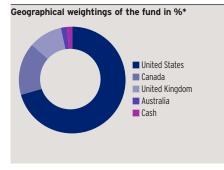
The standardised past performance information is updated on a quarterly basis. Should you require upto-date past performance information this is available on our website www.invescoeurope.com or by contacting us.

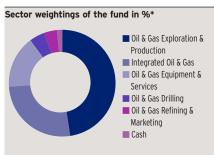
Past performance is not a guide to future returns. The performance shown does not take account of the commissions and costs incurred on the issue and redemption of units.

Invesco Energy Fund C (EUR Hgd)-Acc Shares

31 December 2016

Issuers and active weights* (total holdings: 34					
Top 10 issuers	%	Top 10 positive	+	Top 10 negative	-
Suncor Energy Inc	5.1	Noble Energy Inc	4.0	Exxon Mobil Corp	12.9
Noble Energy Inc	4.6	Devon Energy Corp	3.7	Royal Dutch Shell PLC	5.3
Devon Energy Corp	4.6	Whiting Petroleum Corp	3.7	Chevron Corp	4.9
Canadian Natural Resources Ltd	4.2	PrairieSky Royalty Ltd	3.5	TOTAL SA	4.7
BP PLC	4.2	Helmerich & Payne Inc	3.0	ConocoPhillips	2.5
Chevron Corp	4.2	Apache Corp	2.9	Eni SpA	1.7
Royal Dutch Shell PLC	4.0	Core Laboratories NV	2.9	Enbridge Inc	1.6
Apache Corp	3.9	Suncor Energy Inc	2.8	Kinder Morgan Inc/DE	1.6
EOG Resources Inc	3.8	Hess Corp	2.8	TransCanada Corp	1.6
Whiting Petroleum Corp	3.7	Canadian Natural Resources Ltd	2.8	Valero Energy Corp	1.3





NAV and fees
Current NAV EUR 10.85
12 month price high EUR 11.31 (14/12/2016)
12 month price low EUR 7.07 (20/01/2016)
Minimum investment ¹ EUR 800,000
Entry charge Up to 5.00%
Annual management fee 1.0%
Ongoing charges 1.43% (31/08/2015)

Geographical weightings*		Sector weightings*			
in %	Fund	Index	in %	Fund	Index
United States	70.5	61.3	Oil & Gas Exploration &	47.6	20.9
Canada	15.9	11.5	Production		
United Kingdom	10.2	14.3	Integrated Oil & Gas	26.4	52.7
Australia	1.8	1.8	Oil & Gas Equipment & Services	15.9	10.0
Spain	0.0	0.7		16	Λ 2
Finland	0.0	0.2	Oil & Gas Drilling	4.6	0.3
France	0.0	5.0	Oil & Gas Refining & Marketing	3.9	6.0
Austria	0.0	0.2	Oil & Gas Storage &	0.0	9.9
Others	0.0	5.1	Transportation	0.0	,,,
Cash	1.6	0.0	Coal & Consumable Fuels	0.0	0.2
			Cash	1.6	0.0
Financial characte	eristics*				
Average weighted marke	et capitalisat	ion		EUR 53	.26 bn
Median market capitalisa	ation			EUR 18	36 bn

Invesco Energy Fund

C (EUR Hgd)-Acc Shares

31 December 2016

Risk Warnings

The value of investments and any income will fluctuate (this may partly be the result of exchange rate fluctuations) and investors may not get back the full amount invested. As this fund is invested in a particular sector, you should be prepared to accept greater fluctuations of the value of the fund than for a fund with a broader investment mandate. The risks described herein are the fund specific material risks. For more information please consult the current fund and share class specific Key Investor Information Document (KIID) and for a complete set of risks the current prospectus.

Important Information

¹The minimum investment amounts are: USD 1,000,000 / EUR 800,000 / GBP 600,000 / CHF 1,000,000 / SEK 7,000,000. Please contact us or refer to the most up to date Prospectus for details of minimum investment amounts in other currencies.

This share class may not be registered in all countries and dissemination is subject to prior verification of registration status.

This marketing document is exclusively for use by Professional Clients and Financial Advisers in Continental Europe and Qualified Investors in Switzerland. This document is not for consumer use, please do not redistribute. Data as at 31 December 2016, unless otherwise stated. This marketing document is not subject to regulatory requirements that ensure impartiality of investment recommendations and investment strategy recommendations. Therefore, the prohibition of trading before the release of investment recommendations and investment strategy recommendations does not apply.

Past performance is not a guide to future returns. Where Invesco has expressed views and opinions, these may change. If investors are unsure if this product is suitable for them, they should seek advice from a financial adviser. The distribution and the offering of the fund or its share classes in certain jurisdictions may be restricted by law. Persons into whose possession this document may come are required to inform themselves about and to comply with any relevant restrictions. This does not constitute an offer or solicitation by anyone in any jurisdiction in which such an offer is not authorised or to any person to whom it is unlawful to make such an offer or solicitation. Persons interested in acquiring the fund should inform themselves as to (i) the legal requirements in the countries of their nationality, residence, ordinary residence or domicile; (ii) any foreign exchange controls and (iii) any relevant tax consequences. As with all investments, there are associated risks. This document is by way of information only. Asset management services are provided by Invesco in accordance with appropriate local legislation and regulations. The fund is available only in jurisdictions where its promotion and sale is permitted. Forecasts are not reliable indicators of future performance. The forecasts and market outlook presented in this material reflect subjective judgments and assumptions of the investment manager or its delegate and unexpected events may occur. There can be no assurance that developments will transpire as forecasted in this presentation. Where securities are mentioned in this document they do not necessarily represent a specific portfolio holding and do not constitute a recommendation to purchase, hold or sell. The ongoing charges figure is based on annualised expenses for the period ending 31/08/2015. This figure may vary from year to year. It excludes portfolio transaction costs except in the case of an entry or exit charge paid by the Fund when buying or selling shares/units in another fund. Subscriptions of shares are only accepted on the basis of the most up to date legal offering documents. The legal offering documents (fund & share class specific Key Investor Information Document, prospectus, annual and semi-annual reports, articles and trustee deed) are available free of charge with your local Invesco representative or on our website www.invescoeurope.com.

© 2016 Morningstar. All rights reserved. The information contained herein: (1) is proprietary to Morningstar and/or its content providers; (2) may not be copied or distributed; and (3) is not warranted to be accurate, complete or timely. Neither Morningstar nor its content providers are responsible for any damages or losses arising from any use of this information.

Additional information for Germany, Austria and Switzerland: This document is issued in Germany by Invesco Asset Management Deutschland GmbH. This document is issued in Austria by Invesco Asset Management Österreich GmbH and in Switzerland by Invesco Asset Management (Schweiz) AG. The legal offering documents are available free of charge from the issuer of this document: Invesco Asset Management Deutschland GmbH, An der Welle 5, D - 60322 Frankfurt am Main; Invesco Asset Management Österreich - Zweigniederlassung der Invesco Asset Management Deutschland GmbH, Rotenturmstrasse 16 - 18, 1010 Vienna as well as at Erste Bank der oesterreichischen Sparkassen AG, Graben 21, A-1010 Vienna acting as paying agent for funds registered for sale in Austria and Invesco Asset Management (Schweiz) AG, Talacker 34, CH-8001 Zürich, who acts as representative for the funds distributed in Switzerland. Paying agent for the funds distributed in Switzerland: BNP PARIBAS SECURITIES SERVICES, Paris, succursale de Zurich, Selnaustrasse 16; CH - 8002 Zürich. The fund is domiciled in Luxembourg.

Additional information for Financial Intermediaries in the United States: This material is intended for distributors, platforms, financial advisors and investment managers located in the United States in relation to their activities with offshore clients only. It must not be redistributed to end investors. This document is neither intended for US Persons, nor US residents. This fund must not be marketed on the US soil. This fund is registered for distribution in a limited number of countries, and should an activity create additional obligations (such as a local registration for sale or tax notification) for Invesco, you shall seek the prior formal approval of Invesco before undertaking such activity. Any marketing material you create on the fund for end investors shall also be expressly approved by Invesco. Issued in the US by Invesco Distributors, Inc., 11 Greenway Plaza, Suite 1000, Houston, Texas 77046. Invesco Distributors is the appointed US sub-distributor of the Invesco Funds, SICAV.