

Summary of fund objective

The Fund aims to provide long-term capital growth by investing at least 70% of its total assets (without taking into account ancillary liquid assets) in an international portfolio of energy stocks, which include major oil companies, energy services, natural gas infrastructure companies and oil and gas exploration and production companies, as well as companies developing alternative energy sources. For the full objectives and investment policy please consult the current prospectus.

Key facts



Norman MacDonald Toronto Managed fund since July 2014

Share class launch 31 July 2008

Original fund launch ¹ 01 February 2001

Legal status

Luxembourg SICAV with UCITS status

Share class currency

Share class type

Accumulation

Fund size EUR 146.95 mn

Reference index MSCI World Energy ND

Bloomberg code INVENAH LX

ISIN code

LU0367024519

Settlement date Trade Date + 3 Days

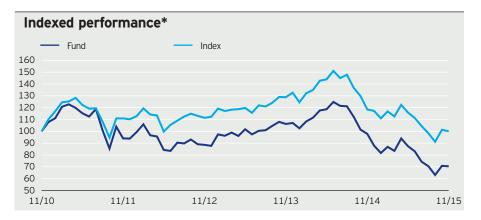
Invesco Energy FundA (EUR Hgd)-Acc Shares

30 November 2015

This marketing document is exclusively for use by Qualified Investors in Switzerland and Professional Clients in Continental European countries where this specific fund's share class is registered for sale. This document is not for consumer use, please do not redistribute.

Quarterly fund commentary

With weakening commodity prices, increasing signs of vulnerability among emerging markets and deterioration in the high yield bond market, stock market volatility spiked during the quarter and the US Federal Reserve chose not to increase interest rates. While no sector was a safe haven, the energy sector was among the worst performers with double digit losses overall. The fund underperformed its benchmark, the MSCI World Energy Index. Key relative detractors included security selection and overweight exposure in oil & gas exploration & production and oil & gas drilling, as well as an underweight exposure in integrated oil & gas. A lack of exposure in oil & gas refining & marketing and coal contributed positively to relative performance. Additionally, a minor allocation to cash was also beneficial given losses in equities. Capital expenditure budgets have been approximately 20-30% lower for 2015, on average. This decline will, in our view, equate to eventual production declines. However, it may take some time before we see a stabilization or decline in production growth. We continue to strengthen the fund's exposure to holdings that we believe are well positioned for any market recovery.



in %	YTD	1 month	1 year	3 years	5 years
Fund	-19.82	-0.52	-28.00	-20.48	-29.54
Index	-14.62	-1.16	-15.51	-10.15	0.12

Calendar year performance*

in %	2010	2011	2012	2013	2014
Fund	10.80	-12.88	-6.57	22.03	-17.91
Index	11.88	0.17	1.87	18.12	-11.60

Standardised rolling 12 month performance**

	30.09.10	30.09.11	30.09.12	30.09.13	30.09.14
in %	30.09.11	30.09.12	30.09.13	30.09.14	30.09.15
Fund	-4.91	8.94	12.39	7.30	-43.78

The standardised past performance information is updated on a quarterly basis. Should you require upto-date past performance information this is available on our website www.invescoeurope.com or by contacting us.

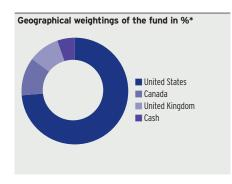
Past performance is not a guide to future returns. The performance shown does not take account of the commissions and costs incurred on the issue and redemption of units.

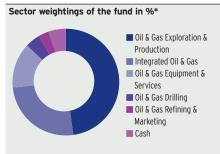
^{* (}Source: © 2015 Morningstar) Mid to mid, gross income re-invested to 30 November 2015 unless otherwise stated. The figures do not reflect the entry charge payable by individual investors. **Mid to mid, gross income re-invested to 30 September 2015. All performance data on this factsheet is in the currency of the share class, apart from the index performance which is shown in USD. Reference Index Source: Factset.

Invesco Energy Fund A (EUR Hgd)-Acc Shares

30 November 2015

Holdings and active weights* (total holdings: 33)					
Top 10 holdings	%	Top 10 positive	+	Top 10 negative	-
Occidental Petroleum	5.6	Royal Dutch ADR 'A'	4.0	Exxon Mobil	12.5
Apache	4.7	Apache	3.9	Total	4.9
Devon Energy	4.4	BP ADR	3.6	BP	4.9
Schlumberger	4.0	Devon Energy	3.6	Chevron	4.6
Royal Dutch ADR 'A'	4.0	Cobalt International Energy	3.0	Royal Dutch Shell 'A'	4.4
Canadian Natural Resources	3.8	Occidental Petroleum	2.9	ConocoPhillips	3.1
Suncor Energy	3.8	Weatherford International	2.8	Royal Dutch Shell 'B'	2.8
BP ADR	3.6	Concho Resources	2.8	BG	2.4
Noble Energy	3.5	Noble Energy	2.8	Kinder Morgan 'P'	2.0
EOG Resources	3.5	Core Laboratories	2.8	Eni	1.9





NAV and fees
Current NAV EUR 9.59
12 month price high EUR 12.79 (30/04/2015)
12 month price low EUR 8.43 (29/09/2015)
Minimum investment ² EUR 1,000
Entry charge Up to 5.00%
Annual management fee 1.5%
Ongoing charges 1.93% (31/08/2014)

Geographical weightings*			
in %	Fund	Index	
United States	73.7	62.7	
Canada	11.6	9.8	
United Kingdom	9.4	15.1	
Spain	0.0	0.6	
Finland	0.0	0.2	
France	0.0	5.2	
Austria	0.0	0.2	
Australia	0.0	1.6	
Others	0.0	4.7	
Cash	5.3	0.0	

Sector weightings*		
in %	Fund	Index
Oil & Gas Exploration & Production	47.8	19.1
Integrated Oil & Gas	25.6	52.6
Oil & Gas Equipment & Services	13.7	10.6
Oil & Gas Drilling	4.4	0.9
Oil & Gas Refining & Marketing	3.2	7.9
Oil & Gas Storage & Transportation	0.0	8.5
Coal & Consumable Fuels	0.0	0.3
Cash	5.3	0.0

Financial characteristics*	
Average weighted market capitalisation	EUR 46.28 bn
Median market capitalisation	EUR 13.68 bn

Source: *Invesco -2-

Invesco Energy FundA (EUR Hgd)-Acc Shares

30 November 2015

Risk Warnings

The value of investments and any income will fluctuate (this may partly be the result of exchange rate fluctuations) and investors may not get back the full amount invested. As this fund is invested in a particular sector, you should be prepared to accept greater fluctuations of the value of the fund than for a fund with a broader investment mandate. The risks described herein are the fund specific material risks. For more information please consult the current fund and share class specific Key Investor Information Document (KIID) and for a complete set of risks the current prospectus. If you are unsure of any of these risks please contact your advisor.

Important Information

¹The original fund launch date in this factsheet is identical with the fund launch date on the KIID.

²The minimum investment amounts are: USD 1,500 / EUR 1,000 / GBP 1,000 / CHF 1,500 / SEK 10,000.

Please contact us or refer to the most up to date Prospectus for details of minimum investment amounts in other currencies.

This share class may not be registered in all countries and dissemination is subject to prior verification of registration status.

This marketing document is exclusively for use by Professional Clients and Financial Advisers in Continental Europe and Qualified Investors in Switzerland. This document is not for consumer use, please do not redistribute. Data as at 30 November 2015, unless otherwise stated. It is not subject to German regulatory requirements that ensure impartiality of financial analysis. Therefore, the prohibition of trading before the release of financial analysis does not apply.

Past performance is not a guide to future returns. Where Invesco has expressed views and opinions, these may change. If investors are unsure if this product is suitable for them, they should seek advice from a financial adviser. The 12 month high/low price figure calculation is taking the complete last 12 months into account including non-pricing days. The first day of the calculation period might be a nonpricing day with the highest or lowest valid price in the last 12 months. On non-pricing days, the price of the previous pricing-day is utilised to calculate the 12 month high/low price figure. The distribution and the offering of the fund or its share classes in certain jurisdictions may be restricted by law. Persons into whose possession this document may come are required to inform themselves about and to comply with any relevant restrictions. This does not constitute an offer or solicitation by anyone in any jurisdiction in which such an offer is not authorised or to any person to whom it is unlawful to make such an offer or solicitation. Persons interested in acquiring the fund should inform themselves as to (i) the legal requirements in the countries of their nationality, residence, ordinary residence or domicile; (ii) any foreign exchange controls and (iii) any relevant tax consequences. As with all investments, there are associated risks. This document is by way of information only. Asset management services are provided by Invesco in accordance with appropriate local legislation and regulations. The fund is available only in jurisdictions where its promotion and sale is permitted. Forecasts are not reliable indicators of future performance. The forecasts and market outlook presented in this material reflect subjective judgments and assumptions of the investment manager or its delegate and unexpected events may occur. There can be no assurance that developments will transpire as forecasted in this presentation. Where securities are mentioned in this document they do not necessarily represent a specific portfolio holding and do not constitute a recommendation to purchase, hold or sell. The ongoing charges figure is based on annualised expenses for the period ending 31/08/2014. This figure may vary from year to year. It excludes portfolio transaction costs except in the case of an entry or exit charge paid by the Fund when buying or selling shares/units in another fund. Please refer to the most up to date relevant fund and share class-specific Key Investor Information Document for more information on our funds. Further information on our products is available using the contact details shown. This document is issued in Germany by Invesco Asset Management Deutschland GmbH. This document is issued in Austria by Invesco Asset Management Österreich GmbH and in Switzerland by Invesco Asset Management (Schweiz) AG. Subscriptions of shares are only accepted on the basis of the most up to date legal offering documents. The legal offering documents (fund & share class specific Key Investor Information Document, prospectus, annual and semiannual reports, articles and trustee deed) are available free of charge from the issuers: Invesco Asset Management Deutschland GmbH, An der Welle 5, D - 60322 Frankfurt am Main; Invesco Asset Management Österreich GmbH, Rotenturmstrasse 16 - 18, A - 1010 Vienna as well as at Erste Bank der oesterreichischen Sparkassen AG, Graben 21, A-1010 Vienna acting as paying agent for funds registered for sale in Austria and Invesco Asset Management (Schweiz) AG, Talacker 34, CH-8001 Zürich, who acts as representative for the funds distributed in Switzerland. Paying agent for the funds distributed in Switzerland. Zurich, Selnaustrasse 16; CH - 8002 Zürich. The fund is domiciled in Luxembourg.

© 2015 Morningstar. All rights reserved. The information contained herein: (1) is proprietary to Morningstar and/or its content providers; (2) may not be copied or distributed; and (3) is not warranted to be accurate, complete or timely. Neither Morningstar nor its content providers are responsible for any damages or losses arising from any use of this information.