

Summary of fund objective

The Fund aims to achieve long-term capital growth from investment of at least 70% of its total assets in equity and equity related securities of companies in emerging European markets. For the full objectives and investment policy please consult the current prospectus.

Key facts



| Nicholas Mason Henley -on- Thames Managed fund since October 2013 |
|--|
| Share class launch 09 August 1999 |
| Original fund launch |
| 02 January 1991 |
| Legal status |
| Luxembourg SICAV with UCITS status |
| Share class currency USD |
| Share class type |
| Accumulation |
| Fund size USD 22.35 mn |
| Reference index MSCI EM Eastern Europe Index-ND |
| Bloomberg code INVPGEI LX |
| ISIN code LU0028120375 |
| Settlement date |
| Trade Date + 3 Days |
| Morningstar Rating™ ★ ★ ★ ★ |

Invesco Emerging Europe Equity Fund A-Acc Shares

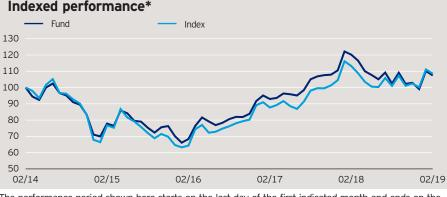
28 February 2019

This marketing document is exclusively for use by Qualified Investors in Switzerland, Professional Clients in Continental European countries as defined in the important information section and Professional Clients in Cyprus. This document is not for consumer use, please do not redistribute.

This document may also be used by financial intermediaries in the United States as defined in the important information section.

Quarterly fund commentary

Slowing global growth and a tightening in financial conditions amid continuing trade frictions between the US and China rattled world equity markets during the fourth quarter. Equity markets in emerging Europe were not immune to the broad sell-off although losses here were much smaller than those registered in developed markets. With energy prices falling sharply - Brent crude tumbled from US\$85 to US\$50 a barrel - Russia lost ground. However, Turkey advanced higher despite concerns that the economy could be heading into a technical recession. The fund is positioned to benefit from long-term growth opportunities in a region that we believe is undervalued by the market due to geopolitical tensions. We seek to hold stakes in companies that we believe are well-run and have market positions that should allow them to deliver a high level of return on invested capital. The fund's diversified approach is achieved by taking positions across the varied countries in the region as well as in sector positioning, which is spread across a broad variety of industries. Currently, we favour industrials, real estate and consumer-related stocks.



The performance period shown here starts on the last day of the first indicated month and ends on the last day of the last indicated month.

| Cumulative performance* | | | | | |
|-------------------------|-------|---------|--------|---------|---------|
| in % | YTD | 1 month | 1 year | 3 years | 5 years |
| Fund | 8.44 | -2.47 | -10.63 | 57.14 | 7.42 |
| Index | 8.42 | -2.28 | -4.09 | 68.83 | 8.58 |
| Quartile ranking | 3 | 4 | 1 | 1 | 1 |
| Absolute ranking | 26/37 | 34/37 | 10/37 | 7/36 | 5/36 |
| Mstar GIF OS Sector: Em | | uity | | | |

Calendar year performance*

| · · · · · · · · · · · · · · · · · · · | | | | | |
|---------------------------------------|--------|-------|-------|-------|--------|
| in % | 2014 | 2015 | 2016 | 2017 | 2018 |
| Fund | -34.74 | -1.32 | 30.79 | 20.47 | -10.37 |
| Index | -37.59 | -4.69 | 37.79 | 17.21 | -4.16 |

Standardised rolling 12 month performance*

| , | | | | |
|----------|--|--|---|--|
| 28.02.14 | 28.02.15 | 28.02.16 | 28.02.17 | 28.02.18 |
| 28.02.15 | 28.02.16 | 28.02.17 | 28.02.18 | 28.02.19 |
| -22.16 | -12.18 | 35.99 | 29.29 | -10.63 |
| -23.25 | -16.20 | 36.37 | 29.08 | -4.09 |
| | 28.02.14 28.02.15 -22.16 | 28.02.14 28.02.15 28.02.15 28.02.16 -22.16 -12.18 | 28.02.14 28.02.15 28.02.16 28.02.15 28.02.16 28.02.17 -22.16 -12.18 35.99 | 28.02.14 28.02.15 28.02.16 28.02.17 28.02.15 28.02.16 28.02.17 28.02.18 |

Past performance is not a guide to future returns. The performance shown does not take account of the commissions and costs incurred on the issue and redemption of units.

*Source: © 2019 Morningstar. Indexed performance: Performance of an investment of 100 in share class currency. Gross income re-invested to 28 February 2019 unless otherwise stated. The figures do not reflect the entry charge payable by individual investors. All performance data on this factsheet is in the currency of the share class. Reference Index Source: Factset. There is currently a discretionary cap of operating expenses at 0.10% in place. This figure forms part of the ongoing charge and may positively impact the performance of the Share Class.

Invesco Emerging Europe Equity Fund

A-Acc Shares

28 February 2019

Issuers and active weights*

| Top 10 issuers | % |
|----------------------------------|-----|
| LUKOIL PJSC | 9.9 |
| Sberbank of Russia PJSC | 8.4 |
| Novatek PJSC | 7.5 |
| Gazprom PJSC | 5.7 |
| MMC Norilsk Nickel PJSC | 5.2 |
| Tatneft PJSC | 4.4 |
| Rosneft Oil Co PJSC | 4.3 |
| Powszechny Zaklad Ubezpieczen SA | 4.3 |
| OTP Bank Nyrt | 4.1 |
| Alrosa PJSC | 2.8 |

6 Top 10 overweight

| | TOP TO OVELWEIGHT | т |
|---|----------------------------------|-----|
| 9 | Jeronimo Martins SGPS SA | 2.3 |
| 4 | Powszechny Zaklad Ubezpieczen SA | 2.0 |
| 5 | Gazprom Neft PJSC | 2.0 |
| 7 | TCS Group Holding PLC | 1.9 |
| 2 | Novatek PJSC | 1.9 |
| 4 | Warsaw Stock Exchange | 1.8 |
| 3 | Rosneft Oil Co PJSC | 1.8 |
| 3 | Mytilineos Holdings SA | 1.7 |
| 1 | KRUK SA | 1.6 |
| 8 | Globaltrans Investment PLC | 1.6 |

Geographical weightings*

| in % | Fund | Index |
|-------------|------|-------|
| Russia | 68.2 | 69.6 |
| Poland | 10.4 | 21.5 |
| Hungary | 4.1 | 5.8 |
| Greece | 3.4 | 0.0 |
| Portugal | 2.3 | 0.0 |
| Netherlands | 2.3 | 0.0 |
| Kazakhstan | 2.0 | 0.0 |
| Turkey | 1.8 | 0.0 |
| Others | 4.7 | 3.1 |
| Cash | 0.9 | 0.0 |

(total holdings: 44)

| Top 10 underweight | - |
|--|-----|
| LUKOIL PJSC | 4.4 |
| Sberbank of Russia PJSC | 3.6 |
| Gazprom PJSC | 3.4 |
| Powszechna Kasa Oszczednosci Bank Polski SA | 3.1 |
| Polski Koncern Naftowy ORLEN SA | 2.8 |
| Tatneft PJSC | 1.9 |
| Magnit PJSC | 1.8 |
| Bank Polska Kasa Opieki SA | 1.8 |
| MOL Hungarian Oil & Gas PLC | 1.5 |
| CEZ AS | 1.4 |

Sector weightings*

| dex | in % | Fund | Index |
|-----|------------------------|------|-------|
| 9.6 | Energy | 39.3 | 46.8 |
| L.5 | Financials | 24.3 | 28.5 |
| 5.8 | Materials | 13.6 | 12.5 |
| 0.0 | Consumer Staples | 6.2 | 3.4 |
| 0.0 | Industrials | 5.2 | 0.0 |
| 0.0 | Communication Services | 4.4 | 3.5 |
| 0.0 | Consumer Discretionary | 3.9 | 1.5 |
| 0.0 | Real Estate | 2.0 | 0.0 |
| 3.1 | Others | 0.2 | 3.9 |
| 0.0 | Cash | 0.9 | 0.0 |
| | | | |

Financial characteristics*

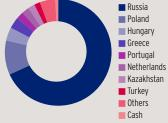
| Average weighted market capitalisation | USD 29.70 bn |
|--|--------------|
| Median market capitalisation | USD 4.15 bn |

+

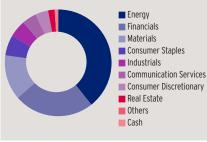
3 year characteristics**

| Alpha | -0.20 |
|---|---------|
| Beta | 0.87 |
| Correlation | 0.95 |
| Information ratio | -0.42 |
| Sharpe ratio | 0.90 |
| Tracking error in % | 5.67 |
| Volatility in % | 16.41 |
| For detailed information about the 3 year characteristics pleat http://assets.invescohub.com/invesco-eu/glossary.pdf. | ase see |

Geographical weightings of the fund in %*



Sector weightings of the fund in %*



NAV and fees

| Current NAV USD 11.44 |
|--|
| 12 month price high USD 12.82 (13/03/2018) |
| 12 month price low USD 10.39 (27/12/2018) |
| Minimum investment ¹ USD 1,500 |
| Entry charge Up to 5.00% |
| Annual management fee |

Ongoing charges ² 2.07%

Risk Warnings

The value of investments and any income will fluctuate (this may partly be the result of exchange rate fluctuations) and investors may not get back the full amount invested. The fund may invest directly in Russia, which can involve significant risks to capital. As a large portion of the fund is invested in less developed countries, you should be prepared to accept significantly large fluctuations in the value of the fund. The fund invests in a limited number of holdings and is less diversified. This may result in large fluctuations in the value of the fund.

Important Information

¹The minimum investment amounts are: USD 1,500 / EUR 1,000 / GBP 1,000 / CHF 1,500 / SEK 10,000. Please contact us or refer to the most up to date Prospectus for details of minimum investment amounts in other currencies. ²The ongoing charges figure is based on annualised expenses for the period ending August 2018. This figure may vary from year to year. It excludes portfolio transaction costs except in the case of an entry or exit charge paid by the Fund when buying or selling shares/units in another fund.

This marketing document is exclusively for use by Professional Clients in Continental Europe and Cyprus and Qualified Investors in Switzerland. This document is not for consumer use, please do not redistribute. For the purpose of the distribution of this document Continental Europe is defined as Austria, Belgium, Switzerland, Cyprus, Germany, Spain, Finland, France, Greece, Italy, Luxembourg, Netherlands, Norway, Sweden. Data as at 28 February 2019, unless otherwise stated. This document is marketing material and is not intended as a recommendation to invest in any particular asset class, security or strategy. Regulatory requirements that require impartiality of investment/investment strategy recommendations are therefore not applicable nor are any prohibitions to trade before publication. The information provided is for illustrative purposes only, it should not be relied upon as recommendations to buy or sell securities. By accepting this document, you consent to communicate with us in English, unless you inform us otherwise.

The performance data shown relates to a past period. Past performance is not a guide to future returns. Where individuals or the business have expressed opinions, they are based on current market conditions, they may differ from those of other investment professionals and are subject to change without notice and are not to be construed as investment advice. This marketing document is not an invitation to subscribe for shares in the fund and is by way of information only, it should not be considered financial advice. This does not constitute an offer or solicitation by anyone in any jurisdiction in which such an offer is not authorised or to any person to whom it is unlawful to make such an offer or solicitation. Persons interested in acquiring the fund should inform themselves as to (i) the legal requirements in the countries of their nationality, residence, ordinary residence or domicile; (ii) any foreign exchange controls and (iii) any relevant tax consequences. As with all investments, there are associated risks. This document is by way of information only. Asset management services are provided by Invesco in accordance with appropriate local legislation and regulations. The fund is available only in jurisdictions where its promotion and sale is permitted. Not all share classes of this fund may be available for public sale in all jurisdictions and not all share classes are the same nor do they necessarily suit every investor. Fee structure and minimum investment levels may vary dependent on share class chosen. Please check the most recent version of the fund prospectus in relation to the criteria for the individual share classes and contact your local Invesco office for full details of the fund registration status in your jurisdiction. Any scheme provided by the Cyprus regulatory system, for the protection of retail clients, does not apply to offshore investments. Compensation under any such scheme will not be available. The Invesco Emerging Europe Equity Fund is subject to the provisions of the European Directive 2009/65/EC. Forecasts are not reliable indicators of future performance. For more information on our funds, please refer to the most up to date relevant fund and share class-specific Key Investor Information Documents, the latest Annual or Interim Reports and the latest Prospectus, and constituent documents. This information is available in English using the contact details of the issuer and is without charge. Further information on our products is available using the contact details shown. Subscriptions of shares are only accepted on the basis of the most up to date legal offering documents. The legal offering documents (fund & share class specific Key Investor Information Document, prospectus, annual and semi-annual reports, articles and trustee deed) are available free of charge with your local Invesco representative or on our website www.invescoeurope.com.

© 2019 Morningstar. All rights reserved. The information contained herein: (1) is proprietary to Morningstar and/or its content providers; (2) may not be copied or distributed; and (3) is not warranted to be accurate, complete or timely. Neither Morningstar nor its content providers are responsible for any damages or losses arising from any use of this information.

Additional information for Financial Intermediaries in the United States: This document is intended for distribution to US financial intermediaries for informational purposes and in relation to their activities with offshore clients only. The Funds are not registered under any US securities law, and may not be offered or sold directly or indirectly in the US, its territories or possessions, nor to any US persons, citizens or residents. The Fund must not be marketed on US soil. This does not constitute a recommendation of any investment strategy or product for a particular investor. Investors should consult a financial professional before making any investment decisions. Issued in the US by Invesco Distributors, Inc., 11 Greenway Plaza, Suite 1000, Houston, Texas 77046, USA. Invesco Distributors, Inc. is the appointed US sub-distributor of the Invesco Funds, SICAV. All entities are indirect, wholly owned subsidiaries of Invesco Ltd.

28 February 2019

Important Information

Additional information for Austria: Issued in Austria by Invesco Asset Management Österreich - Zweigniederlassung der Invesco Asset Management Deutschland GmbH, Rotenturmstrasse 16 - 18, 1010 Vienna as well as at Erste Bank der oesterreichischen Sparkassen AG, Graben 21, A-1010 Vienna acting as paying agent for funds registered for sale in Austria.

Additional information for Belgium: Issued in Belgium by Invesco Asset Management S.A. Belgian Branch (France), situé Avenue Louise 235, 1050 Bruxelles, Belgium, www.invesco.be.

Additional information for Cyprus: Issued in Cyprus by Invesco Asset Management S.A. 18, rue de Londres, F-75009 Paris. Authorised and regulated by the Autorité des marchés financiers in France.

Additional information for Finland: Issued in Finland by Invesco Asset Management S.A., 16-18 rue de Londres, 75009 Paris, France.

Additional information for France: Issued in France by Invesco Asset Management S.A., 16-18 rue de Londres, 75009 Paris, France.

Additional information for Germany: Issued in Germany by Invesco Asset Management Deutschland GmbH, An der Welle 5, 60322 Frankfurt am Main, Germany.

Additional information for Greece: Issued in Greece by Invesco Asset Management S.A., 16-18 rue de Londres, 75009 Paris, France.

Additional information for Italy: Issued in Italy by Invesco Asset Management S.A, Sede Secondaria, Via Bocchetto 6, 20123 Milan, Italy.

Additional information for Luxembourg: Issued in Luxembourg by Invesco Asset Management SA, 16-18 rue de Londres, 75009 Paris, France.

Additional information for Netherlands: Issued in Netherlands by Invesco Asset Management S.A. Dutch Branch, Vinoly Building, Claude Debussylaan 26, 1082 MD Amsterdam, The Netherlands, www.invesco.nl.

Additional information for Norway: Issued in Norway by Invesco Asset Management S.A., 16-18 rue de Londres, 75009 Paris, France.

Additional information for Spain: Issued in Spain by Invesco Asset Management S.A., Sucursal en España, C/ Goya 6 - 3°, 28001 Madrid, Spain.

Additional information for Sweden: Issued in Sweden by Invesco Asset Management SA (France) Swedish Filial, c/o Convendum, Jakobsbergsgatan 16, Box 16404, SE-111 43 Stockholm.

Additional information for Switzerland: Issued in Switzerland by Invesco Asset Management (Schweiz) AG, Talacker 34, CH-8001 Zurich, who acts as representative for the funds distributed in Switzerland. Paying agent for the funds distributed in Switzerland: BNP PARIBAS SECURITIES SERVICES, Paris, succursale de Zurich, Selnaustrasse 16, CH-8002 Zurich. The legal offering documents are available free of charge at our website and local language from the issuer of this document. The fund is domiciled in Luxembourg.