

Summary of fund objective

The Fund aims to achieve long-term capital growth from investment of at least 70% of its total assets in equity and equity related securities of companies in emerging European markets. For the full objectives and investment policy please consult the current prospectus.

Key facts



Nicholas Mason Henley -on- Thames Managed fund since October 2013

Share class launch
02 January 1991
Original fund launch
02 January 1991
Legal status
Luxembourg SICAV with UCITS status

Share class currency USD

Share class type
Accumulation
Fund size

USD 24.28 mn
Reference index

MSCI EM Eastern Europe Index-ND **Bloomberg code**

INVPGEC LX
ISIN code
LU0100598522

Settlement date Trade Date + 3 Days

Morningstar Rating™ ★★★★

Invesco Emerging Europe Equity Fund C-Acc Shares

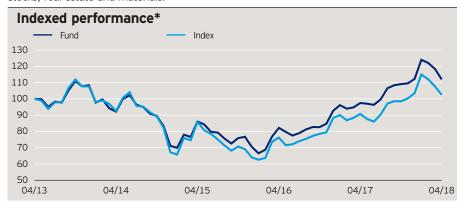
30 April 2018

This marketing document is exclusively for use by Qualified Investors in Switzerland, Professional Clients in Continental European countries as defined in the important information section and Professional Clients in Cyprus. This document is not for consumer use, please do not redistribute.

This document may also be used by financial intermediaries in the United States as defined in the important information section.

Quarterly fund commentary

Emerging European equity markets enjoyed a healthy start to the year amidst an encouraging macro backdrop – economies are in good shape and corporate earnings are showing signs of improvement. Although Russia attracted negative headlines as diplomatic ties with the West deteriorated, the country's equity market posted healthy gains as the economy is gradually recovering after a tough recession. While President Putin won his fourth term in office on 18 March, the Russian market was supported by interest rates that were cut again to 7.25% as the inflation rate fell to 2.2%. By contrast, markets in Poland, Turkey and Greece registered disappointing quarterly returns. The fund is positioned to benefit from long-term growth opportunities in a region that we believe is undervalued by the market due to geopolitical tensions. We seek to hold stakes in companies that we believe are well-run and have market positions that should allow them to deliver a high level of return on invested capital. The fund's diversified approach is achieved by taking positions across the varied countries in the region as well as in sector positioning, which is spread across a broad variety of industries. Currently, we favour industrials, consumer-related stocks, real estate and materials.



The performance period shown here starts on the last day of the first indicated month and ends on the last day of the last indicated month.

in %	YTD	1 month	1 year	3 years	5 years
Fund	-0.23	-5.46	14.87	30.02	11.97
Index	-0.92	-4.81	12.94	19.32	2.49
Calendar year	performance*	2014	2015	2016	2017
Fund	3.85	-34.41	-0.74	31.31	21.11
runu			-4 69	37 79	4704

		,,,,,,,,,,,,,,,,,,,,,,,,,,,,,,,,,,,,,,,			
	30.04.13	30.04.14	30.04.15	30.04.16	30.04.17
in %	30.04.14	30.04.15	30.04.16	30.04.17	30.04.18
Fund	-7.86	-6.54	-4.56	18.60	14.87
Index	-7.46	-7.18	-11.25	19.04	12.94

Past performance is not a guide to future returns. The performance shown does not take account of the commissions and costs incurred on the issue and redemption of units.

^{*}Source: © 2018 Morningstar. Indexed performance: Performance of an investment of 100 in share class currency. Gross income re-invested to 30 April 2018 unless otherwise stated. The figures do not reflect the entry charge payable by individual investors. All performance data on this factsheet is in the currency of the share class. Reference Index Source: Factset. There is currently a discretionary cap of operating expenses at a maximum of 0.10% in place. This figure forms part of the ongoing charge and may positively impact the performance of the Share Class.

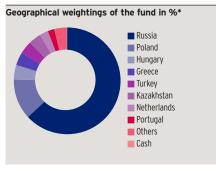
Invesco Emerging Europe Equity Fund

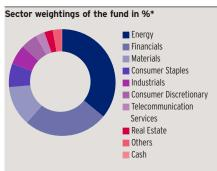
C-Acc Shares

30 April 2018

Issuers and active weights* (total holdings: 45)					
Top 10 issuers	%	Top 10 positive	+	Top 10 negative	-
LUKOIL PJSC	9.9	KRUK SA	2.7	Sberbank of Russia PJSC	5.7
Sberbank of Russia PJSC	8.3	Novatek PJSC	2.5	Powszechna Kasa Oszczednosci	4.0
Novatek PJSC	6.6	Gazprom Neft PJSC	2.3	Bank Polski SA	
Gazprom PJSC	4.9	X5 Retail Group NV	2.2	Gazprom PJSC	4.0
Powszechny Zaklad Ubezpieczen SA	4.6	TCS Group Holding PLC	2.2	Polski Koncern Naftowy ORLEN SA	2.8
Tatneft PJSC	3.9	Motor Oil Hellas Corinth Refineries	2.1	Magnit PJSC	2.4
MMC Norilsk Nickel PJSC	3.7	SA		Surgutneftegas OJSC	2.4
OTP Bank Nyrt	3.3	Powszechny Zaklad Ubezpieczen SA	2.0	Tatneft PJSC	2.0
Rosneft Oil Co PJSC	3.0	Jeronimo Martins SGPS SA	2.0	Bank Polska Kasa Opieki SA	1.9
Mobile TeleSystems PJSC	2.8	KAZ Minerals PLC	1.9	VTB Bank PJSC	1.6
,		Nostrum Oil & Gas PLC	1.9	MOL Hungarian Oil & Gas PLC	1.5

Average weighted market capitalisation





NAV and fees	3
Current NAV USD 12.82	
12 month price h i USD 14.35 (25/0)	
12 month price lo USD 10.63 (21/06	
Minimum investm USD 1,000,000	nent ¹
Entry charge Up to 5.00%	
Annual managem	ent fee
Ongoing charges 1.62% (estimated	31/08/2017)

Geographical weightings*			Sector weightings*			
in %	Fund	Index	in %	Fund	Index	
Russia	63.2	65.9	Energy	36.0	40.3	
Poland	12.2	24.2	Financials	25.5	34.2	
Hungary	4.4	6.3	Materials	12.1	11.4	
Greece	4.0	0.0	Consumer Staples	7.1	2.9	
Turkey	3.9	0.0	Industrials	6.0	0.0	
Kazakhstan	3.8	0.0	Consumer Discretionary	5.0	2.6	
Netherlands	2.6	0.0	Telecommunication	2.8	2.9	
Portugal	2.0	0.0	Services			
Others	3.8	3.6	Real Estate	2.5	0.0	
Cash	0.2	0.0	Others	2.7	5.7	
			Cash	0.2	0.0	

Median market capitalisation	USD 4.16 bn			
3 year characteristics**				
Alpha	3.91			
Beta	0.82			
Correlation	0.92			
Information ratio	0.41			
Sharpe ratio	0.53			
Tracking error in %	7.04			
Volatility in % For detailed information about the 3 year characteristics pla	15.93			

For detailed information about the 3 year characteristics please see http://www.invescoeurope.com/CE/Glossary.pdf.

USD 25.70 bn

Invesco Emerging Europe Equity Fund

C-Acc Shares

30 April 2018

Risk Warnings

The value of investments and any income will fluctuate (this may partly be the result of exchange rate fluctuations) and investors may not get back the full amount invested. The Fund may invest directly in Russia, which can involve significant risks to capital. As a large portion of the fund is invested in less developed countries, you should be prepared to accept significantly large fluctuations of the value of the fund. The fund invests in a limited number of holdings and is less diversified, and therefore this may result in large fluctuations of the value of the fund.

Important Information

¹The minimum investment amounts are: USD 1,000,000 / EUR 800,000 / GBP 600,000 / CHF 1,000,000 / SEK 7,000,000. Please contact us or refer to the most up to date Prospectus for details of minimum investment amounts in other currencies.

This marketing document is exclusively for use by Professional Clients in Continental Europe and Cyprus and Qualified Investors in Switzerland. This document is not for consumer use, please do not redistribute. For the purpose of the distribution of this document Continental Europe is defined as Austria, Switzerland, Germany, Spain, Finland, France, Italy, Luxembourg, Netherlands, Norway, Sweden. Data as at 30 April 2018, unless otherwise stated. This document is marketing material and is not intended as a recommendation to invest in any particular asset class, security or strategy. Regulatory requirements that require impartiality of investment/investment strategy recommendations are therefore not applicable nor are any prohibitions to trade before publication. The information provided is for illustrative purposes only, it should not be relied upon as recommendations to buy or sell securities. By accepting this document, you consent to communicate with us in English, unless you inform us otherwise.

The performance data shown relates to a past period. Past performance is not a guide to future returns. Where individuals or the business have expressed opinions, they are based on current market conditions, they may differ from those of other investment professionals and are subject to change without notice and are not to be construed as investment advice. This marketing document is not an invitation to subscribe for shares in the fund and is by way of information only, it should not be considered financial advice. This does not constitute an offer or solicitation by anyone in any jurisdiction in which such an offer is not authorised or to any person to whom it is unlawful to make such an offer or solicitation. Persons interested in acquiring the fund should inform themselves as to (i) the legal requirements in the countries of their nationality, residence, ordinary residence or domicile; (ii) any foreign exchange controls and (iii) any relevant tax consequences. As with all investments, there are associated risks. This document is by way of information only. Asset management services are provided by Invesco in accordance with appropriate local legislation and regulations. The fund is available only in jurisdictions where its promotion and sale is permitted. Not all share classes of this fund may be available for public sale in all jurisdictions and not all share classes are the same nor do they necessarily suit every investor. Fee structure and minimum investment levels may vary dependent on share class chosen. Please check the most recent version of the fund prospectus in relation to the criteria for the individual share classes and contact your local Invesco office for full details of the fund registration status in your jurisdiction. Any scheme provided by the Cyprus regulatory system, for the protection of retails clients, does not apply to offshore investments. Compensation under any such scheme will not be available. The Invesco Emerging Europe Equity Fund is subject to the provisions of the European Directive 2009/65/EC. Forecasts are not reliable indicators of future performance. As a result of the introduction of a material change in the fee structure, the ongoing charges figure is estimated based on the expected total of charges. This figure may vary from year to year. It excludes portfolio transaction costs except in the case of an entry or exit charge paid by the Fund when buying or selling shares/units in another fund. For more information on our funds, please refer to the most up to date relevant fund and share class-specific Key Investor Information Documents, the latest Annual or Interim Reports and the latest Prospectus, and constituent documents. This information is available using the contact details of the issuer and is without charge. Further information on our products is available using the contact details shown. Subscriptions of shares are only accepted on the basis of the most up to date legal offering documents. The legal offering documents (fund & share class specific Key Investor Information Document, prospectus, annual and semi-annual reports, articles and trustee deed) are available free of charge with your local Invesco representative or on our website www.invescoeurope.com.

© 2018 Morningstar. All rights reserved. The information contained herein: (1) is proprietary to Morningstar and/or its content providers; (2) may not be copied or distributed; and (3) is not warranted to be accurate, complete or timely. Neither Morningstar nor its content providers are responsible for any damages or losses arising from any use of this information.

Additional information for Financial Intermediaries in the United States: This document is intended for distribution to US financial intermediaries for informational purposes and in relation to their activities with offshore clients only. The Funds are not registered under any US securities law, and may not be offered or sold directly or indirectly in the US, its territories or possessions, nor to any US persons, citizens or residents. The Fund must not be marketed on US soil. This does not constitute a recommendation of any investment strategy or product for a particular investor. Investors should consult a financial professional before making any investment decisions. Issued in the US by Invesco Distributors, Inc., 11 Greenway Plaza, Suite 1000, Houston, Texas 77046, USA. Invesco Distributors, Inc. is the appointed US sub-distributor of the Invesco Funds, SICAV or Invesco Fund Series 1-6. All entities are indirect, wholly owned subsidiaries of Invesco Ltd.

Invesco Emerging Europe Equity Fund

C-Acc Shares

30 April 2018

Important Information

Additional information for Austria: Issued in Austria by Invesco Asset Management Österreich - Zweigniederlassung der Invesco Asset Management Deutschland GmbH. The legal offering documents are available free of charge from the issuer of this document: Invesco Asset Management Österreich - Zweigniederlassung der Invesco Asset Management Deutschland GmbH, Rotenturmstrasse 16 - 18, 1010 Vienna as well as at Erste Bank der oesterreichischen Sparkassen AG, Graben 21, A-1010 Vienna acting as paying agent for funds registered for sale in Austria.

Additional information for Cyprus: Issued in Cyprus by Invesco Asset Management S.A. 18, rue de Londres, F-75009 Paris. Authorised and regulated by the Autorité des marchés financiers in France.

Additional information for Finland: Issued in Finland by Invesco Asset Management S.A., 16-18 rue de Londres, 75009 Paris, France.

Additional information for France: Issued in France by Invesco Asset Management S.A., 16-18 rue de Londres, 75009 Paris, France.

Additional information for Germany: Issued in Germany by Invesco Asset Management Deutschland GmbH. The legal offering documents are available free of charge from the issuer of this document: Invesco Asset Management Deutschland GmbH, An der Welle 5, D - 60322 Frankfurt am Main.

Additional information for Italy: Issued in Italy by Invesco Asset Management SA, Sede Secondaria, Via Bocchetto 6, 20123 Milan, Italy. The fund is registered in Italy for professional investors only and not for public distribution.

Additional information for Luxembourg: Issued in Luxembourg by Invesco Asset Management SA, 16-18 rue de Londres, 75009 Paris, France.

Additional information for the Netherlands: Issued in the Netherlands by Invesco Asset Management S.A. Dutch Branch, Vinoly Building, Claude Debussylaan 26, 1082 MD Amsterdam, The Netherlands, www.invesco.nl.

Additional information for Norway: Issued in Norway by Invesco Asset Management S.A., 16-18 rue de Londres, 75009 Paris, France.

Additional information for Spain: Issued in Spain by Invesco Asset Management S.A., Sucursal en España, C/ Goya 6 - 3°, 28001 Madrid, Spain.

Additional information for Sweden: Issued in Sweden by Invesco Asset Management S.A. Swedish Filial (France), Stureplan 4c, 4th floor, Stockholm 114 35, Sweden.

Additional information for Switzerland: Issued in Switzerland by Invesco Asset Management (Schweiz) AG, Talacker 34, CH-8001 Zurich, who acts as representative for the funds distributed in Switzerland. Paying agent for the funds distributed in Switzerland: BNP PARIBAS SECURITIES SERVICES, Paris, succursale de Zurich, Selnaustrasse 16, CH-8002 Zurich. The legal offering documents are available free of charge at our website and local language from the issuer of this document. The fund is domiciled in Luxembourg.