

Summary of fund objective

The objective of this Fund is to achieve long-term capital growth by investing in equity or equity-related securities of companies with exposure to China. For the full objectives and investment policy please consult the current prospectus.

Key facts



Mike Shiao Hong Kong Managed fund since December 2011

Share class launch 15 December 2011

Original fund launch 15 December 2011

Legal status

Luxembourg SICAV with UCITS status

Share class currency USD

Share class type Accumulation

Fund size USD 108.46 mn

Reference index MSCI China 10/40 ND

Bloomberg code INVCFFC I X

ISIN code LU0717748999

Settlement date Trade Date + 3 Days

Morningstar Rating™ ****

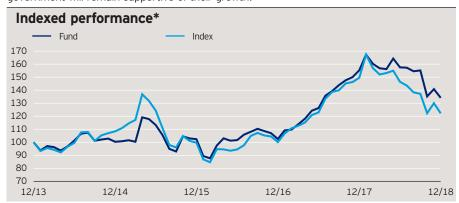
Invesco China Focus Equity Fund C-Acc Shares

31 December 2018

This marketing document is exclusively for use by Qualified Investors in Switzerland and Professional Clients in Continental European countries as defined in the important information section. This document is not for consumer use, please do not redistribute. This document may also be used by financial intermediaries in the United States as defined in the important information section.

Quarterly fund commentary

Chinese equities finished the fourth quarter lower. The domestic economy remained stable with real GDP growth rate set to achieve the central government's target of around 6.5%. Consumption and services growth continued to show resilience, supported by healthy household income growth. There were however signs of moderation in recent months. For example, the official manufacturing PMI, a gauge for measuring the health of the country's manufacturing sector, fell below its expansion threshold, suggesting a moderation in domestic demand and a dip in external sentiment. However, the government has taken some positive support measures including cuts in banks' reserve requirements, a lowering of some taxes, and an increase in infrastructure spending to stabilize near-term economic growth. Meanwhile, Sino-US trade relations took a step forward in the fourth guarter following high-level bilateral talks. In terms of sector performance, real estate led market gains on expectations of a possible relaxation of property tightening policies. The utilities sector also proved favourable on improved earnings and domestic growth catalysts. By way of investment strategy, our bottom-up approach to stock selection focuses on companies with sustainable leadership and competitive advantage. This has led to higher exposure towards consumer sectors where we have found better opportunities and believe the government will remain supportive of their growth.



The performance period shown here starts on the last day of the first indicated month and ends on the

Cumulative performance*					
in %	YTD	1 month	1 year	3 years	5 years
Fund	-13.63	-4.76	-13.63	31.03	34.12
Index	-18.25	-5.98	-18.25	22.59	22.22
Calendar year peri	formance*				
in %	2014	2015	2016	2017	2018
Fund	0.38	1.97	0.12	51.52	-13.63
Index	8.38	-8.01	0.43	49.33	-18.25
Standardised rolling	ng 12 month	performar	nce*		
	31.12.13	31.12.14	31.12.15	31.12.16	31.12.17
in %	31.12.14	31.12.15	31.12.16	31.12.17	31.12.18
Fund	0.38	1.97	0.12	51.52	-13.63
Index	8.38	-8.01	0.43	49.33	-18.25

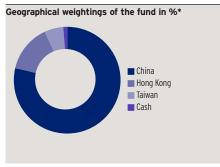
the commissions and costs incurred on the issue and redemption of units.

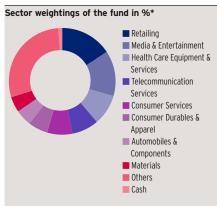
Invesco China Focus Equity Fund

C-Acc Shares

31 December 2018

Holdings and active weights* (total holdings: 43)					
Top 10 holdings	%	Top 10 positive	+	Top 10 negative	-
Alibaba	9.2 Shandong Weigao Medical Polymer	4.2	China Construction Bank	6.2	
China Mobile	8.1	'H'		Tencent	6.1
Shandong Weigao Medical Polymer	4.4	4.4 Weibo	3.5	Industrial and Commercial Bank of	3.9
'H'	China Mobile	3.5	China 'H'		
Weibo	3.8	Minth	3.1	Ping An Insurance	3.6
Sinopharm Co. H Shares	3.5	Sinopharm Co. H Shares	3.1	Baidu ADR	3.5
Autohome	3.3	Asia Cement (China)	3.0	Bank of China	2.7
Minth	3.1	Autohome	2.9	CNOOC	2.2
Asia Cement (China)	3.0	YY	2.5	NetEase ADR	1.4
Ctrip ADR	2.9	Hengan International	2.4	China Petroleum & Chemical 'H'	1.4
Hengan International	2.8	Mediatek	2.4	China Life Insurance	1.2





NAV and fees
Current NAV USD 21.03
12 month price high USD 26.52 (29/01/2018)
12 month price low USD 20.70 (21/12/2018)
Minimum investment ¹ USD 1,000,000
Entry charge Up to 5.00%
Annual management fee 1.25%
Ongoing charges 1.56% (31/08/2018)

Geographical weightings*			
in %	Fund	Index	
China	78.6	97.9	
Hong Kong	14.4	2.0	
Taiwan	5.7	0.0	
Singapore	0.0	0.1	
Cash	1.2	0.0	

Financial characteristics*

Sector weightings*		
in %	Fund	Index
Retailing	15.7	10.8
Media & Entertainment	13.8	15.8
Health Care Equipment & Services	9.3	0.8
Telecommunication Services	8.1	6.5
Consumer Services	7.7	2.7
Consumer Durables & Apparel	5.9	1.5
Automobiles & Components	5.0	2.3
Materials	4.7	2.4
Others	28.6	57.3
Cash	1.2	0.0

Average weighted market capitalisation	USD 66.00 bn
Median market capitalisation	USD 3.72 bn
3 year characteristics**	
Alpha	3.25
Beta	0.85
Correlation	0.92

Alpha	3.25
Beta	0.85
Correlation	0.92
Information ratio	0.31
Sharpe ratio	0.47
Tracking error in %	7.19
Volatility in %	17.32

For detailed information about the 3 year characteristics please see http://assets.invescohub.com/invesco-eu/glossary.pdf.

Invesco China Focus Equity Fund

C-Acc Shares

31 December 2018

Risk Warnings

The value of investments and any income will fluctuate (this may partly be the result of exchange rate fluctuations) and investors may not get back the full amount invested. As a large portion of the fund is invested in less developed countries, you should be prepared to accept significantly large fluctuations in the value of the fund. As this fund is invested in a particular country, you should be prepared to accept greater fluctuations in the value of the fund than for a fund with a broader investment mandate. The fund may invest in certain securities listed in China which can involve significant regulatory constraints that may affect the liquidity and/or the investment performance of the fund. The fund invests in a limited number of holdings and is less diversified. This may result in large fluctuations in the value of the fund.

Important Information

¹The minimum investment amounts are: USD 1,000,000 / EUR 800,000 / GBP 600,000 / CHF 1,000,000 / SEK 7,000,000. Please contact us or refer to the most up to date Prospectus for details of minimum investment amounts in other currencies.

This marketing document is exclusively for use by Professional Clients and Financial Advisers in Continental Europe and Qualified Investors in Switzerland. This document is not for consumer use, please do not redistribute. For the purpose of the distribution of this document Continental Europe is defined as Austria, Switzerland, Germany, Spain, Finland, France, Italy, Luxembourg, Netherlands, Sweden. Data as at 31 December 2018, unless otherwise stated. This document is marketing material and is not intended as a recommendation to invest in any particular asset class, security or strategy. Regulatory requirements that require impartiality of investment/investment strategy recommendations are therefore not applicable nor are any prohibitions to trade before publication. The information provided is for illustrative purposes only, it should not be relied upon as recommendations to buy or sell securities. By accepting this document, you consent to communicate with us in English, unless you inform us otherwise.

Past performance is not a guide to future returns. Where individuals or the business have expressed opinions, they are based on current market conditions, they may differ from those of other investment professionals and are subject to change without notice and are not to be construed as investment advice. This marketing document is not an invitation to subscribe for shares in the fund and is by way of information only, it should not be considered financial advice. This does not constitute an offer or solicitation by anyone in any jurisdiction in which such an offer is not authorised or to any person to whom it is unlawful to make such an offer or solicitation. Persons interested in acquiring the fund should inform themselves as to (i) the legal requirements in the countries of their nationality, residence, ordinary residence or domicile; (ii) any foreign exchange controls and (iii) any relevant tax consequences. As with all investments, there are associated risks. This document is by way of information only. Asset management services are provided by Invesco in accordance with appropriate local legislation and regulations. The fund is available only in jurisdictions where its promotion and sale is permitted. Not all share classes of this fund may be available for public sale in all jurisdictions and not all share classes are the same nor do they necessarily suit every investor. Fee structure and minimum investment levels may vary dependent on share class chosen. Please check the most recent version of the fund prospectus in relation to the criteria for the individual share classes and contact your local Invesco office for full details of the fund registration status in your jurisdiction. Forecasts are not reliable indicators of future performance. The ongoing charges figure is based on annualised expenses for the period ending 31/08/2018. This figure may vary from year to year. It excludes portfolio transaction costs except in the case of an entry or exit charge paid by the Fund when buying or selling shares/units in another fund. For more information on our funds, please refer to the most up to date relevant fund and share class-specific Key Investor Information Documents, the latest Annual or Interim Reports and the latest Prospectus, and constituent documents. This information is available using the contact details of the issuer and is without charge. Further information on our products is available using the contact details shown. Subscriptions of shares are only accepted on the basis of the most up to date legal offering documents. The legal offering documents (fund & share class specific Key Investor Information Document, prospectus, annual and semi-annual reports, articles and trustee deed) are available free of charge with your local Invesco representative or on our website www.invescoeurope.com.

© 2018 Morningstar. All rights reserved. The information contained herein: (1) is proprietary to Morningstar and/or its content providers; (2) may not be copied or distributed; and (3) is not warranted to be accurate, complete or timely. Neither Morningstar nor its content providers are responsible for any damages or losses arising from any use of this information.

Additional information for Financial Intermediaries in the United States: This document is intended for distribution to US financial intermediaries for informational purposes and in relation to their activities with offshore clients only. The Funds are not registered under any US securities law, and may not be offered or sold directly or indirectly in the US, its territories or possessions, nor to any US persons, citizens or residents. The Fund must not be marketed on US soil. This does not constitute a recommendation of any investment strategy or product for a particular investor. Investors should consult a financial professional before making any investment decisions. Issued in the US by Invesco Distributors, Inc., 11 Greenway Plaza, Suite 1000, Houston, Texas 77046, USA. Invesco Distributors, Inc. is the appointed US sub-distributor of the Invesco Funds, SICAV or Invesco Fund Series 1-6. All entities are indirect, wholly owned subsidiaries of Invesco

Invesco China Focus Equity Fund

C-Acc Shares

31 December 2018

Important Information

Additional information for Austria: Issued in Austria by Invesco Asset Management Österreich - Zweigniederlassung der Invesco Asset Management Deutschland GmbH, Rotenturmstrasse 16 - 18, 1010 Vienna as well as at Erste Bank der oesterreichischen Sparkassen AG, Graben 21, A-1010 Vienna acting as paying agent for funds registered for sale in Austria.

Additional information for Finland: Issued in Finland by Invesco Asset Management S.A., 16-18 rue de Londres, 75009 Paris, France.

Additional information for France: Issued in France by Invesco Asset Management S.A., 16-18 rue de Londres, 75009 Paris, France.

Additional information for Germany: Issued in Germany by Invesco Asset Management Deutschland GmbH, An der Welle 5, 60322 Frankfurt am Main, Germany.

Additional information for Italy: Issued in Italy by Invesco Asset Management S.A, Sede Secondaria, Via Bocchetto 6, 20123 Milan, Italy. The fund is registered in Italy for professional investors only and not for public distribution.

Additional information for Luxembourg: Issued in Luxembourg by Invesco Asset Management SA, 16-18 rue de Londres, 75009 Paris, France.

Additional information for Netherlands: Issued in Netherlands by Invesco Asset Management S.A. Dutch Branch, Vinoly Building, Claude Debussylaan 26, 1082 MD Amsterdam, The Netherlands, www.invesco.nl.

Additional information for Spain: Issued in Spain by Invesco Asset Management S.A., Sucursal en España, C/ Goya 6 - 3°, 28001 Madrid, Spain.

Additional information for Sweden: Issued in Sweden by Invesco Asset Management S.A., Swedish Filial, Convendum, Jakobsbergsgatan 16, 111 43 Stockholm, Sweden.

Additional information for Switzerland: Issued in Switzerland by Invesco Asset Management (Schweiz) AG, Talacker 34, CH-8001 Zurich, who acts as representative for the funds distributed in Switzerland. Paying agent for the funds distributed in Switzerland: BNP PARIBAS SECURITIES SERVICES, Paris, succursale de Zurich, Selnaustrasse 16, CH-8002 Zurich. The legal offering documents are available free of charge at our website and local language from the issuer of this document. The fund is domiciled in Luxembourg.