

Summary of fund objective

The objective of this Fund is to achieve long-term capital growth by investing in equity or equity-related securities of companies with exposure to China. For the full objectives and investment policy please consult the current prospectus.

Key facts



Mike Shiao Hong Kong Managed fund since December 2011

Share class launch 15 December 2011

Original fund launch ¹

15 December 2011

Legal status

Luxembourg SICAV with UCITS status

Share class base currency

USD

Share class type

Accumulation

Fund size USD 39.67 mn

Reference index

MSCI China 10/40 ND

Bloomberg code

INVCFEC LX

ISIN code LU0717748999

Settlement date

Trade Date + 3 Days

Morningstar Rating™

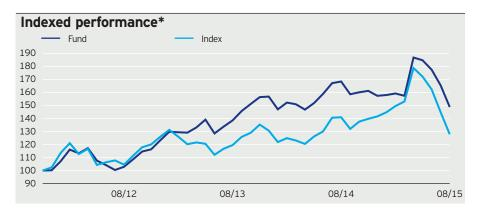
Invesco China Focus Equity Fund C-Acc Shares

31 August 2015

This marketing document is exclusively for use by Qualified Investors in Switzerland and Professional Clients in Continental European countries where this specific fund's share class is registered for sale. This document is not for consumer use, please do not redistribute.

Quarterly fund commentary

China's offshore equity market continued to achieve strong returns in the second quarter on the back of on-going monetary policy easing (reduction of interest rates). The government also made a greater effort to open up its capital markets with Hong Kong via the Shanghai-Hong Kong Stock Connect and the Mutual Fund Recognition programmes. These programmes boosted the Chinese offshore market performance, as it gained a liquidity boost from onshore investors. There was also visible progress on financial reforms, as the Ministry of Finance was active in restructuring local government debt by providing a concrete timeline and details on the nationwide debt swap programme. Growth in China is supported by three pillars; consumption, investment and exports. Looking ahead, we believe consumption is likely to be the key driver of growth, rather than exports or investment. As such, we continued to find many what we believe to be attractive stock opportunities in consumer companies with sustainable industry leadership and strong competitive advantages that are trading at below what we consider to be fair value. While market volatility may continue in the near term given the uncertainties surrounding Greece and sentiment swings in China, we remain focused on bottom-up stock selection, seeking to invest in companies that potentially can deliver attractive sustainable long term returns over the economic cycle.



Cumulative	performance*
------------	--------------

in %	YTD	1 month	1 year	3 years	Since inception
Fund	-5.46	-10.04	-11.64	44.61	48.80
Index	-9.70	-11.69	-9.28	22.31	27.85

Calendar year performance*

in %	2010	2011	2012	2013	2014
Fund	-	-	22.95	27.27	0.38
Index	-	-	22.96	3.74	8.38

Standardised rolling 12 month performance**

	30.06.10	30.06.11	30.06.12	30.06.13	30.06.14
in %	30.06.11	30.06.12	30.06.13	30.06.14	30.06.15
Fund	_	-	23 32	23.66	11 71

The standardised rolling 12 month performance information is updated on a quarterly basis beginning one year after the share class launch. As the share class was launched on 15 December 2011, data is not available for the complete period covered by the table. Should you require up-to-date past performance information this is available on our website www.invescoeurope.com or by contacting us.

Past performance is not a guide to future returns. The performance shown does not take account of the commissions and costs incurred on the issue and redemption of units.

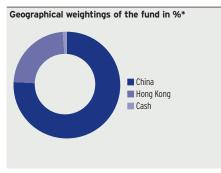
^{* (}Source: © 2015 Morningstar) Mid to mid, gross income re-invested to 31 August 2015 unless otherwise stated. The figures do not reflect the entry charge payable by individual investors. **Mid to mid, gross income re-invested to 30 June 2015. All performance data on this factsheet is in the currency of the share class. Reference Index Source: Factset. There is currently a discretionary cap of operating expenses at 0.05% in place. This figure forms part of the ongoing charge and may positively impact the performance of the Share Class.

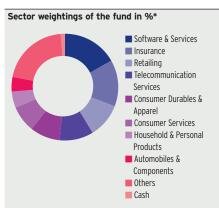
Invesco China Focus Equity Fund

C-Acc Shares

31 August 2015

Holdings and active weigh	hts*			(total holding	gs: 27)
Top 10 holdings	%	Top 10 positive	+	Top 10 negative	-
China Mobile	10.3	Shanghai Jin Jiang Intl Hotels	5.0	China Construction Bank	7.8
Tencent	9.2	Baidu ADR	4.7	Industrial and Commercial Bank of	5.7
Ping An Insurance	7.4	Vipshop Holdings	4.5	China 'H'	
Shanghai Jin Jiang Intl Hotels	5.0	Minth	4.4	Bank of China	4.3
Baidu ADR	4.7	AIA Group	4.0	China Life Insurance	3.4
Vipshop Holdings	4.5	Vinda International	3.9	CNOOC	2.9
Minth	4.4	Uni-President China	3.9	PetroChina	2.3
Beijing Enterprises	4.2	Beijing Enterprises	3.8	China Petroleum & Chemical 'H'	2.2
Sun Art Retail	4.0	Stella International	3.8	China Overseas Land & Investment	1.5
AIA Group	4.0	Sun Art Retail	3.8	China Merchants Bank 'H'	1.4
·				China Pacific Insurance 'H'	1.3





NAV and fees
Current NAV USD 14.88
12 month price high USD 19.07 (27/05/2015)
12 month price low USD 14.29 (26/08/2015)
Minimum investment ² USD 1,000,000
Entry charge Up to 5.00%
Annual management fee 1.25%
Ongoing charges 1.63% (31/08/2014)

Geographical weightings*				
in %	Fund	Index		
China	75.9	98.4		
Hong Kong	22.8	1.6		
Cash	1.2	0.0		

Financial characteristics*

Sector weightings*				
in %	Fund	Index		
Software & Services	16.7	9.1		
Insurance	14.1	11.1		
Retailing	10.5	0.2		
Telecommunication Services	10.3	11.2		
Consumer Durables & Apparel	9.1	1.5		
Consumer Services	8.1	0.0		
Household & Personal Products	4.9	1.0		
Automobiles & Components	4.4	2.2		
Others	20.6	63.7		
Cash	1.2	0.0		

Average weighted market capitalisation	USD 54.44 bn
Median market capitalisation	USD 3.49 bn
3 year characteristics**	
Alpha	6.67
Beta	0.84
Correlation	0.92
Information ratio	0.74
Sharpe ratio	0.73
Tracking error in %	7.76
Volatility in % For detailed information about the 3 year characteristics please s	17.81

For detailed information about the 3 year characteristics please see http://www.invescoeurope.com/CE/Glossary.pdf.

Source: *Invesco **Morningstar -2-

Invesco China Focus Equity Fund

C-Acc Shares

31 August 2015

Risk Warnings

The value of investments and any income will fluctuate (this may partly be the result of exchange rate fluctuations) and investors may not get back the full amount invested. As a large portion of the fund is invested in less developed countries, you should be prepared to accept significantly large fluctuations of the value of the fund. As this fund is invested in a particular geographical region, you should be prepared to accept greater fluctuations of the value of the fund than for a fund with a broader investment mandate. The fund may invest in certain securities listed in China which can involve significant regulatory constraints that may affect the liquidity and/or the investment performance of the fund. The risks described herein are the fund specific material risks. For more information please consult the current fund and share class specific Key Investor Information Document (KIID) and for a complete set of risks the current prospectus. If you are unsure of any of these risks please contact your advisor.

Important Information

¹The original fund launch date in this factsheet is identical with the fund launch date on the KIID. ²The minimum investment amounts are: USD 1,000,000 / EUR 800,000 / GBP 600,000 / CHF 1,000,000 / SEK 7,000,000.

Please contact us or refer to the most up to date Prospectus for details of minimum investment amounts in other currencies.

This share class may not be registered in all countries and dissemination is subject to prior verification of registration status.

This marketing document is exclusively for use by Professional Clients and Financial Advisers in Continental Europe and Qualified Investors in Switzerland. This document is not for consumer use, please do not redistribute. Data as at 31 August 2015, unless otherwise stated. It is not subject to German regulatory requirements that ensure impartiality of financial analysis. Therefore, the prohibition of trading before the release of financial analysis does not apply.

Past performance is not a guide to future returns. Where Invesco has expressed views and opinions, these may change. If investors are unsure if this product is suitable for them, they should seek advice from a financial adviser. The 12 month high/low price figure calculation is taking the complete last 12 months into account including non-pricing days. The first day of the calculation period might be a nonpricing day with the highest or lowest valid price in the last 12 months. On non-pricing days, the price of the previous pricing-day is utilised to calculate the 12 month high/low price figure. The distribution and the offering of the fund or its share classes in certain jurisdictions may be restricted by law. Persons into whose possession this document may come are required to inform themselves about and to comply with any relevant restrictions. This does not constitute an offer or solicitation by anyone in any jurisdiction in which such an offer is not authorised or to any person to whom it is unlawful to make such an offer or solicitation. Persons interested in acquiring the fund should inform themselves as to (i) the legal requirements in the countries of their nationality, residence, ordinary residence or domicile; (ii) any foreign exchange controls and (iii) any relevant tax consequences. As with all investments, there are associated risks. This document is by way of information only. Asset management services are provided by Invesco in accordance with appropriate local legislation and regulations. The fund is available only in jurisdictions where its promotion and sale is permitted. Forecasts are not reliable indicators of future performance. The forecasts and market outlook presented in this material reflect subjective judgments and assumptions of the investment manager or its delegate and unexpected events may occur. There can be no assurance that developments will transpire as forecasted in this presentation. Where securities are mentioned in this document they do not necessarily represent a specific portfolio holding and do not constitute a recommendation to purchase, hold or sell. The ongoing charges figure is based on annualised expenses for the period ending 31/08/2014. This figure may vary from year to year. It excludes portfolio transaction costs except in the case of an entry or exit charge paid by the Fund when buying or selling shares/units in another fund. Please refer to the most up to date relevant fund and share class-specific Key Investor Information Document for more information on our funds. Further information on our products is available using the contact details shown. This document is issued in Germany by Invesco Asset Management Deutschland GmbH. This document is issued in Austria by Invesco Asset Management Österreich GmbH and in Switzerland by Invesco Asset Management (Schweiz) AG. Subscriptions of shares are only accepted on the basis of the most up to date legal offering documents. The legal offering documents (fund & share class specific Key Investor Information Document, prospectus, annual and semiannual reports, articles and trustee deed) are available free of charge from the issuers: Invesco Asset Management Deutschland GmbH, An der Welle 5, D - 60322 Frankfurt am Main; Invesco Asset Management Österreich GmbH, Rotenturmstrasse 16 - 18, A - 1010 Vienna as well as at Erste Bank der oesterreichischen Sparkassen AG, Graben 21, A-1010 Vienna acting as paying agent for funds registered for sale in Austria and Invesco Asset Management (Schweiz) AG, Talacker 34, CH-8001 Zürich, who acts as representative for the funds distributed in Switzerland. Paying agent for the funds distributed in Switzerland: BNP PARIBAS SECURITIES SERVICES, Paris, succursale de Zurich, Selnaustrasse 16; CH - 8002 Zürich. The fund is domiciled in Luxembourg.

© 2015 Morningstar. All rights reserved. The information contained herein: (1) is proprietary to Morningstar and/or its content providers; (2) may not be copied or distributed; and (3) is not warranted to be accurate, complete or timely. Neither Morningstar nor its content providers are responsible for any damages or losses arising from any use of this information.