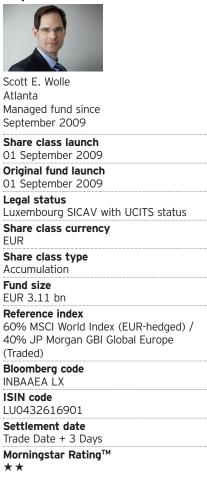


## Summary of fund objective

The Fund aims to achieve a positive total return over a market cycle with a low to moderate correlation to traditional financial market indices. The Fund seeks to achieve its objective via exposure to equities, debt and commodities. For the full objectives and investment policy please consult the current prospectus.

## **Key facts**



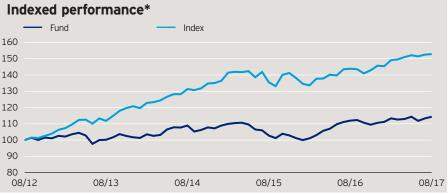
# Invesco Balanced-Risk Allocation Fund E-Acc Shares

31 August 2017

This marketing document is exclusively for use by Qualified Investors in Switzerland and Professional Clients in Continental European countries as defined in the important information section. This document is not for consumer use, please do not redistribute.

## Quarterly fund commentary

Global equity markets continued to push higher during the second quarter of 2017, capping one of the best first halves to a year since 2009. Signs of growth have started to re-emerge, while inflationary pressures remained low. Asian equity markets performed particularly well, with impressive gains having been made in both Hong Kong and Japan. In Europe and the UK, equity markets performed relatively well until comments from the Bank of England and the European Central Bank hinting at the removal of the current accommodative monetary policy spooked market participants, resulting in a sell-off at the end of the quarter. This development also affected government bonds, which began the quarter on strong footing despite earlier comments by the US Federal Reserve also highlighting the need to continue on a path of reducing monetary stimulus. Commodities continued to struggle over the quarter. Grain markets have remained overstocked after last year's record harvest in the US, while the relentless growth of US oil production provided no relief to the global energy glut. Precious metals prices retreated from their first quarter gains, while industrial metals in aggregate ended the quarter flat.



The performance period shown here starts on the last day of the first indicated month and ends on the last day of the last indicated month.

## Cumulative performance\*

in %	YTD	1 month	1 year	3 years	5 years
Fund	3.39	0.89	2.12	4.96	14.34
Index	4.91	0.21	6.25	16.35	52.84
<b>•</b> • • •					

### Calendar year performance\*

i

in %	2012	2013	2014	2015	2016
Fund	6.61	0.64	5.38	-5.58	9.25
Index	12.70	16.24	11.79	2.33	5.41

### Standardised rolling 12 month performance\*\*

	-				
	30.06.12	30.06.13	30.06.14	30.06.15	30.06.16
in %	30.06.13	30.06.14	30.06.15	30.06.16	30.06.17
Fund	1.12	10.40	-1.27	3.04	1.90

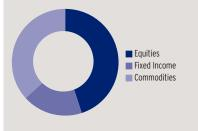
The standardised past performance information is updated on a quarterly basis. Should you require upto-date past performance information this is available on our website www.invescoeurope.com or by contacting us.

Past performance is not a guide to future returns. The performance shown does not take account of the commissions and costs incurred on the issue and redemption of units.

# Invesco Balanced-Risk Allocation Fund E-Acc Shares

31 August 2017

#### Risk allocation of the fund in %\*



# NAV and fees

Current NAV EUR 15.87 12 month price high EUR 15.91 (02/06/2017)

12 month price low EUR 14.96 (14/11/2016) Minimum investment <sup>1</sup>

EUR 500

Entry charge Up to 3.00%

Annual management fee 1.75%

Ongoing charges 2.12% (31/08/2016)

# **Risk allocation\***

in %	Risk	Contribution
Equities	4.2	45.0
Fixed Income	1.7	18.3
Commodities	3.4	36.7

# Portfolio breakdown\*

	in %
Equity USA	10.70
Equity Japan	7.83
Equity Hong Kong	7.27
Equity UK	7.21
Equity Euro zone	6.85
Bonds Canada	17.97
Bonds Australia	10.50
Bonds UK	10.24
Bonds USA	9.03
Bonds Euro zone	8.56
Gold ETC	4.36
Agriculture ETC	4.15
Copper ETC	4.02
Cotton DISCO	2.81
Sugar DISCO	2.74
Unleaded Gasoline DISCO	2.74
Silver ETC	2.68
Soymeal DISCO	2.67
Soybeans DISCO	2.62
Aluminum ETC	2.43
Crude Oil DISCO	2.31
Gas Oil DISCO	1.11
Natural Gas DISCO	1.00
Heating Oil DISCO	0.99
Corn DISCO	0.69
Coffee DISCO	0.66
Soybean Oil DISCO	0.65
Wheat DISCO	0.64
Lean Hogs DISCO	0.08

# 3 year characteristics\*\*

Alpha	-0.76
Beta	0.36
Correlation	0.54
Information ratio	-0.69
Sharpe ratio	0.31
Tracking error in %	7.02
Volatility in %	5.56
For detailed information about the 3 year characteristics please see http://www.invescoeurope.com/CE/Glossary.pdf.	

## **Risk Warnings**

The value of investments and any income will fluctuate (this may partly be the result of exchange rate fluctuations) and investors may not get back the full amount invested. Whilst the overall risk of the fund intends to be consistent with that of a balanced portfolio of equity and debt securities, this may not be achieved. The fund will make significant use of financial derivatives for investment purposes in excess of the value of the portfolio that could lead to large fluctuations in the value of the fund. The fund uses derivatives to gain leverage which can potentially be up to three times the value of its net assets. The fund will gain exposure to commodities to diversify the risk of the fund. Commodities are generally considered to be high risk investments and may result in large fluctuations in the value of the fund. Debt instruments are exposed to credit risk which is the ability of the borrower to repay the interest and capital on the redemption date. The risks described herein are the fund specific material risks. For more information please consult the current fund and share class specific Key Investor Information Document (KIID) and for a complete set of risks the current prospectus.

## **Important Information**

<sup>1</sup>The minimum investment amounts are: EUR 500 / USD 650 / GBP 400 / CHF 650 / SEK 4,500. Please contact us or refer to the most up to date Prospectus for details of minimum investment amounts in other currencies.

This share class may not be registered in all countries and dissemination is subject to prior verification of registration status.

This marketing document is exclusively for use by Professional Clients and Financial Advisers in Continental Europe and Qualified Investors in Switzerland. This document is not for consumer use, please do not redistribute. For the purpose of the distribution of this document Continental Europe is defined as Switzerland, Spain, Finland, France, Greece, Italy, Luxembourg, Netherlands, Norway, Portugal, Sweden. Data as at 31 August 2017, unless otherwise stated. This marketing document is not subject to regulatory requirements that ensure impartiality of investment recommendations and investment strategy recommendations. Therefore, the prohibition of trading before the release of investment recommendations and investment strategy recommendations does not apply.

Previous Benchmark: 60% MSCI World (EUR) & 40% JPM Global Gov Bond Europe Index up to 29 November 2015. Past performance is not a guide to future returns. Where individuals or the business have expressed opinions, they are based on current market conditions, they may differ from those of other investment professionals and are subject to change without notice and are not to be construed as investment advice. If investors are unsure if this product is suitable for them, they should seek advice from a financial adviser. The distribution and the offering of the fund or its share classes in certain jurisdictions may be restricted by law. Persons into whose posses this document may come are required to inform themselves about and to comply with any relevant restrictions. This does not constitute an offer or solicitation by anyone in any jurisdiction in which such an offer is not authorised or to any person to whom it is unlawful to make such an offer or solicitation. Persons interested in acquiring the fund should inform themselves as to (i) the legal requirements in the countries of their nationality, residence, ordinary residence or domicile; (ii) any foreign exchange controls and (iii) any relevant tax consequences. As with all investments, there are associated risks. This document is by way of information only. Asset management services are provided by Invesco in accordance with appropriate local legislation and regulations where applicable. The fund is available only in jurisdictions where its promotion and sale is permitted. Forecasts are not reliable indicators of future performance. The forecasts and market outlook presented in this material reflect subjective judgments and assumptions of the investment manager or its delegate and unexpected events may occur. There can be no assurance that developments will transpire as forecasted in this presentation. This document is marketing material and is not intended as a recommendation to invest in any particular asset class, security or strategy. Regulatory requirements that require impartiality of investment/investment strategy recommendations are therefore not applicable nor are any prohibitions to trade before publication. The information provided is for illustrative purposes only, it should not be relied upon as recommendations to buy or sell securities. The ongoing charges figure is based on annualised expenses for the period ending 31/08/2016. This figure may vary from year to year. It excludes portfolio transaction costs except in the case of an entry or exit charge paid by the Fund when buying or selling shares/units in another fund. Please refer to the most up to date relevant fund and share classspecific Key Investor Information Document for more information on our funds. Further information on our products is available in English using the contact details shown. Subscriptions of shares are only accepted on the basis of the most up to date legal offering documents. The legal offering documents (fund & share class specific Key Investor Information Document, prospectus, annual and semi-annual reports, articles and trustee deed) are available free of charge with your local Invesco representative or on our website www.invescoeurope.com.

© 2017 Morningstar. All rights reserved. The information contained herein: (1) is proprietary to Morningstar and/or its content providers; (2) may not be copied or distributed; and (3) is not warranted to be accurate, complete or timely. Neither Morningstar nor its content providers are responsible for any damages or losses arising from any use of this information.

Additional information for Switzerland: The legal offering documents are available free of charge from the issuer of this document: Invesco Asset Management (Schweiz) AG, Talacker 34, CH-8001 Zürich, who acts as representative for the funds distributed in Switzerland. Paying agent for the funds distributed in Switzerland: BNP PARIBAS SECURITIES SERVICES, Paris, succursale de Zurich, Selnaustrasse 16; CH - 8002 Zürich. The fund is domiciled in Luxembourg.