

### Summary of fund objective

The Fund aims to achieve long term capital growth by investing in a concentrated portfolio of equity or equity related instruments of companies with exposure to Asian countries. At least 70% of the total assets of the Fund shall be invested in equity and equity related securities issued by (i) companies and other entities with their registered office in an Asian country, or (ii) companies and other entities with their registered office outside of Asia but carrying out their business activities predominantly in one or more Asian countries or (iii) holding companies, the interests of which are predominantly invested in companies with their registered office in an Asian country. For the full objectives and investment policy please consult the current prospectus.

### **Key facts**



lan Hargreaves Henley -on- Thames Managed fund since

Jui	ie 20	12			
Sha	are cl	ass	lau	ınct	 1
27	June	20	12		

Original fund launch <sup>1</sup> 27 June 2012

**Legal status**Luxembourg SICAV with UCITS status

Share class currency EUR

**Share class type** Accumulation

Fund size EUR 6.00 mn

**Reference index** MSCI AC Asia ex Japan Index-ND

Bloomberg code IAFEEAE LX ISIN code

LU0794789460

**Settlement date** Trade Date + 3 Days

Morningstar Rating™

\*\*\*

# Invesco Asian Focus Equity Fund

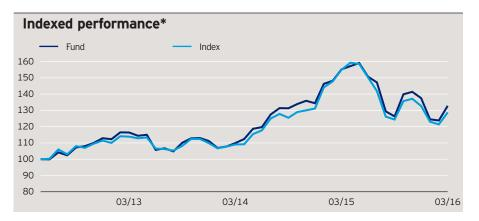
### E-Acc Shares

31 March 2016

This marketing document is exclusively for use by Qualified Investors in Switzerland and Professional Clients in Continental European countries where this specific fund's share class is registered for sale. This document is not for consumer use, please do not redistribute.

#### Quarterly fund commentary

Most Asian equity markets ended Q1 higher after a rocky start to the year. However, there was a wide dispersion in performance with China the notable laggard given growth and currency jitters. The Chinese authorities have since eased monetary policy and announced a fiscal stimulus programme that has helped stabilise the equity market. India's equity market also lagged given faltering investor confidence in the progress of reforms and the strength of its economic recovery. Meanwhile, ASEAN equity markets made strong gains after a period of underperformance, benefiting from currency appreciation relative to the US dollar and some supportive government and central bank policy decisions. The fund is a concentrated portfolio of Asian stocks selected for their upside potential on a three year view. Recent market volatility saw a large selection of good quality stocks available at what we considered to be undemanding valuations. As such, recent fund activity has been focussed on adding holdings in market leading companies with strong balance sheets and good free cash flow, whilst reducing our exposure to banks given the low inflation environment and scope for bad debt increases. New holdings include: a smartphone and tablet manufacturing service provider; China's leading internet services provider; a Chinese ports service provider; and a Korean nanofiber manufacturer.



### Cumulative performance\*

in %	YTD	1 month	1 year	3 years	Since inception
Fund	-3.42	7.27	-14.43	14.09	32.80
Index	-2.98	6.06	-16.92	13.06	28.74

### Calendar year performance\*

in %	2011	2012	2013	2014	2015
Fund	-	-	-1.51	20.86	2.31
Index	-	-	-1.39	19.35	1.18

### Standardised rolling 12 month performance\*\*

	31.03.11	31.03.12	31.03.13	31.03.14	31.03.15
in %	31.03.12	31.03.13	31.03.14	31.03.15	31.03.16
Fund	-	-	-5.58	41.22	-14.43

The standardised rolling 12 month performance information is updated on a quarterly basis beginning one year after the share class launch. As the share class was launched on 27 June 2012, data is not available for the complete period covered by the table. Should you require up-to-date past performance information this is available on our website www.invescoeurope.com or by contacting us.

Past performance is not a guide to future returns. The performance shown does not take account of the commissions and costs incurred on the issue and redemption of units.

<sup>\* (</sup>Source: © 2016 Morningstar) Mid to mid, gross income re-invested to 31 March 2016 unless otherwise stated. The figures do not reflect the entry charge payable by individual investors. \*\*Mid to mid, gross income re-invested to 31 March 2016. All performance data on this factsheet is in the currency of the share class. Reference Index Source: Factset. There is currently a discretionary cap of operating expenses at a maximum of 0.20% in place. This figure forms part of the ongoing charge and may positively impact the performance of the Share Class.

## Invesco Asian Focus Equity Fund

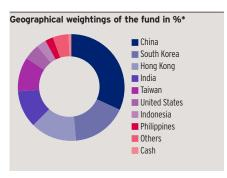
## E-Acc Shares

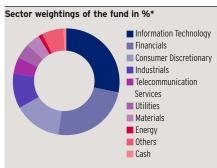
### 31 March 2016

Issuers and active weights*				
Top 10 issuers	%	Top 10 positive	+	Top 10 negative
db x-trackers MSCI India TRN Index	6.6	ab / traditoro moor mala militari	6.6	Tencent Holding
UCITS ETF - 1C		UCITS ETF - 1C		China Constructi
Samsung Electronics Co Ltd	6.3	NetEase Inc	4.0	Alibaba Group H
Baidu Inc	4.2	Baidu Inc	3.4	Infosys Ltd
NetEase Inc	4.2	Qingling Motors Co Ltd	2.9	Bank of China Lt
China Mobile Ltd	3.9	HDFC Bank Ltd	2.8	Hong Kong Exch
CK Hutchison Holdings Ltd	3.3	Cognizant Technology Solutions	2.7	Ltd
Taiwan Semiconductor	3.3	Corp		Housing Develop
Manufacturing Co Ltd		Korea Electric Power Corp	2.6	Ltd
AIA Group Ltd	3.1	China Life Insurance Co Ltd/Taiwan	2.6	Ping An Insurance
Korea Electric Power Corp	3.1	Minth Group Ltd	2.5	China Ltd
Hyundai Motor Co	3.0	EVA Precision Industrial Holdings Ltd	2.4	Taiwan Semicono Manufacturing C
				6: # 1

+	Top 10 negative	-
.6	Tencent Holdings Ltd	2.2
	China Construction Bank Corp	1.7
.0	Alibaba Group Holding Ltd	1.3
.4	Infosys Ltd	1.1
.9	Bank of China Ltd	1.1
.8 .7	Hong Kong Exchanges and Clearing Ltd	0.9
.6	Housing Development Finance Corp Ltd	0.8
.6 .5	Ping An Insurance Group Co of China Ltd	0.8
.4	Taiwan Semiconductor Manufacturing Co Ltd	0.7
	Singapore Telecommunications Ltd	0.7

(total holdings: 45)





NAV and fees	
Current NAV EUR 13.28	
<b>12 month price high</b> EUR 16.63 (13/04/2015)	
<b>12 month price low</b> EUR 11.46 (12/02/2016)	
Minimum investment <sup>2</sup> EUR 500	
Entry charge Up to 3.00%	
Annual management fee 2.25%	
Ongoing charges 2.92% (31/08/2015)	

Geographical weightings*			
in %	Fund	Index	
China	31.8	27.9	
South Korea	16.7	18.3	
Hong Kong	14.0	13.1	
India	11.3	9.5	
Taiwan	10.4	14.5	
United States	4.9	0.0	
Indonesia	2.9	3.2	
Philippines	2.4	1.7	
Others	4.8	11.8	
Cash	0.8	0.0	

Financial characteristics\*

Volatility in %

Sector Weightings		
in %	Fund	Index
Information Technology	28.2	24.0
Financials	24.2	30.6
Consumer Discretionary	14.5	8.8
Industrials	10.6	9.0
Telecommunication Services	5.0	6.4
Utilities	4.7	4.2
Materials	4.1	4.6
Energy	1.3	4.2
Others	6.6	8.1
Cash	0.8	0.0

16.28

Sector weightings\*

Average weighted market capitalisation	EUR 44.26 bn
Median market capitalisation	EUR 5.45 bn
3 year characteristics**	
Alpha	0.32
Beta	1.03
Correlation	0.96
Information ratio	0.07
Sharpe ratio	0.27
Tracking error in %	4.61

For detailed information about the 3 year characteristics please see http://www.invescoeurope.com/CE/Glossary.pdf.

Source: \*Invesco \*\*Morningstar -2-

### Invesco Asian Focus Equity Fund

### E-Acc Shares

31 March 2016

### **Risk Warnings**

The value of investments and any income will fluctuate (this may partly be the result of exchange rate fluctuations) and investors may not get back the full amount invested. As a large portion of the fund is invested in less developed countries, you should be prepared to accept significantly large fluctuations of the value of the fund. The fund invests in a limited number of holdings and is less diversified, and therefore this may result in large fluctuations of the value of the fund. The risks described herein are the fund specific material risks. For more information please consult the current fund and share class specific Key Investor Information Document (KIID) and for a complete set of risks the current prospectus.

### **Important Information**

<sup>1</sup>The original fund launch date in this factsheet is identical with the fund launch date on the KIID.

<sup>2</sup>The minimum investment amounts are: EUR 500 / USD 650 / GBP 400 / CHF 650 / SEK 4,500.

Please contact us or refer to the most up to date Prospectus for details of minimum investment amounts in other currencies.

This share class may not be registered in all countries and dissemination is subject to prior verification of registration status.

This marketing document is exclusively for use by Professional Clients and Financial Advisers in Continental Europe and Qualified Investors in Switzerland. This document is not for consumer use, please do not redistribute. Data as at 31 March 2016, unless otherwise stated.

Past performance is not a guide to future returns. Where Invesco has expressed views and opinions, these may change. If investors are unsure if this product is suitable for them, they should seek advice from a financial adviser. The 12 month high/low price figure calculation is taking the complete last 12 months into account including non-pricing days. The first day of the calculation period might be a nonpricing day with the highest or lowest valid price in the last 12 months. On non-pricing days, the price of the previous pricing-day is utilised to calculate the 12 month high/low price figure. The distribution and the offering of the fund or its share classes in certain jurisdictions may be restricted by law. Persons into whose possession this document may come are required to inform themselves about and to comply with any relevant restrictions. This does not constitute an offer or solicitation by anyone in any jurisdiction in which such an offer is not authorised or to any person to whom it is unlawful to make such an offer or solicitation. Persons interested in acquiring the fund should inform themselves as to (i) the legal requirements in the countries of their nationality, residence, ordinary residence or domicile; (ii) any foreign exchange controls and (iii) any relevant tax consequences. As with all investments, there are associated risks. This document is by way of information only. Asset management services are provided by Invesco in accordance with appropriate local legislation and regulations. The fund is available only in jurisdictions where its promotion and sale is permitted. Forecasts are not reliable indicators of future performance. The forecasts and market outlook presented in this material reflect subjective judgments and assumptions of the investment manager or its delegate and unexpected events may occur. There can be no assurance that developments will transpire as forecasted in this presentation. Where securities are mentioned in this document they do not necessarily represent a specific portfolio holding and do not constitute a recommendation to purchase, hold or sell. The ongoing charges figure is based on annualised expenses for the period ending 31/08/2015. This figure may vary from year to year. It excludes portfolio transaction costs except in the case of an entry or exit charge paid by the Fund when buying or selling shares/units in another fund. Please refer to the most up to date relevant fund and share class-specific Key Investor Information Document for more information on our funds. Further information on our products is available using the contact details shown. This document is issued in Switzerland by Invesco Asset Management (Schweiz) AG. Subscriptions of shares are only accepted on the basis of the most up to date legal offering documents. The legal offering documents (fund and share class specific Key Investor Information Document, prospectus, annual and semi-annual reports, articles and trustee deed) are available free of charge from the issuer: Invesco Asset Management (Schweiz) AG, Talacker 34, CH-8001 Zürich, who acts as representative for the funds distributed in Switzerland. Paying agent for the funds distributed in Switzerland. BNP PARIBAS SECURITIES SERVICES, Paris, succursale de Zurich, Selnaustrasse 16; CH - 8002 Zürich. The fund is domiciled in Luxembourg.

© 2016 Morningstar. All rights reserved. The information contained herein: (1) is proprietary to Morningstar and/or its content providers; (2) may not be copied or distributed; and (3) is not warranted to be accurate, complete or timely. Neither Morningstar nor its content providers are responsible for any damages or losses arising from any use of this information.