

Summary of fund objective

The objective of the Fund is to achieve long-term capital appreciation by investing at least 70% of the total assets of the Fund in equity securities of Asian companies whose business is likely to benefit from, or is related to growth in domestic consumption in Asian economies, excluding Japan. For the full objectives and investment policy please consult the current prospectus.

Key facts







Shekhar Sambhshivan Hong Kong Managed fund since March 2015

Share class launch 23 July 2014

Original fund launch 25 March 2008

Legal status

Luxembourg SICAV with UCITS status

Share class currency

EUR

Share class type

Income

Fund size

USD 319.40 mn

Reference index

MSCI AC Asia ex Japan Index-ND

Bloomberg code

INVIADH LX

ISIN code

LU1075207917

Settlement date Trade Date + 3 Days

Invesco Asia Consumer Demand Fund A (EUR Hgd)-AD Shares

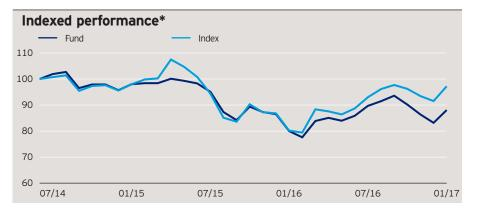
31 January 2017

This marketing document is exclusively for use by Qualified Investors in Switzerland and Professional Clients in Continental European countries where this specific fund's share class is registered for sale. This document is not for consumer use, please do not redistribute.

This document may also be used by financial intermediaries in the United States as defined on page 3 of this document.

Quarterly fund commentary

Asia ex Japan equity markets fell in the last quarter of 2016 as the rising uncertainty surrounding trade policy in the US, higher bond yields and currency weakness influenced investor flows. In particular, Asian consumer sectors underperformed as investors looked to take profits. Consumer discretionary and information technology service related stocks faced selling pressure due to fluctuations in earnings results. For automakers in China and India, the possibility of US trade protection under the new US administration was a market concern. The more defensive consumer staples sector underperformed as rising competition eroded profits for some food and beverages companies. The healthcare sector was pulled down as uncertainties over drug licensing and trade relations with the US cast a shadow over the earnings outlook for companies in South Korea and India, respectively. Despite the shortterm setback, however, we remain optimistic that consumption in Asia will continue to support growth given the favourable demographics, improving wages and low level of household debt. The fund's primary focus is on consumer-related sectors in Asia, such as consumer discretionary, consumer staples and healthcare, as we believe these sectors will continue to be sources of sustainable growth.



Cumulative performance*

in %	YTD	1 month	1 year	3 years	Since inception
Fund	5.90	5.90	10.10	-	-11.92
Index	6.20	6.20	21.24	-	-2.79

Calendar year performance*

in %	2012	2013	2014	2015	2016
Fund	-	-	-	-9.61	-3.85
Index	-	-	-	-9.17	5.44

Standardised rolling 12 month performance**

	31.12.11	31.12.12	31.12.13	31.12.14	31.12.15
in %	31.12.12	31.12.13	31.12.14	31.12.15	31.12.16
Fund	-	-	-	-9.61	-3.85

The standardised rolling 12 month performance information is updated on a quarterly basis beginning one year after the share class launch. As the share class was launched on 23 July 2014, data is not available for the complete period covered by the table. Should you require up-to-date past performance information this is available on our website www.invescoeurope.com or by contacting us.

Past performance is not a guide to future returns. The performance shown does not take account of the commissions and costs incurred on the issue and redemption of units.

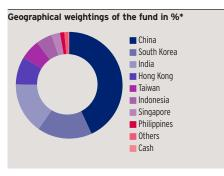
Invesco Asia Consumer Demand Fund

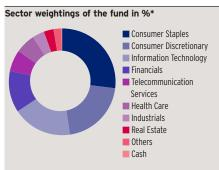
A (EUR Hgd)-AD Shares

31 January 2017

Holdings and active weights* (total holdings: 47)					
Top 10 holdings	%	Top 10 positive	+	Top 10 negative	-
Tencent	7.1	Bajaj Finance	3.5	Taiwan Semiconductor	2.1
China Mobile	3.7	Hengan International	3.2	Samsung Electronics	2.0
Bajaj Finance	3.5	Tingyi (Cayman Islands)	3.0	China Construction Bank	1.8
Hengan International	3.3	Tencent	2.9	Industrial and Commercial Bank of	1.3
American Institute of Architects	3.3	Brilliance China Automotive	2.7	China 'H'	
Alibaba	3.1	Indusind Bank	2.6	Hon Hai Precision Industry	1.2
Ping An Insurance	3.1	Ctrip ADR	2.5	Bank of China	1.0
Tingyi (Cayman Islands)	3.1	Eicher Motors	2.4	CK Hutchison	0.9
Ctrip ADR	3.0	Maruti Suzuki India	2.3	Housing Development Finance	0.9
Baidu ADR	3.0	Ping An Insurance	2.3	Hong Kong Exchanges & Clearing	0.8
				SK Hynix	0.8

Median market capitalisation





NAV and fees	
Current NAV EUR 8.80	
12 month price high EUR 9.50 (05/10/2016)	
12 month price low EUR 7.62 (12/02/2016)	
Minimum investment ¹ EUR 1,000	
Entry charge Up to 5.00%	
Annual management fee 1.5%	
Ongoing charges 2.02% (31/08/2015)	

Geographical weightings*			Sector weightings*			
in %	Fund	Index	in %	Fund	Index	
China	43.1	31.2	Consumer Staples	26.9	4.8	
South Korea	16.6	17.4	Consumer Discretionary	20.8	9.5	
India	15.5	9.7	Information Technology	18.0	28.1	
Hong Kong	8.4	12.4	Financials	12.5	23.7	
Taiwan	6.1	14.3	Telecommunication	6.5	5.4	
Indonesia	4.8	3.0	Services			
Singapore	2.7	4.4	Health Care	6.0	2.3	
Philippines	1.3	1.4	Industrials	3.7	7.8	
Others	1.1	6.1	Real Estate	2.9	5.9	
Cash	0.4	0.0	Others	2.3	12.5	
			Cash	0.4	0.0	
Financial character	istics*					
Average weighted market	capitalisati	ion		EUR 54	1.36 bn	

EUR 7.75 bn

Invesco Asia Consumer Demand Fund

A (EUR Hgd)-AD Shares

31 January 2017

Risk Warnings

The value of investments and any income will fluctuate (this may partly be the result of exchange rate fluctuations) and investors may not get back the full amount invested. As a large portion of the fund is invested in less developed countries, you should be prepared to accept significantly large fluctuations of the value of the fund. The risks described herein are the fund specific material risks. For more information please consult the current fund and share class specific Key Investor Information Document (KIID) and for a complete set of risks the current prospectus.

Important Information

¹The minimum investment amounts are: USD 1,500 / EUR 1,000 / GBP 1,000 / CHF 1,500 / SEK 10,000. Please contact us or refer to the most up to date Prospectus for details of minimum investment amounts in other currencies.

This share class may not be registered in all countries and dissemination is subject to prior verification of registration status.

This marketing document is exclusively for use by Professional Clients and Financial Advisers in Continental Europe and Qualified Investors in Switzerland. This document is not for consumer use, please do not redistribute. Data as at 31 January 2017, unless otherwise stated. This marketing document is not subject to regulatory requirements that ensure impartiality of investment recommendations and investment strategy recommendations. Therefore, the prohibition of trading before the release of investment recommendations and investment strategy recommendations does not apply.

Past performance is not a guide to future returns. Where Invesco has expressed views and opinions, these may change. If investors are unsure if this product is suitable for them, they should seek advice from a financial adviser. The distribution and the offering of the fund or its share classes in certain jurisdictions may be restricted by law. Persons into whose possession this document may come are required to inform themselves about and to comply with any relevant restrictions. This does not constitute an offer or solicitation by anyone in any jurisdiction in which such an offer is not authorised or to any person to whom it is unlawful to make such an offer or solicitation. Persons interested in acquiring the fund should inform themselves as to (i) the legal requirements in the countries of their nationality, residence, ordinary residence or domicile; (ii) any foreign exchange controls and (iii) any relevant tax consequences. As with all investments, there are associated risks. This document is by way of information only. Asset management services are provided by Invesco in accordance with appropriate local legislation and regulations. The fund is available only in jurisdictions where its promotion and sale is permitted. Forecasts are not reliable indicators of future performance. The forecasts and market outlook presented in this material reflect subjective judgments and assumptions of the investment manager or its delegate and unexpected events may occur. There can be no assurance that developments will transpire as forecasted in this presentation. Where securities are mentioned in this document they do not necessarily represent a specific portfolio holding and do not constitute a recommendation to purchase, hold or sell. The ongoing charges figure is based on annualised expenses for the period ending 31/08/2015. This figure may vary from year to year. It excludes portfolio transaction costs except in the case of an entry or exit charge paid by the Fund when buying or selling shares/units in another fund. This document is issued in Liechtenstein by Invesco Asset Management (Schweiz) AG, Talacker 34, CH-8001 Zürich. The paying agent in Liechtenstein is LGT Bank AG, Herrengasse 12, FL-9490 Vaduz and the legal offering documents are available on www.fundinfo.com. Subscriptions of shares are only accepted on the basis of the most up to date legal offering documents. The legal offering documents (fund & share class specific Key Investor Information Document, prospectus, annual and semi-annual reports, articles and trustee deed) are available free of charge with your local Invesco representative or on our website www.invescoeurope.com.

© 2017 Morningstar. All rights reserved. The information contained herein: (1) is proprietary to Morningstar and/or its content providers; (2) may not be copied or distributed; and (3) is not warranted to be accurate, complete or timely. Neither Morningstar nor its content providers are responsible for any damages or losses arising from any use of this information.

Additional information for Germany, Austria and Switzerland: This document is issued in Germany by Invesco Asset Management Deutschland GmbH. This document is issued in Austria by Invesco Asset Management Österreich GmbH and in Switzerland by Invesco Asset Management (Schweiz) AG. The legal offering documents are available free of charge from the issuer of this document: Invesco Asset Management Deutschland GmbH, An der Welle 5, D - 60322 Frankfurt am Main; Invesco Asset Management Österreich - Zweigniederlassung der Invesco Asset Management Deutschland GmbH, Rotenturmstrasse 16 - 18, 1010 Vienna as well as at Erste Bank der oesterreichischen Sparkassen AG, Graben 21, A-1010 Vienna acting as paying agent for funds registered for sale in Austria and Invesco Asset Management (Schweiz) AG, Talacker 34, CH-8001 Zürich, who acts as representative for the funds distributed in Switzerland. Paying agent for the funds distributed in Switzerland: BNP PARIBAS SECURITIES SERVICES, Paris, succursale de Zurich, Selnaustrasse 16; CH - 8002 Zürich. The fund is domiciled in Luxembourg.

Additional information for Financial Intermediaries in the United States: This material is intended for distributors, platforms, financial advisors and investment managers located in the United States in relation to their activities with offshore clients only. It must not be redistributed to end investors. This document is neither intended for US Persons, nor US residents. This fund must not be marketed on the US soil. This fund is registered for distribution in a limited number of countries, and should an activity create additional obligations (such as a local registration for sale or tax notification) for Invesco, you shall seek the prior formal approval of Invesco before undertaking such activity. Any marketing material you create on the fund for end investors shall also be expressly approved by Invesco. Issued in the US by Invesco Distributors, Inc., 11 Greenway Plaza, Suite 1000, Houston, Texas 77046. Invesco Distributors is the appointed US sub-distributor of the Invesco Funds, SICAV.