

### Summary of fund objective

The Fund aims to achieve a high level of income together with long term capital growth. The Fund invests primarily in high yield debt instruments of issuers worldwide, including issuers in emerging market countries. For the full objectives and investment policy please consult the current prospectus.

#### **Kev facts**



Joseph Portera Atlanta Managed fund since August 2013



Scott Roberts Atlanta Managed fund since August 2013



Rashigue Rahman Atlanta Managed fund since March 2015



Jennifer Hartviksen Toronto Managed fund since October 2017

Share class launch 08 December 2010 Original fund launch

12 January 1994 Legal status

Mutual Fund - Irish Unit Trust authorised as UCITS

Share class currency

Share class type Income Fund size

USD 459.56 mn Reference index

Bloomberg Barclays Global High Yield Index USD-Hedged

Bloomberg code **IGHAEHM ID** ISIN code IE00B41SHM13

Settlement date Trade Date + 3 Days

Morningstar Rating™

# Invesco Global High Income Fund

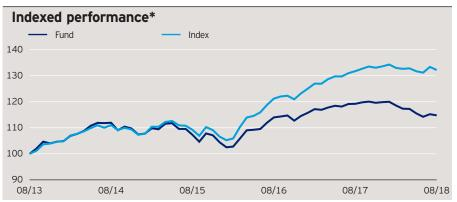
## A (EUR Hgd)-MD Shares

31 August 2018

This marketing document is exclusively for use by Qualified Investors in Switzerland, Professional Clients in Continental European countries as defined in the important information section and Professional Clients in Malta and Cyprus. This document is not for consumer use, please do not redistribute.

#### Quarterly fund commentary

During the second quarter of 2018, the Bloomberg Barclays Global High Yield (USD) hedged index returned -1.1%. The 10-Year US Treasury yield climbed 10 basis points and briefly pierced 3.0% before falling due to concerns about a potential global trade war, political turmoil in Europe and volatility in emerging markets. As a result, the global high yield benchmark credit spread widened 60 points, with emerging markets providing the largest drag by widening almost 140 basis points. Emerging markets came under a great deal of pressure during the quarter driven by rising US interest rates and a stronger US dollar combined with idiosyncratic economic issues in a handful of emerging market countries. The strategy slightly underperformed its benchmark in the second quarter. In particular, the strategy's overweight to emerging market corporate bonds was a drag as emerging markets in general had a difficult quarter. Partly offsetting the overweight to emerging market corporate issuers was an underweight to emerging market sovereign bonds, which also underperformed the broader market. For the developed market high yield corporate issuers, an underweight to the pharmaceutical sector was a detractor as was security selection in the oil field services sector, while security selection in the automotive and metals and mining sectors added to returns.



The performance period shown here starts on the last day of the first indicated month and ends on the last day of the last indicated month.

Cumulative per	rformance*				
in %	YTD	1 month	1 year	3 years	5 years
Fund	-4.23	-0.39	-3.71	6.95	14.78
Index	-1.05	-0.89	0.34	21.04	32.20
Calendar year	performance*				
in %	2013	2014	2015	2016	2017
Fund	-0.36	2.67	-2.79	9.67	4.62
Index	6.47	2.58	-0.69	15.60	8.42
Standardised r	olling 12 month	nerforman	ro*		

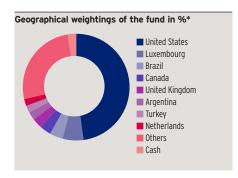
Standardised rolling 12 month performance*					
	31.08.13	31.08.14	31.08.15	31.08.16	31.08.17
in %	31.08.14	31.08.15	31.08.16	31.08.17	31.08.18
Fund	11.94	-4.13	6.22	4.57	-3.71
Index	11.03	-1.64	10.99	8.70	0.34

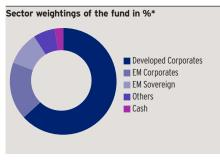
Past performance is not a guide to future returns. The performance shown does not take account of the commissions and costs incurred on the issue and redemption of units.

# Invesco Global High Income Fund

# A (EUR Hgd)-MD Shares

### 31 August 2018





5.91
6.17

NAV and fees	
Current NAV EUR 8.33	
<b>12 month price high</b> EUR 9.09 (19/10/2017)	
<b>12 month price low</b> EUR 8.30 (16/08/2018)	
Minimum investment <sup>1</sup> EUR 1,000	
Entry charge Up to 5.00%	
Annual management fee 1.0%	
Ongoing charges 1.25% (30/11/2017)	

Geographical weightings*			
in %	Fund	Index	
United States	47.8	64.5	
Luxembourg	6.3	2.3	
Brazil	4.0	4.6	
Canada	3.4	2.2	
United Kingdom	3.1	1.5	
Argentina	2.5	3.5	
Turkey	2.2	3.1	
Netherlands	2.1	2.3	
Others	26.0	16.0	
Cash	2.6	0.0	

Maturity distribution*			
in %	Fund	Index	
0-3 years	11.2	14.7	
3-7 years	51.3	53.3	
7-10 years	19.1	20.8	
10-15 years	1.3	2.8	
15+ years	10.5	8.4	
Others	6.6	0.0	

Credit ratings*		
(average rating: BB-) in %	Fund	Index
AAA/AA/A	2.4	0.4
BBB	9.5	9.2
BB	43.6	50.5
В	31.8	33.0
CCC and Below	5.0	5.3
Not Rated	5.1	1.6
Cash	2.6	0.0

Sector weightings*			
in %	Fund	Index	
Developed Corporates	63.2	67.3	
EM Corporates	17.5	15.7	
EM Sovereign	10.1	16.9	
Others	6.6	0.0	
Cash	2.6	0.0	

Duration distribution*			
(average duration: 4.0) in %	Fund	Index	
Under 3 years	30.3	31.9	
3-4 years	23.8	18.8	
4-5 years	25.4	18.5	
5-6 years	9.6	13.3	
6+ years	10.9	17.5	

### Invesco Global High Income Fund

### A (EUR Hgd)-MD Shares

31 August 2018

#### **Risk Warnings**

The value of investments and any income will fluctuate (this may partly be the result of exchange rate fluctuations) and investors may not get back the full amount invested. Debt instruments are exposed to credit risk which is the ability of the borrower to repay the interest and capital on the redemption date. Changes in interest rates will result in fluctuations in the value of the fund. The fund may invest in distressed securities which carry a significant risk of capital loss. As a large portion of the fund is invested in less developed countries, you should be prepared to accept significantly large fluctuations in the value of the fund. Investments in debt instruments which are of lower credit quality may result in large fluctuations in the value of the fund.

#### **Important Information**

<sup>1</sup>The minimum investment amounts are: USD 1,500 / EUR 1,000 / GBP 1,000 / CHF 1,500 / SEK 10,000. Please contact us or refer to the most up to date Prospectus for details of minimum investment amounts in other currencies.

This marketing document is exclusively for use by Professional Clients in Continental Europe, Malta and Cyprus and Qualified Investors in Switzerland. This document is not for consumer use, please do not redistribute. For the purpose of the distribution of this document Continental Europe is defined as Switzerland, Spain, Finland, France, Luxembourg, Netherlands, Norway, Sweden. Data as at 31 August 2018, unless otherwise stated. This document is marketing material and is not intended as a recommendation to invest in any particular asset class, security or strategy. Regulatory requirements that require impartiality of investment/investment strategy recommendations are therefore not applicable nor are any prohibitions to trade before publication. The information provided is for illustrative purposes only, it should not be relied upon as recommendations to buy or sell securities. By accepting this document, you consent to communicate with us in English, unless you inform us otherwise.

Previous Benchmark: 50% Barclays Capital US High Yield 2% Issuer Cap, 50% JP Morgan EMBI Global Diversified Index up to 30 July 2016. Bloomberg Barclays Global High Yield Index up to 31 March 2018. The performance data shown relates to a past period. Past performance is not a guide to future returns. Where individuals or the business have expressed opinions, they are based on current market conditions, they may differ from those of other investment professionals and are subject to change without notice and are not to be construed as investment advice. This marketing document is not an invitation to subscribe for shares in the fund and is by way of information only, it should not be considered financial advice. This does not constitute an offer or solicitation by anyone in any jurisdiction in which such an offer is not authorised or to any person to whom it is unlawful to make such an offer or solicitation. Persons interested in acquiring the fund should inform themselves as to (i) the legal requirements in the countries of their nationality, residence, ordinary residence or domicile; (ii) any foreign exchange controls and (iii) any relevant tax consequences. As with all investments, there are associated risks. This document is by way of information only. Asset management services are provided by Invesco in accordance with appropriate local legislation and regulations. The fund is available only in jurisdictions where its promotion and sale is permitted. Not all share classes of this fund may be available for public sale in all jurisdictions and not all share classes are the same nor do they necessarily suit every investor. Fee structure and minimum investment levels may vary dependent on share class chosen. Please check the most recent version of the fund prospectus in relation to the criteria for the individual share classes and contact your local Invesco office for full details of the fund registration status in your jurisdiction. Any scheme provided by the Cyprus regulatory system, for the protection of retail clients, does not apply to offshore investments. Compensation under any such scheme will not be available. The Invesco Global High Income Fund is subject to the provisions of the European Directive 2009/65/EC. Forecasts are not reliable indicators of future performance. The ongoing charges figure is based on annualised expenses for the period ending (30/11/2017). This figure may vary from year to year. It excludes portfolio transaction costs except in the case of an entry or exit charge paid by the Fund when buying or selling shares/units in another fund. For more information on our funds, please refer to the most up to date relevant fund and share class-specific Key Investor Information Documents, the latest Annual or Interim Reports and the latest Prospectus, and constituent documents. This information is available using the contact details of the issuer and is without charge. Further information on our products is available using the contact details shown. The yields shown are expressed as a % per annum of the current NAV of the fund. They are an estimate for the next 12 months, assuming that the fund's portfolio remains unchanged and there are no defaults or deferrals of coupon payments or capital repayments. Cash income is estimated coupons from bonds. The gross current yield is an indication of the expected cash income over the next 12 months. The estimated gross redemption yield is a longer-term picture indicating expected annual total return. This means that in addition to expected cash income, it includes the amortised annual value of unrealised capital gains or losses of bond holdings currently held by the fund, calculated with reference to their current market price and expected redemption value made upon maturity of the bonds. Neither of the yields is guaranteed. Nor do they reflect the fund charges or the entry charge of the fund. Investors may be subject to tax on distributions. The yield is not guaranteed and may go down as well as up. Subscriptions of shares are only accepted on the basis of the most up to date legal offering documents. The legal offering documents (fund & share class specific Key Investor Information Document, prospectus, annual and semi-annual reports, articles and trustee deed) are available free of charge with your local Invesco representative or on our website www.invescoeurope.com.

© 2018 Morningstar. All rights reserved. The information contained herein: (1) is proprietary to Morningstar and/or its content providers; (2) may not be copied or distributed; and (3) is not warranted to be accurate, complete or timely. Neither Morningstar nor its content providers are responsible for any damages or losses arising from any use of this information.

### Invesco Global High Income Fund

### A (EUR Hgd)-MD Shares

31 August 2018

### **Important Information**

Additional information for Cyprus: Issued in Cyprus by Invesco Asset Management S.A. 18, rue de Londres, F-75009 Paris. Authorised and regulated by the Autorité des marchés financiers in France.

Additional information for Finland: Issued in Finland by Invesco Asset Management S.A., 16-18 rue de Londres, 75009 Paris, France.

Additional information for France: Issued in France by Invesco Asset Management S.A., 16-18 rue de Londres, 75009 Paris, France.

Additional information for Luxembourg: Issued in Luxembourg by Invesco Asset Management SA, 16-18 rue de Londres, 75009 Paris, France.

**Additional information for Malta:** Issued in Malta by Invesco Asset Management S.A. 18, rue de Londres, 75009 Paris. Authorised and regulated by the Autorité des marchés financiers in France. Investments should be based on the full details of the Prospectuses. The Prospectuses, the fund and share class-specific Key Investor Information Documents and further information are available from Invesco Asset Management S.A.

Additional information for Netherlands: Issued in Netherlands by Invesco Asset Management S.A. Dutch Branch, Vinoly Building, Claude Debussylaan 26, 1082 MD Amsterdam, The Netherlands, www.invesco.nl.

Additional information for Norway: Issued in Norway by Invesco Asset Management S.A., 16-18 rue de Londres, 75009 Paris, France.

Additional information for Spain: Issued in Spain by Invesco Asset Management S.A., Sucursal en España, C/ Goya 6 - 3°, 28001 Madrid, Spain.

**Additional information for Sweden:** Issued in Sweden by Invesco Asset Management S.A. Swedish Filial, Stureplan 4c, 4th floor, Stockholm 114 35, Sweden.

Additional information for Switzerland: Issued in Switzerland by Invesco Asset Management (Schweiz) AG, Talacker 34, CH-8001 Zurich, who acts as representative for the funds distributed in Switzerland. Paying agent for the funds distributed in Switzerland: BNP PARIBAS SECURITIES SERVICES, Paris, succursale de Zurich, Selnaustrasse 16, CH-8002 Zurich. The legal offering documents are available free of charge at our website and local language from the issuer of this document. The fund is domiciled in Ireland.