

#### Summary of fund objective

The objective of the Fund is to achieve long-term capital appreciation by investing at least 70% of the total assets of the Fund in equity securities of Asian companies whose business is likely to benefit from, or is related to growth in domestic consumption in Asian economies, excluding Japan. For the full objectives and investment policy please consult the current prospectus.

#### **Key facts**

August 2018







William Yuen Hong Kong Managed fund since March 2008



Shekhar Sambhshivan Hong Kong Managed fund since March 2015

Trade Date + 3 Days

Morningstar Rating™

 $\star\star\star$ 

March 2015
Share class launch 25 March 2008
<b>Original fund launch</b> 25 March 2008
<b>Legal status</b> Luxembourg SICAV with UCITS status
Share class currency EUR
Share class type Accumulation
<b>Fund size</b> USD 435.55 mn
<b>Reference index</b> MSCI AC Asia ex Japan Index-ND
Bloomberg code INVASDE LX
ISIN code LU0334857785
Settlement date

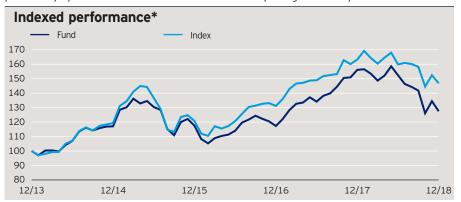
# **Invesco Asia Consumer Demand Fund** E (EUR)-Acc Shares

31 December 2018

This marketing document is exclusively for use by Qualified Investors in Switzerland and Professional Clients in Continental European countries as defined in the important information section. This document is not for consumer use, please do not redistribute.

#### Quarterly fund commentary

Asia ex Japan equities finished the fourth quarter lower. Mounting Sino-US trade tensions over the period negatively affected North Asian markets, particularly those that are most exposed to regional supply chains. On the other hand, India and some ASEAN markets benefited from declining oil prices and a flat dollar, two factors that helped deliver positive returns. In line with ongoing trends, domestic consumption remained resilient in most Asian economies and is likely to remain a positive driver going forward. In China, for example, private consumption as a share of GDP remains much lower than the current global average, suggesting long term potential upside. Rising household income and accumulated wealth will likely continue to propel China retail sales growth in the near- and medium-term. In India, rural consumption is set to enjoy a boost from a less severe monsoon season allowing the agricultural sector to post stronger gains. Meanwhile, the government's measures to support consumer spending ahead of upcoming general elections have proven positive for the consumer sector as a whole. We favour companies that have the potential to profit from changing consumer dynamics in the region, which has led to the fund having meaningful exposure to the consumer staples, discretionary and internet services sectors and are particularly optimistic about China and India's consumption growth story.



The performance period shown here starts on the last day of the first indicated month and ends on the last day of the last indicated month.

Cumulative pe	rformance*				
in %	YTD	1 month	1 year	3 years	5 years
Fund	-18.34	-5.21	-18.34	8.48	27.47
Index	-10.05	-3.64	-10.05	21.59	46.83
Calendar year	performance*				
in %	2014	2015	2016	2017	2018
Fund	17.07	0.36	-0.18	33.09	-18.34
Index	19.35	1.18	8.60	24.48	-10.05
Standardised I	rolling 12 month	performar	nce*		
	31.12.13	31.12.14	31.12.15	31.12.16	31.12.17
in %	31.12.14	31.12.15	31.12.16	31.12.17	31.12.18
Fund	17.07	0.36	-0.18	33.09	-18.34
Index	19.35	1.18	8.60	24.48	-10.05

Past performance is not a guide to future returns. The performance shown does not take account of the commissions and costs incurred on the issue and redemption of units.

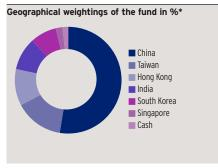
<sup>\*</sup>Source: © 2018 Morningstar. Indexed performance: Performance of an investment of 100 in share class currency. Gross income re-invested to 31 December 2018 unless otherwise stated. The figures do not reflect the entry charge payable by individual investors. All performance data on this factsheet is in the currency of the share class. Reference Index Source: Factset.

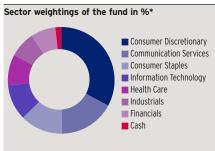
## **Invesco Asia Consumer Demand Fund**

# E (EUR)-Acc Shares

#### 31 December 2018

Holdings and active weights* (total holdings: 54)					gs: 54)
Top 10 holdings	%	Top 10 positive	+	Top 10 negative	-
Alibaba	9.0	Alibaba	4.7	Taiwan Semiconductor	4.3
China Mobile	5.1	China Mobile	3.7	Samsung Electronics	4.0
Autohome	3.4	Autohome	3.3	Tencent	2.5
AIA	3.3	Weibo	3.1	China Construction Bank	1.9
Weibo	3.2	Mediatek	2.5	Industrial and Commercial Bank of	1.2
Tencent	3.0	Minth	2.5	China 'H'	
CK Hutchison	3.0	CK Hutchison	2.4	Ping An Insurance	1.1
Mediatek	2.8	Hengan International	2.3	Reliance	1.1
Minth	2.6	Asustek Computer	2.3	Housing Development Finance	1.1
Hengan International	2.5	Sinopharm Co. H Shares	2.2	Baidu ADR	1.1
		·		Bank of China	0.8





NAV and fees	
Current NAV FUR 12.02	
12 month price high	
EUR 15.30 (05/06/20	)18)
<b>12 month price low</b> EUR 11.71 (30/10/20	018)
Minimum investment EUR 500	1
Entry charge Up to 3.00%	
Annual management 2.25%	fee
Ongoing charges 2.77% (31/08/2017)	

Geographical weightings*			Sector weightings*			
in %	Fund	Index	in %	Fund	Index	
China	52.5	34.9	Consumer Discretionary	32.9	12.1	
Taiwan	14.7	13.1	Communication Services	16.9	12.9	
Hong Kong	11.1	11.0	Consumer Staples	12.9	5.1	
India	9.9	10.8	Information Technology	10.9	16.4	
South Korea	7.9	15.8	Health Care	9.3	3.0	
Singapore	2.0	4.0	Industrials	7.8	7.0	
Indonesia	0.0	2.7	Financials	7.6	24.2	
Macau	0.0	0.8	Energy	0.0	4.7	
Others	0.0	6.9	Others	0.0	14.6	
Cash	1.8	0.0	Cash	1.8	0.0	
Financial charac	teristics*					

Average weighted market capitalisation	EUR 58.91 bn
Median market capitalisation	EUR 3.99 bn
3 year characteristics**	
Alpha	-3.59
Beta	1.00
Correlation	0.92
Information ratio	-0.60
Sharpe ratio	0.25

For detailed information about the 3 year characteristics please see http://assets.invescohub.com/invesco-eu/glossary.pdf.

Tracking error in %

Volatility in %

6.22

13.27

## Invesco Asia Consumer Demand Fund

E (EUR)-Acc Shares

31 December 2018

#### Risk Warnings

The value of investments and any income will fluctuate (this may partly be the result of exchange rate fluctuations) and investors may not get back the full amount invested. As a large portion of the fund is invested in less developed countries, you should be prepared to accept significantly large fluctuations in the value of the fund.

#### **Important Information**

<sup>1</sup>The minimum investment amounts are: EUR 500 / USD 650 / GBP 400 / CHF 650 / SEK 4,500. Please contact us or refer to the most up to date Prospectus for details of minimum investment amounts in other currencies.

This marketing document is exclusively for use by Professional Clients and Financial Advisers in Continental Europe and Qualified Investors in Switzerland. This document is not for consumer use, please do not redistribute. For the purpose of the distribution of this document Continental Europe is defined as Switzerland, Cyprus, Spain, Finland, France, Greece, Italy, Luxembourg, Netherlands, Norway, Portugal, Sweden. Data as at 31 December 2018, unless otherwise stated. This document is marketing material and is not intended as a recommendation to invest in any particular asset class, security or strategy. Regulatory requirements that require impartiality of investment/investment strategy recommendations are therefore not applicable nor are any prohibitions to trade before publication. The information provided is for illustrative purposes only, it should not be relied upon as recommendations to buy or sell securities. By accepting this document, you consent to communicate with us in English, unless you inform us otherwise.

Past performance is not a guide to future returns. Where individuals or the business have expressed opinions, they are based on current market conditions, they may differ from those of other investment professionals and are subject to change without notice and are not to be construed as investment advice. This marketing document is not an invitation to subscribe for shares in the fund and is by way of information only, it should not be considered financial advice. This does not constitute an offer or solicitation by anyone in any jurisdiction in which such an offer is not authorised or to any person to whom it is unlawful to make such an offer or solicitation. Persons interested in acquiring the fund should inform themselves as to (i) the legal requirements in the countries of their nationality, residence, ordinary residence or domicile; (ii) any foreign exchange controls and (iii) any relevant tax consequences. As with all investments, there are associated risks. This document is by way of information only. Asset management services are provided by Invesco in accordance with appropriate local legislation and regulations. The fund is available only in jurisdictions where its promotion and sale is permitted. Not all share classes of this fund may be available for public sale in all jurisdictions and not all share classes are the same nor do they necessarily suit every investor. Fee structure and minimum investment levels may vary dependent on share class chosen. Please check the most recent version of the fund prospectus in relation to the criteria for the individual share classes and contact your local Invesco office for full details of the fund registration status in your jurisdiction. Forecasts are not reliable indicators of future performance. The ongoing charges figure is based on annualised expenses for the period ending 31/08/2017. This figure may vary from year to year. It excludes portfolio transaction costs except in the case of an entry or exit charge paid by the Fund when buying or selling shares/units in another fund. For more information on our funds, please refer to the most up to date relevant fund and share class-specific Key Investor Information Documents, the latest Annual or Interim Reports and the latest Prospectus, and constituent documents. This information is available using the contact details of the issuer and is without charge. Further information on our products is available using the contact details shown. Subscriptions of shares are only accepted on the basis of the most up to date legal offering documents. The legal offering documents (fund & share class specific Key Investor Information Document, prospectus, annual and semi-annual reports, articles and trustee deed) are available free of charge with your local Invesco representative or on our website www.invescoeurope.com.

© 2018 Morningstar. All rights reserved. The information contained herein: (1) is proprietary to Morningstar and/or its content providers; (2) may not be copied or distributed; and (3) is not warranted to be accurate, complete or timely. Neither Morningstar nor its content providers are responsible for any damages or losses arising from any use of this information.

## Invesco Asia Consumer Demand Fund

E (EUR)-Acc Shares

31 December 2018

#### **Important Information**

Additional information for Cyprus: Issued in Cyprus by Invesco Asset Management S.A. 18, rue de Londres, F-75009 Paris. Authorised and regulated by the Autorité des marchés financiers in France.

Additional information for Finland: Issued in Finland by Invesco Asset Management S.A., 16-18 rue de Londres, 75009 Paris, France.

Additional information for France: Issued in France by Invesco Asset Management S.A., 16-18 rue de Londres, 75009 Paris, France.

Additional information for Greece: Issued in Greece by Invesco Asset Management S.A., 16-18 rue de Londres, 75009 Paris, France.

Additional information for Italy: Issued in Italy by Invesco Asset Management S.A, Sede Secondaria, Via Bocchetto 6, 20123 Milan, Italy.

Additional information for Luxembourg: Issued in Luxembourg by Invesco Asset Management SA, 16-18 rue de Londres, 75009 Paris, France.

Additional information for Netherlands: Issued in Netherlands by Invesco Asset Management S.A. Dutch Branch, Vinoly Building, Claude Debussylaan 26, 1082 MD Amsterdam, The Netherlands, www.invesco.nl.

Additional information for Norway: Issued in Norway by Invesco Asset Management S.A., 16-18 rue de Londres, 75009 Paris, France.

Additional information for Portugal: Issued in Portugal by Invesco Asset Management S.A., 16-18 rue de Londres, 75009 Paris, France.

Additional information for Spain: Issued in Spain by Invesco Asset Management S.A., Sucursal en España, C/ Goya 6 - 3°, 28001 Madrid, Spain.

**Additional information for Sweden:** Issued in Sweden by Invesco Asset Management S.A., Swedish Filial, Convendum, Jakobsbergsgatan 16, 111 43 Stockholm, Sweden.

Additional information for Switzerland: Issued in Switzerland by Invesco Asset Management (Schweiz) AG, Talacker 34, CH-8001 Zurich, who acts as representative for the funds distributed in Switzerland. Paying agent for the funds distributed in Switzerland: BNP PARIBAS SECURITIES SERVICES, Paris, succursale de Zurich, Selnaustrasse 16, CH-8002 Zurich. The legal offering documents are available free of charge at our website and local language from the issuer of this document. The fund is domiciled in Luxembourg.