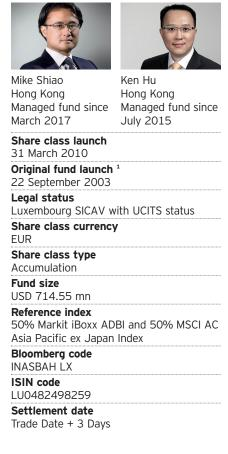


Summary of fund objective

The primary objective of the Fund is to generate income from investment in Asia-Pacific equities and debt securities (excluding Japan). The Fund will also aim to provide long-term capital appreciation. For the full objectives and investment policy please consult the current prospectus.

Key facts



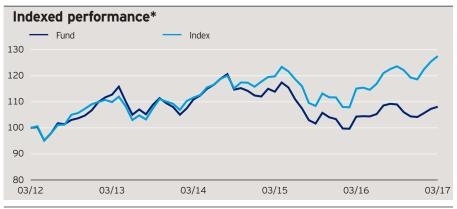
Invesco Asia Balanced Fund A (EUR Hgd)-Acc Shares

31 March 2017

This marketing document is exclusively for use by Qualified Investors in Switzerland and Professional Clients in Continental European countries where this specific fund's share class is registered for sale. This document is not for consumer use, please do not redistribute. This document may also be used by financial intermediaries in the United States as defined on page 3 of this document.

Quarterly fund commentary

Asia Pacific ex Japan equity markets rallied in Q1, while bonds rose to a lesser extent. Asian equity markets benefited from the strengthening of macroeconomic data in a number of countries. Greater China equity markets led markets higher as economic indicators showed conditions had improved, while earnings were also favourable. In Australia, returns were driven by better-than-expected earnings. In terms of sector performance, IT was the biggest gainer, followed by real estate and consumer discretionary. All other sectors achieved positive returns, although less economically sensitive sectors, such as telecoms and consumer staples lagged. We maintained our tilt towards high dividend-paying Asian equities given current valuation levels remain attractive, relative to history. In equities, we continue to have most exposure to China. In fixed income, the majority of bonds held were US dollardenominated, with Chinese bonds remaining an area of high conviction.



Cumulative performance*

in %	YTD	1 month	1 year	3 years	5 years
Fund	3.78	0.75	3.62	-2.54	8.12
Index	7.52	1.68	10.82	14.27	27.57

Calendar year performance*

in %	2012	2013	2014	2015	2016
Fund	16.19	1.20	4.09	-8.08	0.78
Index	17.77	0.15	6.00	-3.55	6.22

Standardised rolling 12 month performance**

	31.03.12	31.03.13	31.03.14	31.03.15	31.03.16
in %	31.03.13	31.03.14	31.03.15	31.03.16	31.03.17
Fund	12.78	-1.64	2.68	-8.40	3.62

The standardised past performance information is updated on a quarterly basis. Should you require upto-date past performance information this is available on our website www.invescoeurope.com or by contacting us.

Past performance is not a guide to future returns. The performance shown does not take account of the commissions and costs incurred on the issue and redemption of units.

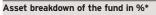
*Source: © 2017 Morningstar. Indexed performance: Performance of an investment of 100 in share class currency. Gross income re-invested to 31 March 2017 unless otherwise stated. The figures do not reflect the entry charge payable by individual investors. ** Gross income re-invested to 31 March 2017. All performance data on this factsheet is in the currency of the share class, apart from the index performance which is shown in USD. Reference Index Source: Factset. The index performance shown is for the 50% HSBC ADB Index & 50% MSCI AC Asia Pacific ex Japan Index up to 31 December 2012 and for the 50% Markit ADBI & 50% MSCI AC Asia Pacific ex Japan Index thereafter.

Invesco Asia Balanced Fund

A (EUR Hgd)-Acc Shares

31 March 2017

Top 10 holdings*	(total holdings: 171)
Holding	%
China Mobile	4.1
Far Eastone	2.6
United States Treasury Note/Bond 0.625 Jun 30 17	2.5
SK Telecom	2.4
Sun Art Retail	2.3
Easy Tactic 5.750 Jan 13 22	2.0
ComfortDelGro	1.9
Wealth Driven Fosuni 5.500 Aug 17 23	1.8
HSBC	1.7
CHINA REINSURANCE FINANCE CORP LTD CNREFI 3 3/8 03/09/22	1.7



Equity Bond Cash

NAV and fees

Current NAV EUR 13.45
12 month price high
EUR 13.68 (05/09/2016)
12 month price low EUR 12.77 (16/11/2016)
Minimum investment ² EUR 1,000
Entry charge Up to 5.00%
Annual management fee 1.25%
Ongoing charges 1.64% (31/08/2016)

Asset breakdown*

	in %
Equity	49.8
Bond	45.7
Cash	4.5

Sector weightings*

	in %
Financials	21.2
Telecommunication Services	16.0
Real Estate	15.4
Industrials	11.4
Consumer Discretionary	8.0
Consumer Staples	5.9
Utilities	5.3
Information Technology	4.6
Others	7.6
Cash	4.5

Credit ratings*

(average rating: BBB)

	in %
AAA	2.5
A	9.1
BBB	9.8
BB	9.5
В	6.8
Not Rated	7.9
Equity	49.8
Cash	4.5

Geographical weightings*

	in %
China	40.7
Hong Kong	16.8
Taiwan	6.8
Australia	5.7
Singapore	5.6
South Korea	4.5
Thailand	3.0
United States	2.5
Others	9.8
Cash	4.5

Financial characteristics*

Average weighted market capitalisation	EUR 36.98 bn
Median market capitalisation	EUR 4.43 bn

Invesco Asia Balanced Fund A (EUR Hgd)-Acc Shares

31 March 2017

Risk Warnings

The value of investments and any income will fluctuate (this may partly be the result of exchange rate fluctuations) and investors may not get back the full amount invested. Debt instruments are exposed to credit risk which is the ability of the borrower to repay the interest and capital on the redemption date. As a large portion of the fund is invested in less developed countries, you should be prepared to accept significantly large fluctuations of the value of the fund. The risks described herein are the fund specific material risks. For more information please consult the current fund and share class specific Key Investor Information Document (KIID) and for a complete set of risks the current prospectus.

Important Information

¹The Original Fund Launch date shown herein is different from the fund launch date shown in the KIID, as it indicates the launch date of a previous fund that was merged into the fund shown and therefore the track record starts with this previous fund. Further information can be found on our website: www.invescoeurope.com.

²The minimum investment amounts are: USD 1,500 / EUR 1,000 / GBP 1,000 / CHF 1,500 / SEK 10,000. Please contact us or refer to the most up to date Prospectus for details of minimum investment amounts in other currencies.

This share class may not be registered in all countries and dissemination is subject to prior verification of registration status.

This marketing document is exclusively for use by Professional Clients and Financial Advisers in Continental Europe and Qualified Investors in Switzerland. This document is not for consumer use, please do not redistribute. Data as at 31 March 2017, unless otherwise stated. This marketing document is not subject to regulatory requirements that ensure impartiality of investment recommendations and investment strategy recommendations. Therefore, the prohibition of trading before the release of investment recommendations and investment strategy recommendations does not apply.

Previous Benchmarks: 50% MSCI AC Pacific ex Japan Index and 50% HSBC Asian Dollar Bond Index up to 29 June 2014. 50% HSBC ADB Index & 50% MSCI AC Asia Pacific ex Japan Index up to 29 April 2016. Past performance is not a guide to future returns. Where Invesco has expressed views and opinions, these may change and are not to be construed as investment advice. If investors are unsure if this product is suitable for them, they should seek advice from a financial adviser. The distribution and the offering of the fund or its share classes in certain jurisdictions may be restricted by law. Persons into whose possession this document may come are required to inform themselves about and to comply with any relevant restrictions. This does not constitute an offer or solicitation by anyone in any jurisdiction in which such an offer is not authorised or to any person to whom it is unlawful to make such an offer or solicitation. Persons interested in acquiring the fund should inform themselves as to (i) the legal requirements in the countries of their nationality, residence, ordinary residence or domicile; (ii) any foreign exchange controls and (iii) any relevant tax consequences. As with all investments, there are associated risks. This document is by way of information only. Asset management services are provided by Invesco in accordance with appropriate local legislation and regulations where applicable. The fund is available only in jurisdictions where its promotion and sale is permitted. Forecasts are not reliable indicators of future performance. The forecasts and market outlook presented in this material reflect subjective judgments and assumptions of the investment manager or its delegate and unexpected events may occur. There can be no assurance that developments will transpire as forecasted in this presentation. Where securities are mentioned in this document they do not necessarily represent a specific portfolio holding and do not constitute a recommendation to purchase, hold or sell. The ongoing charges figure is based on annualised expenses for the period ending 31/08/2016. This figure may vary from year to year. It excludes portfolio transaction costs except in the case of an entry or exit charge paid by the Fund when buying or selling shares/units in another fund. Subscriptions of shares are only accepted on the basis of the most up to date legal offering documents. The legal offering documents (fund & share class specific Key Investor Information Document, prospectus, annual and semi-annual reports, articles and trustee deed) are available free of charge with your local Invesco representative or on our website www.invescoeurope.com.

© 2017 Morningstar. All rights reserved. The information contained herein: (1) is proprietary to Morningstar and/or its content providers; (2) may not be copied or distributed; and (3) is not warranted to be accurate, complete or timely. Neither Morningstar nor its content providers are responsible for any damages or losses arising from any use of this information.

Additional information for Germany, Austria and Switzerland: This document is issued in Germany by Invesco Asset Management Deutschland GmbH. This document is issued in Austria by Invesco Asset Management Österreich - Zweigniederlassung der Invesco Asset Management Deutschland GmbH and in Switzerland by Invesco Asset Management (Schweiz) AG. The legal offering documents are available free of charge from the issuer of this document: Invesco Asset Management Deutschland GmbH, An der Welle 5, D - 60322 Frankfurt am Main; Invesco Asset Management Österreich - Zweigniederlassung der Invesco Asset Management Deutschland GmbH, An der Welle 5, D - 60322 Frankfurt am Main; Invesco Asset Management Österreich - Zweigniederlassung der Invesco Asset Management Deutschland GmbH, Rotenturmstrasse 16 - 18, 1010 Vienna as well as at Erste Bank der oesterreichischen Sparkassen AG, Graben 21, A-1010 Vienna acting as paying agent for funds registered for sale in Austria and Invesco Asset Management (Schweiz) AG, Talacker 34, CH-8001 Zürich, who acts as representative for the funds distributed in Switzerland. Paying agent for the funds distributed in Switzerland: BNP PARIBAS SECURITIES SERVICES, Paris, succursale de Zurich, Selnaustrasse 16; CH - 8002 Zürich. The fund is domiciled in Luxembourg.

Additional information for Financial Intermediaries in the United States: This material is intended for distributors, platforms, financial advisors and investment managers located in the United States in relation to their activities with offshore clients only. It must not be redistributed to end investors. This document is neither intended for US Persons, nor US residents. This fund must not be marketed on the US soil. This fund is registered for distribution in a limited number of countries, and should an activity create additional obligations (such as a local registration for sale or tax notification) for Invesco, you shall seek the prior formal approval of Invesco before undertaking such activity. Any marketing material you create on the fund for end investors shall also be expressly approved by Invesco. Issued in the US by Invesco Distributors, Inc., 11 Greenway Plaza, Suite 1000, Houston, Texas 77046. Invesco Distributors is the appointed US sub-distributor of the Invesco Funds, SICAV.